

# **Product datasheet for RG211960**

### 9620 Medical Center Drive, Ste 200 Rockville, MD 20850, US Phone: +1-888-267-4436

OriGene Technologies, Inc.

Phone: +1-888-267-4436 https://www.origene.com techsupport@origene.com EU: info-de@origene.com CN: techsupport@origene.cn

# FMRFamide (NPFF) (NM\_003717) Human Tagged ORF Clone

#### **Product data:**

**Product Type:** Expression Plasmids

**Product Name:** FMRFamide (NPFF) (NM\_003717) Human Tagged ORF Clone

Tag: TurboGFP

Symbol: FMRFamide

Synonyms: FMRFAL

Mammalian Cell Neomycin

Selection:

**Vector:** pCMV6-AC-GFP (PS100010)

E. coli Selection: Ampicillin (100 ug/mL)

ORF Nucleotide >RG211960 representing NM\_003717

Sequence: Red=Cloning site Blue=ORF Green=Tags(s)

TTTTGTAATACGACTCACTATAGGGCGGCCGGGAATTCGTCGACTGGATCCGGTACCGAGGAGATCTGCC

GCCGCGATCGCC

GAGAGGGCTGAATTCCCAGTTCTGGAGCCTGGCTGCCCCTCAACGCTTTGGGAAGAAG

ACGCGTACGCGGCCGCTCGAG - GFP Tag - GTTTAA

**Protein Sequence:** >RG211960 representing NM\_003717

Red=Cloning site Green=Tags(s)

MDSRQAAALLVLLLLIDGGCAEGPGGQQEDQLSAEEDSEPLPPQDAQTSGSLLHYLLQAMERPGRSQAFL

FQPQRFGRNTQGSWRNEWLSPRAGEGLNSQFWSLAAPQRFGKK

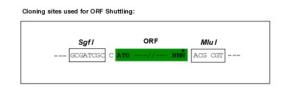
TRTRPLE - GFP Tag - V

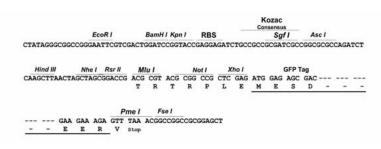
**Restriction Sites:** Sgfl-Mlul





#### Cloning Scheme:





**ACCN:** NM\_003717

ORF Size: 339 bp

**OTI Disclaimer:** The molecular sequence of this clone aligns with the gene accession number as a point of

reference only. However, individual transcript sequences of the same gene can differ through naturally occurring variations (e.g. polymorphisms), each with its own valid existence. This clone is substantially in agreement with the reference, but a complete review of all prevailing

variants is recommended prior to use. More info

**OTI Annotation:** This clone was engineered to express the complete ORF with an expression tag. Expression

varies depending on the nature of the gene.

Components: The ORF clone is ion-exchange column purified and shipped in a 2D barcoded Matrix tube

containing 10ug of transfection-ready, dried plasmid DNA (reconstitute with 100 ul of water).

**Reconstitution Method:** 1. Centrifuge at 5,000xg for 5min.

2. Carefully open the tube and add 100ul of sterile water to dissolve the DNA.

3. Close the tube and incubate for 10 minutes at room temperature.

4. Briefly vortex the tube and then do a quick spin (less than 5000xg) to concentrate the liquid

at the bottom.

5. Store the suspended plasmid at -20°C. The DNA is stable for at least one year from date of

shipping when stored at -20°C.

RefSeq: <u>NM 003717.4</u>

RefSeq Size:592 bpRefSeq ORF:342 bp



 Locus ID:
 8620

 UniProt ID:
 015130

 Cytogenetics:
 12q13.13

**Protein Families:** Druggable Genome, Secreted Protein

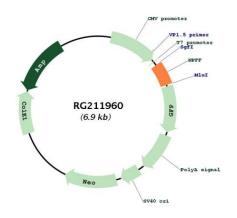
Gene Summary: This gene encodes a member of the FMRFamide related peptide (FARP) family of

neuropeptides. The encoded preproprotein is proteolytically processed to generate multiple amidated peptides. These peptides may play a role in the regulation of heart rate and blood

pressure and the modulation of morphine-induced antinociception. Patients with hypertension exhibit decreased expression of the encoded protein. Alternative splicing results in multiple transcript variants, at least one of which encodes an isoform that is

proteolytically processed. [provided by RefSeq, Feb 2016]

# **Product images:**



Circular map for RG211960