

Product datasheet for RG210980

KRTAP22-1 (NM 181620) Human Tagged ORF Clone

Product data:

Product Type: Expression Plasmids

Product Name: KRTAP22-1 (NM_181620) Human Tagged ORF Clone

pCMV6-AC-GFP (PS100010)

Tag: TurboGFP Symbol: KRTAP22-1 KAP22.1 Synonyms: **Mammalian Cell**

Selection:

Vector:

E. coli Selection: Ampicillin (100 ug/mL)

>RG210980 representing NM_181620 **ORF Nucleotide**

Neomycin

Red=Cloning site Blue=ORF Green=Tags(s) Sequence:

TTTTGTAATACGACTCACTATAGGGCGGCCGGGAATTCGTCGACTGGATCCGGTACCGAGGAGATCTGCC

GCCGCGATCGCC

ATGAGCTTTGATAACAACTACCATGGTGGCCAGGGCTATGCCAAAGGAGGCCTGGGCTGCAGCTATGGCT GTGGTCATAGCGGCTATGGCTATGCCTGCTACTGCCCATGGTGTTATGAAAGATCTTGGTTTTCTGGCTG

CTTC

ACGCGTACGCGGCCGCTCGAG - GFP Tag - GTTTAA

>RG210980 representing NM_181620 **Protein Sequence:**

Red=Cloning site Green=Tags(s)

MSFDNNYHGGQGYAKGGLGCSYGCGHSGYGYACYCPWCYERSWFSGCF

TRTRPLE - GFP Tag - V

Restriction Sites: Sgfl-Mlul



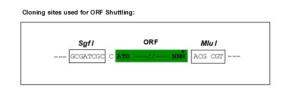
OriGene Technologies, Inc. 9620 Medical Center Drive, Ste 200

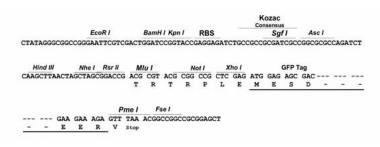
CN: techsupport@origene.cn

Rockville, MD 20850, US Phone: +1-888-267-4436 https://www.origene.com techsupport@origene.com EU: info-de@origene.com



Cloning Scheme:





ACCN: NM_181620

ORF Size: 144 bp

OTI Disclaimer: The molecular sequence of this clone aligns with the gene accession number as a point of

reference only. However, individual transcript sequences of the same gene can differ through naturally occurring variations (e.g. polymorphisms), each with its own valid existence. This clone is substantially in agreement with the reference, but a complete review of all prevailing

variants is recommended prior to use. More info

OTI Annotation: This clone was engineered to express the complete ORF with an expression tag. Expression

varies depending on the nature of the gene.

Components: The ORF clone is ion-exchange column purified and shipped in a 2D barcoded Matrix tube

containing 10ug of transfection-ready, dried plasmid DNA (reconstitute with 100 ul of water).

Reconstitution Method: 1. Centrifuge at 5,000xg for 5min.

2. Carefully open the tube and add 100ul of sterile water to dissolve the DNA.

3. Close the tube and incubate for 10 minutes at room temperature.

4. Briefly vortex the tube and then do a quick spin (less than 5000xg) to concentrate the liquid

at the bottom.

5. Store the suspended plasmid at -20°C. The DNA is stable for at least one year from date of

shipping when stored at -20°C.

Note: Plasmids are not sterile. For experiments where strict sterility is required, filtration with

0.22um filter is required.

RefSeq: <u>NM 181620.1</u>, <u>NP 853651.1</u>

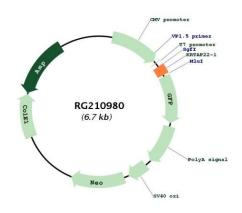
RefSeq Size: 147 bp
RefSeq ORF: 147 bp
Locus ID: 337979
UniProt ID: Q3MIV0
Cytogenetics: 21q22.11

Gene Summary: In the hair cortex, hair keratin intermediate filaments are embedded in an interfilamentous

matrix, consisting of hair keratin-associated proteins (KRTAP), which are essential for the formation of a rigid and resistant hair shaft through their extensive disulfide bond cross-linking with abundant cysteine residues of hair keratins. The matrix proteins include the high-

sulfur and high-glycine-tyrosine keratins.[UniProtKB/Swiss-Prot Function]

Product images:



Circular map for RG210980