

Product datasheet for RG210827

H2BC13 (NM 003519) Human Tagged ORF Clone

Product data:

Product Type: Expression Plasmids

Product Name: H2BC13 (NM_003519) Human Tagged ORF Clone

Tag: TurboGFP Symbol: H2BC13

Synonyms: dJ97D16.4; H2B/c; H2BFC; HIST1H2BL

Mammalian Cell Neomycin

Selection:

Vector: pCMV6-AC-GFP (PS100010)

E. coli Selection: Ampicillin (100 ug/mL)

ORF Nucleotide >RG210827 representing NM_003519

Sequence: Red=Cloning site Blue=ORF Green=Tags(s)

TTTTGTAATACGACTCACTATAGGGCCGGCCGGGAATTCGTCGACTGGATCCGGTACCGAGGAGATCTGCC

GCCGCGATCGCC

ATGCCCGAGCTGGCCAAGTCTGCTCCCGCCCCGAAGAAGGGCTCCAAGAAGGCGGTGACCAAGGCCCAGA AGAAGGATGGCAAGAAGCGCCAAGCGCAGCCCCGAAGAAGGAGCTACTCCGTGTACCGTGTACAAGGTGCTGAA GCAGGTCCACCCCGACACCGGCATCTCTTCTAAGGCCATGGGAATCATGAACTCCTTCGTCAACGACATC TTCGAGCGCATCGCAAGCGAGGCTTCCCGCCTGGCGCACTACAACAAGCGCTCGACCATCACCTCCAGGG AGATCCAGACCGCCGTGCGCCTGCTTCCCGGGGGAGCTGGCCAAGCACGCGGTGTCGGAGGGCACCAA

GGCCGTCACCAAGTACACCAGCTCCAAG

ACGCGTACGCGGCCGCTCGAG - GFP Tag - GTTTAA

Protein Sequence: >RG210827 representing NM_003519

Red=Cloning site Green=Tags(s)

MPELAKSAPAPKKGSKKAVTKAQKKDGKKRKRSRKESYSVYVYKVLKQVHPDTGISSKAMGIMNSFVNDI

FERIASEASRLAHYNKRSTITSREIQTAVRLLLPGELAKHAVSEGTKAVTKYTSSK

TRTRPLE - GFP Tag - V

Restriction Sites: Sgfl-Mlul



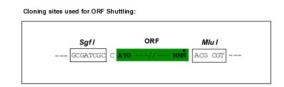
OriGene Technologies, Inc. 9620 Medical Center Drive, Ste 200

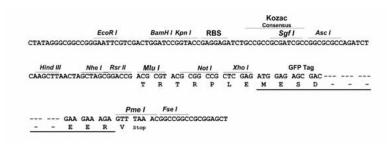
CN: techsupport@origene.cn

Rockville, MD 20850, US Phone: +1-888-267-4436 https://www.origene.com techsupport@origene.com EU: info-de@origene.com



Cloning Scheme:





ACCN: NM_003519

ORF Size: 378 bp

OTI Disclaimer: The molecular sequence of this clone aligns with the gene accession number as a point of

reference only. However, individual transcript sequences of the same gene can differ through naturally occurring variations (e.g. polymorphisms), each with its own valid existence. This clone is substantially in agreement with the reference, but a complete review of all prevailing

variants is recommended prior to use. More info

OTI Annotation: This clone was engineered to express the complete ORF with an expression tag. Expression

varies depending on the nature of the gene.

Components: The ORF clone is ion-exchange column purified and shipped in a 2D barcoded Matrix tube

containing 10ug of transfection-ready, dried plasmid DNA (reconstitute with 100 ul of water).

Reconstitution Method: 1. Centrifuge at 5,000xg for 5min.

2. Carefully open the tube and add 100ul of sterile water to dissolve the DNA.

3. Close the tube and incubate for 10 minutes at room temperature.

4. Briefly vortex the tube and then do a quick spin (less than 5000xg) to concentrate the liquid

at the bottom.

5. Store the suspended plasmid at -20°C. The DNA is stable for at least one year from date of

shipping when stored at -20°C.

RefSeq: <u>NM 003519.4</u>

RefSeq Size: 453 bp RefSeq ORF: 381 bp



Locus ID: 8340

UniProt ID: Q99880

Cytogenetics: 6p22.1

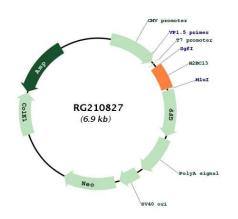
Protein Pathways: Systemic lupus erythematosus

Gene Summary: Histones are basic nuclear proteins that are responsible for the nucleosome structure of the

chromosomal fiber in eukaryotes. Two molecules of each of the four core histones (H2A, H2B, H3, and H4) form an octamer, around which approximately 146 bp of DNA is wrapped in repeating units, called nucleosomes. The linker histone, H1, interacts with linker DNA between nucleosomes and functions in the compaction of chromatin into higher order structures. This gene is intronless and encodes a replication-dependent histone that is a member of the histone H2B family. Transcripts from this gene lack polyA tails but instead contain a palindromic termination element. This gene is found in the small histone gene

cluster on chromosome 6p22-p21.3. [provided by RefSeq, Aug 2015]

Product images:



Circular map for RG210827