

Product datasheet for RG210653

RPL8 (NM_000973) Human Tagged ORF Clone

Product data:

Product Type: Expression Plasmids

Product Name: RPL8 (NM_000973) Human Tagged ORF Clone

Tag: TurboGFP

Symbol: RPL8

Synonyms: L8

Mammalian Cell Neomycin

Selection:

Vector: pCMV6-AC-GFP (PS100010)

E. coli Selection: Ampicillin (100 ug/mL)

ORF Nucleotide >RG210653 representing NM_000973

Sequence: Red=Cloning site Blue=ORF Green=Tags(s)

 ${\tt TTTTGTAATACGACTCACTATAGGGCGGCCGGGAATTCGTCGACTGGATCCGGTACCGAGGAGATCTGCC}$

GCCGCGATCGCC

ATGGGCCGTGTGATCCGTGGACAGAGGAAGGCGCCGGGTCTGTGTTCCGCGCGCACGTGAAGCACCGTA
AAGGCGCTGCGCGCCTGCGCGCCGTGGATTTCGCTGAGCGGCACGGCTACATCAAGGGCATCGTCAAGGA
CATCATCCACGACCCGGGCCGCGCGCCCCCTCGCCAAGGTGGTCTTCCGGGATCCGTATCGGTTTAAG
AAGCGGACGGAGCTGTTCATTGCCGCCGAGGGCATTCACACGGGCCAGTTTGTGTATTGCGGCAAGAAGG
CCCAGCTCAACATTGGCAATGTGCTCCCTGTGGGCACCATGCCTGAGGGTACAATCGTGTGCTGCCTGGA
GGAGAAGCCTGGAGACCGTGGCAAGCTGGCCCGGGCATCAGGGAACTATGCCACCGTTATCTCCCACAAC
CCTGAGACCAAGAAGACCCGTGTGAAGCTGCCCTCCGGCTCCAAGAAGGTTATCTCCTCAGCCAACAGAG
CTGTGGTTGGTGGTGGCTGGAGGTGGCCGAATTGACAAACCCATCTTGAAGGCTGGCCGGGCGTACCA
CAAATATAAGGCAAAGAGAACTGCTGCCACGAGTACGGGGTTGGCCATGAATCCTTGTGGAGCATCCT
TTTGGAGGTGGCAACCACCAGCACATCGGCAAGCCCTCCACCATCCGCAGAGATGCCCCTGCTGGCCGCA
AAGTGGGTCTCATTGCTGCCCGCCGGCCACTGGACCTCCCGCGGGAACCAAGACTGTGCAGGAGAAAGAGAA

C

ACGCGTACGCGGCCGCTCGAG - GFP Tag - GTTTAA



OriGene Technologies, Inc. 9620 Medical Center Drive, Ste 200

CN: techsupport@origene.cn

Rockville, MD 20850, US Phone: +1-888-267-4436 https://www.origene.com techsupport@origene.com EU: info-de@origene.com **Protein Sequence:** >RG210653 representing NM_000973

Red=Cloning site Green=Tags(s)


MGRVIRGQRKGAGSVFRAHVKHRKGAARLRAVDFAERHGYIKGIVKDIIHDPGRGAPLAKVVFRDPYRFK KRTELFIAAEGIHTGQFVYCGKKAQLNIGNVLPVGTMPEGTIVCCLEEKPGDRGKLARASGNYATVISHN PETKKTRVKLPSGSKKVISSANRAVVGVVAGGGRIDKPILKAGRAYHKYKAKRNCWPRVRGVAMNPVEHP FGGGNHQHIGKPSTIRRDAPAGRKVGLIAARRTGRLRGTKTVQEKEN

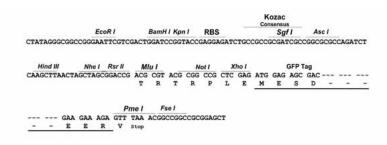
TRTRPLE - GFP Tag - V

Restriction Sites:

Sgfl-Mlul

Cloning Scheme:





ACCN: NM_000973

ORF Size: 771 bp

OTI Disclaimer: The molecular sequence of this clone aligns with the gene accession number as a point of

reference only. However, individual transcript sequences of the same gene can differ through naturally occurring variations (e.g. polymorphisms), each with its own valid existence. This clone is substantially in agreement with the reference, but a complete review of all prevailing

variants is recommended prior to use. More info

OTI Annotation: This clone was engineered to express the complete ORF with an expression tag. Expression

varies depending on the nature of the gene.

Components: The ORF clone is ion-exchange column purified and shipped in a 2D barcoded Matrix tube

containing 10ug of transfection-ready, dried plasmid DNA (reconstitute with 100 ul of water).



Reconstitution Method:

- 1. Centrifuge at 5,000xg for 5min.
- 2. Carefully open the tube and add 100ul of sterile water to dissolve the DNA.
- 3. Close the tube and incubate for 10 minutes at room temperature.
- 4. Briefly vortex the tube and then do a quick spin (less than 5000xg) to concentrate the liquid at the bottom.
- 5. Store the suspended plasmid at -20°C. The DNA is stable for at least one year from date of shipping when stored at -20°C.

RefSeq: <u>NM 000973.5</u>

 RefSeq Size:
 903 bp

 RefSeq ORF:
 774 bp

 Locus ID:
 6132

 UniProt ID:
 P62917

 Cytogenetics:
 8q24.3

Domains: Ribosomal_L2
Protein Pathways: Ribosome

Gene Summary: Ribosomes, the organelles that catalyze protein synthesis, consist of a small 40S subunit and

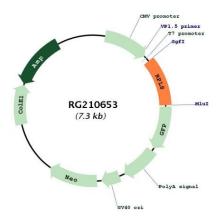
a large 60S subunit. Together these subunits are composed of 4 RNA species and

approximately 80 structurally distinct proteins. This gene encodes a ribosomal protein that is a component of the 60S subunit. The protein belongs to the L2P family of ribosomal proteins. It is located in the cytoplasm. In rat, the protein associates with the 5.8S rRNA, very likely participates in the binding of aminoacyl-tRNA, and is a constituent of the elongation factor 2-binding site at the ribosomal subunit interface. Alternatively spliced transcript variants encoding the same protein exist. As is typical for genes encoding ribosomal proteins, there are multiple processed pseudogenes of this gene dispersed through the genome. [provided

by RefSeq, Jul 2008]



Product images:



Circular map for RG210653