

Product datasheet for RG210402

CCN4 (NM_003882) Human Tagged ORF Clone

Product data:

Product Type: Expression Plasmids

Product Name: CCN4 (NM_003882) Human Tagged ORF Clone

Tag: TurboGFP

Symbol: CCN4

Synonyms: WISP1; WISP1-OT1; WISP1-UT1; WISP1c; WISP1i; WISP1tc

Mammalian Cell

Selection:

Neomycin

Vector: pCMV6-AC-GFP (PS100010)

E. coli Selection: Ampicillin (100 ug/mL)

ORF Nucleotide >RG210402 representing NM_003882

Sequence: Red=Cloning site Blue=ORF Green=Tags(s)

TTTTGTAATACGACTCACTATAGGGCGGCCGGGAATTCGTCGACTGGATCCGGTACCGAGGAGATCTGCC

GCCGCGATCGCC

ATGAGGTGGTTCCTGCCCTGGACGCTGGCAGCAGTGACAGCAGCAGCCGCCAGCACCGTCCTGGCCACGG CCCTCTCCAGCCCCTACGACCATGGACTTTACCCCAGCTCCACTGGAGGACACCTCCTCACGCCCCCA ATTCTGCAAGTGGCCATGTGAGTGCCCGCCATCCCCACCCGCTGCCCGCTGGGGGTCAGCCTCATCACA GATGGCTGTGAGTGCTGTAAGATGTGCGCTCAGCAGCTTGGGGACAACTGCACGGAGGCTGCCATCTGTG ACCCCCACCGGGGCCTCTACTGTGACTACAGCGGGGACCGCCCGAGGTACGCAATAGGAGTGTGTGCACA GGTGGTCGGTGTGGGCTCCTGGATGGGGTGCGCTACAACAACGGCCAGTCCTTCCAGCCTAACTGC AAGTACAACTGCACGTGCATCGACGGCGCGGTGGGCTGCACACCACTGTGCCTCCGAGTGCGCCCCCGC GTCTCTGGTGCCCCCACCCGCGCGCGTGAGCATACCTGGCCACTGCTGTGAGCAGTGGGTATGTGAGGA CGACGCCAAGAGGCCACGCAAGACCGCACCCCGTGACACAGGAGCCTTCGATGCTGTGGGTGAGGTGGAG GCATGGCACAGGAACTGCATAGCCTACACAAGCCCCTGGAGCCCTTGCTCCACCAGCTGCGGCCTGGGGG TCTCCACTCGGATCTCCAATGTTAACGCCCAGTGCTGGCCTGAGCAAGAGAGCCGCCTCTGCAACTTGCG GCATCCATGAACTTCACACTTGCGGGCTGCATCAGCACACGCTCCTATCAACCCAAGTACTGTGGAGTTT GCATGGACAATAGGTGCTGCATCCCCTACAAGTCTAAGACTATCGACGTGTCCTTCCAGTGTCCTGATGG GCTTGGCTTCTCCCGCCAGGTCCTATGGATTAATGCCTGCTTCTGTAACCTGAGCTGTAGGAATCCCAAT GACATCTTTGCTGACTTGGAATCCTACCCTGACTTCTCAGAAATTGCCAAC

ACGCGTACGCGGCCGCTCGAG - GFP Tag - GTTTAA



OriGene Technologies, Inc. 9620 Medical Center Drive, Ste 200

CN: techsupport@origene.cn

Rockville, MD 20850, US Phone: +1-888-267-4436 https://www.origene.com techsupport@origene.com EU: info-de@origene.com



Protein Sequence: >RG210402 representing NM_003882

Red=Cloning site Green=Tags(s)

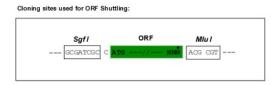
MRWFLPWTLAAVTAAAASTVLATALSPAPTTMDFTPAPLEDTSSRPQFCKWPCECPPSPPRCPLGVSLIT DGCECCKMCAQQLGDNCTEAAICDPHRGLYCDYSGDRPRYAIGVCAQVVGVGCVLDGVRYNNGQSFQPNC KYNCTCIDGAVGCTPLCLRVRPPRLWCPHPRRVSIPGHCCEQWVCEDDAKRPRKTAPRDTGAFDAVGEVE AWHRNCIAYTSPWSPCSTSCGLGVSTRISNVNAQCWPEQESRLCNLRPCDVDIHTLIKAGKKCLAVYQPE ASMNFTLAGCISTRSYQPKYCGVCMDNRCCIPYKSKTIDVSFQCPDGLGFSRQVLWINACFCNLSCRNPN DIFADLESYPDFSEIAN

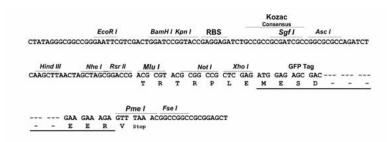
TRTRPLE - GFP Tag - V

Restriction Sites:

Sgfl-Mlul

Cloning Scheme:





ACCN: NM_003882

ORF Size: 1101 bp

OTI Disclaimer: Due to the inherent nature of this plasmid, standard methods to replicate additional amounts

of DNA in E. coli are highly likely to result in mutations and/or rearrangements. Therefore, OriGene does not guarantee the capability to replicate this plasmid DNA. Additional amounts of DNA can be purchased from OriGene with batch-specific, full-sequence verification at a reduced cost. Please contact our customer care team at customer.com or by

calling 301.340.3188 option 3 for pricing and delivery.

The molecular sequence of this clone aligns with the gene accession number as a point of reference only. However, individual transcript sequences of the same gene can differ through naturally occurring variations (e.g. polymorphisms), each with its own valid existence. This clone is substantially in agreement with the reference, but a complete review of all prevailing

variants is recommended prior to use. More info

OTI Annotation: This clone was engineered to express the complete ORF with an expression tag. Expression

varies depending on the nature of the gene.

ORIGENE

The ORF clone is ion-exchange column purified and shipped in a 2D barcoded Matrix tube Components:

containing 10ug of transfection-ready, dried plasmid DNA (reconstitute with 100 ul of water).

Reconstitution Method: 1. Centrifuge at 5,000xg for 5min.

2. Carefully open the tube and add 100ul of sterile water to dissolve the DNA.

3. Close the tube and incubate for 10 minutes at room temperature.

4. Briefly vortex the tube and then do a quick spin (less than 5000xg) to concentrate the liquid

at the bottom.

5. Store the suspended plasmid at -20°C. The DNA is stable for at least one year from date of

shipping when stored at -20°C.

RefSeq: NM 003882.4

RefSeq Size: 2819 bp RefSeq ORF: 1104 bp Locus ID: 8840 **UniProt ID:** O95388 Cytogenetics: 8q24.22

Domains: IB, tsp_1, VWC, CT, Cys_knot

Protein Families: Adult stem cells, Druggable Genome, Embryonic stem cells, ES Cell Differentiation/IPS,

Secreted Protein, Stem cell relevant signaling - DSL/Notch pathway, Stem cell relevant

signaling - Wnt Signaling pathway

Gene Summary: This gene encodes a member of the WNT1 inducible signaling pathway (WISP) protein

> subfamily, which belongs to the connective tissue growth factor (CTGF) family. WNT1 is a member of a family of cysteine-rich, glycosylated signaling proteins that mediate diverse developmental processes. The CTGF family members are characterized by four conserved cysteine-rich domains: insulin-like growth factor-binding domain, von Willebrand factor type C module, thrombospondin domain and C-terminal cystine knot-like domain. This gene may be downstream in the WNT1 signaling pathway that is relevant to malignant transformation. It is expressed at a high level in fibroblast cells, and overexpressed in colon tumors. The encoded

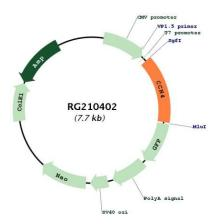
protein binds to decorin and biglycan, two members of a family of small leucine-rich

proteoglycans present in the extracellular matrix of connective tissue, and possibly prevents the inhibitory activity of decorin and biglycan in tumor cell proliferation. It also attenuates p53-mediated apoptosis in response to DNA damage through activation of the Akt kinase. It is 83% identical to the mouse protein at the amino acid level. Multiple alternatively spliced

transcript variants have been identified. [provided by RefSeq, Mar 2011]



Product images:



Circular map for RG210402