

Product datasheet for RG210332

PRKACA (NM_002730) Human Tagged ORF Clone

Product data:

Product Type: Expression Plasmids

Product Name: PRKACA (NM_002730) Human Tagged ORF Clone

Tag: TurboGFP
Symbol: PRKACA

Synonyms: CAFD1; PKACA; PPNAD4

Mammalian Cell Neomycin

Selection:

Vector: pCMV6-AC-GFP (PS100010)

E. coli Selection: Ampicillin (100 ug/mL)

ORF Nucleotide >RG210332 representing NM_002730

Sequence: Red=Cloning site Blue=ORF Green=Tags(s)

TTTTGTAATACGACTCACTATAGGGCGGCCGGGAATTCGTCGACTGGATCCGGTACCGAGGAGATCTGCC

GCCGCGATCGCC

ATGGGCAACGCCGCCGCCAAGAAGGGCAGCGAGCAGGAGAGCGTGAAAGAATTCTTAGCCAAAGCCA AAGAAGATTTTCTTAAAAAATGGGAAAGTCCCGCTCAGAACACAGCCCACTTGGATCAGTTTGAACGAAT CAAGACCCTCGGCACGGGCTCCTTCGGGCGGGTGATGCTGGTGAAACACAAGGAGACCGGGAACCACTAT GCATCCTGCAAGCTGTCAACTTTCCGTTCCTCGTCAAACTCGAGTTCTCCTTCAAGGACAACTCAAACTT ATACATGGTCATGGAGTACGTGCCCGGCGGGGAGATGTTCTCACACCTACGGCGGATCGGAAGGTTCAGT GAGCCCCATGCCCGTTTCTACGCGGCCCAGATCGTCCTGACCTTTGAGTATCTGCACTCGCTGGATCTCA TCTACAGGGACCTGAAGCCGGAGAATCTGCTCATTGACCAGCAGGGCTACATTCAGGTGACAGACTTCGG TTTCGCCAAGCGCGTGAAGGGCCGCACTTGGACCTTGTGCGGCACCCCTGAGTACCTGGCCCCTGAGATT ATCCTGAGCAAAGGCTACAACAAGGCCGTGGACTGGTGGGCCCTGGGGGTTCTTATCTATGAAATGGCCG CTGGCTACCCGCCCTTCTTCGCAGACCAGCCCATCCAGATCTATGAGAAGATCGTCTCTGGGAAGGTGCG CTTCCCTTCCCACTTCAGCTCTGACTTGAAGGACCTGCTGCGGAACCTCCTGCAGGTAGATCTCACCAAG TTGCCATCTACCAGAGGAAGGTGGAAGCTCCCTTCATACCAAAGTTTAAAGGCCCTGGGGATACGAGTAA CTTTGACGACTATGAGGAAGAAGAAATCCGGGTCTCCATCAATGAGAAGTGTGGCAAGGAGTTTTCTGAG TTT

ACGCGTACGCGGCCGCTCGAG - GFP Tag - GTTTAA



OriGene Technologies, Inc. 9620 Medical Center Drive, Ste 200

CN: techsupport@origene.cn

Rockville, MD 20850, US Phone: +1-888-267-4436 https://www.origene.com techsupport@origene.com EU: info-de@origene.com



Protein Sequence: >RG210332 representing NM_002730

Red=Cloning site Green=Tags(s)


MGNAAAKKGSEQESVKEFLAKAKEDFLKKWESPAQNTAHLDQFERIKTLGTGSFGRVMLVKHKETGNHY AMKILDKQKVVKLKQIEHTLNEKRILQAVNFPFLVKLEFSFKDNSNLYMVMEYVPGGEMFSHLRRIGRFS EPHARFYAAQIVLTFEYLHSLDLIYRDLKPENLLIDQQGYIQVTDFGFAKRVKGRTWTLCGTPEYLAPEI ILSKGYNKAVDWWALGVLIYEMAAGYPPFFADQPIQIYEKIVSGKVRFPSHFSSDLKDLLRNLLQVDLTK RFGNLKNGVNDIKNHKWFATTDWIAIYQRKVEAPFIPKFKGPGDTSNFDDYEEEEIRVSINEKCGKEFSE F

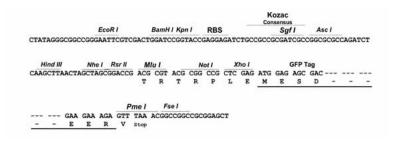
TRTRPLE - GFP Tag - V

Restriction Sites:

Sgfl-Mlul

Cloning Scheme:





ACCN: NM_002730

ORF Size: 1053 bp

OTI Disclaimer: The molecular sequence of this clone aligns with the gene accession number as a point of

reference only. However, individual transcript sequences of the same gene can differ through naturally occurring variations (e.g. polymorphisms), each with its own valid existence. This clone is substantially in agreement with the reference, but a complete review of all prevailing

variants is recommended prior to use. More info

OTI Annotation: This clone was engineered to express the complete ORF with an expression tag. Expression

varies depending on the nature of the gene.

Components: The ORF clone is ion-exchange column purified and shipped in a 2D barcoded Matrix tube

containing 10ug of transfection-ready, dried plasmid DNA (reconstitute with 100 ul of water).



Reconstitution Method:

- 1. Centrifuge at 5,000xg for 5min.
- 2. Carefully open the tube and add 100ul of sterile water to dissolve the DNA.
- 3. Close the tube and incubate for 10 minutes at room temperature.
- 4. Briefly vortex the tube and then do a quick spin (less than 5000xg) to concentrate the liquid at the bottom.

5. Store the suspended plasmid at -20°C. The DNA is stable for at least one year from date of shipping when stored at -20°C.

RefSeq: <u>NM 002730.4</u>

 RefSeq Size:
 2689 bp

 RefSeq ORF:
 1056 bp

 Locus ID:
 5566

 UniProt ID:
 P17612

 Cytogenetics:
 19p13.12

Domains: pkinase, S_TK_X, TyrKc, S_TKc

Protein Families: Druggable Genome, Protein Kinase

Protein Pathways: Apoptosis, Calcium signaling pathway, Chemokine signaling pathway, Dilated

cardiomyopathy, Gap junction, GnRH signaling pathway, Hedgehog signaling pathway, Insulin

signaling pathway, Long-term potentiation, MAPK signaling pathway, Melanogenesis, Olfactory transduction, Oocyte meiosis, Prion diseases, Progesterone-mediated oocyte maturation, Taste transduction, Vascular smooth muscle contraction, Vibrio cholerae

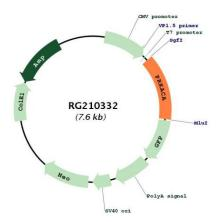
infection, Wnt signaling pathway

Gene Summary: This gene encodes one of the catalytic subunits of protein kinase A, which exists as a

tetrameric holoenzyme with two regulatory subunits and two catalytic subunits, in its inactive form. cAMP causes the dissociation of the inactive holoenzyme into a dimer of regulatory subunits bound to four cAMP and two free monomeric catalytic subunits. Four different regulatory subunits and three catalytic subunits have been identified in humans. cAMP-dependent phosphorylation of proteins by protein kinase A is important to many cellular processes, including differentiation, proliferation, and apoptosis. Constitutive activation of this gene caused either by somatic mutations, or genomic duplications of regions that include this gene, have been associated with hyperplasias and adenomas of the adrenal cortex and are linked to corticotropin-independent Cushing's syndrome. Alternative splicing results in multiple transcript variants encoding different isoforms. Tissue-specific isoforms that differ at the N-terminus have been described, and these isoforms may differ in the post-translational modifications that occur at the N-terminus of some isoforms. [provided by RefSeq, Jan 2015]



Product images:



Circular map for RG210332