

## **Product datasheet for RG207252**

#### 9620 Medical Center Drive, Ste 200 Rockville, MD 20850, US Phone: +1-888-267-4436 https://www.origene.com techsupport@origene.com EU: info-de@origene.com CN: techsupport@origene.cn

OriGene Technologies, Inc.

### LOC400657 (NM\_001008234) Human Tagged ORF Clone

**Product data:** 

**Product Type:** Expression Plasmids

Product Name: LOC400657 (NM\_001008234) Human Tagged ORF Clone

Tag: TurboGFP

Symbol: LOC400657

Synonyms: FLJ10991

Mammalian Cell Neomycin

Selection:

**Vector:** pCMV6-AC-GFP (PS100010)

E. coli Selection: Ampicillin (100 ug/mL)

ORF Nucleotide >RG207252 representing NM\_001008234
Sequence: Red=Cloning site Blue=ORF Green=Tags(s)

TTTTGTAATACGACTCACTATAGGGCGGCCGGGAATTCGTCGACTGGATCCGGTACCGAGGAGATCTGCC

GCCGCGATCGCC

CGCTCCGATTTCGAGAAATGACTTTCAGCTGTGCAAGGCGAGAATGCTACTTTAGA

ACGCGTACGCGGCCGCTCGAG - GFP Tag - GTTTAA

Protein Sequence: >RG207252 representing NM\_001008234

Red=Cloning site Green=Tags(s)

MSASGSKAGAVSPGGLSGISRGSQNGFFPGRSRLLPAPSLHPPPALCKGPRGRRRKHGEGPERRGTREAY

VGKRSPLPLCSLPPGLEWLLSLLALRFREMTFSCARRECYFR

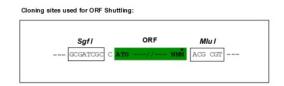
TRTRPLE - GFP Tag - V

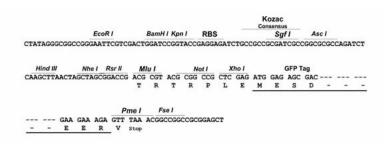
Restriction Sites: Sgfl-Mlul





#### **Cloning Scheme:**





**ACCN:** NM\_001008234

ORF Size: 336 bp

**OTI Disclaimer:** The molecular sequence of this clone aligns with the gene accession number as a point of

reference only. However, individual transcript sequences of the same gene can differ through naturally occurring variations (e.g. polymorphisms), each with its own valid existence. This clone is substantially in agreement with the reference, but a complete review of all prevailing

variants is recommended prior to use. More info

**OTI Annotation:** This clone was engineered to express the complete ORF with an expression tag. Expression

varies depending on the nature of the gene.

Components: The ORF clone is ion-exchange column purified and shipped in a 2D barcoded Matrix tube

containing 10ug of transfection-ready, dried plasmid DNA (reconstitute with 100 ul of water).

**Reconstitution Method:** 1. Centrifuge at 5,000xg for 5min.

2. Carefully open the tube and add 100ul of sterile water to dissolve the DNA.

3. Close the tube and incubate for 10 minutes at room temperature.

4. Briefly vortex the tube and then do a quick spin (less than 5000xg) to concentrate the liquid

at the bottom.

5. Store the suspended plasmid at -20°C. The DNA is stable for at least one year from date of

shipping when stored at -20°C.

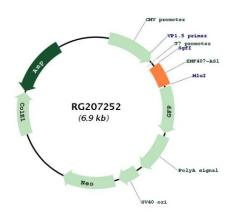
**RefSeq:** NM 001008234.2

RefSeq Size:2422 bpRefSeq ORF:338 bp



**Locus ID:** 400657 **Cytogenetics:** 18q22.3

# **Product images:**



Circular map for RG207252