

Product datasheet for RG207116

MT1X (NM 005952) Human Tagged ORF Clone

Product data:

Product Type: Expression Plasmids

Product Name: MT1X (NM_005952) Human Tagged ORF Clone

Tag: TurboGFP

Symbol: MT1X

Synonyms: MT-1l; MT1

Mammalian Cell Neomycin

Selection:

Vector: pCMV6-AC-GFP (PS100010)

E. coli Selection: Ampicillin (100 ug/mL)

ORF Nucleotide >RG207116 representing NM_005952

Sequence: Red=Cloning site Blue=ORF Green=Tags(s)

TTTTGTAATACGACTCACTATAGGGCCGGCCGGGAATTCGTCGACTGGATCCGGTACCGAGGAGATCTGCC

GCCGCGATCGCC

ATGGACCCCAACTGCTCCTGCTCGCCTGTTGGCTCCTGTGCCTGTGCCGGCTCCTGCAAATGCAAAGAGTGCAAATGCACCTCCTGCAAGAAGAGCTGCTGCTCCTGCTGCCCTGTGGGCTGTGCCAAGTGTGCCCAGGG

CTGCATCTGCAAAGGGACGTCAGACAAGTGCAGCTGCTGTGCC

ACGCGTACGCGGCCGCTCGAG - GFP Tag - GTTTAA

Protein Sequence: >RG207116 representing NM_005952

Red=Cloning site Green=Tags(s)

MDPNCSCSPVGSCACAGSCKCKECKCTSCKKSCCSCCPVGCAKCAQGCICKGTSDKCSCCA

TRTRPLE - GFP Tag - V

Restriction Sites: Sgfl-Mlul



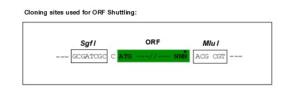
OriGene Technologies, Inc. 9620 Medical Center Drive, Ste 200

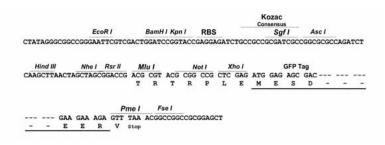
CN: techsupport@origene.cn

Rockville, MD 20850, US Phone: +1-888-267-4436 https://www.origene.com techsupport@origene.com EU: info-de@origene.com



Cloning Scheme:





ACCN: NM_005952

ORF Size: 183 bp

OTI Disclaimer: Due to the inherent nature of this plasmid, standard methods to replicate additional amounts

of DNA in E. coli are highly likely to result in mutations and/or rearrangements. Therefore, OriGene does not guarantee the capability to replicate this plasmid DNA. Additional amounts of DNA can be purchased from OriGene with batch-specific, full-sequence verification at a reduced cost. Please contact our customer care team at customercong or by

calling 301.340.3188 option 3 for pricing and delivery.

The molecular sequence of this clone aligns with the gene accession number as a point of reference only. However, individual transcript sequences of the same gene can differ through naturally occurring variations (e.g. polymorphisms), each with its own valid existence. This clone is substantially in agreement with the reference, but a complete review of all prevailing variants is recommended prior to use. More info

OTI Annotation: This clone was engineered to express the complete ORF with an expression tag. Expression

varies depending on the nature of the gene.

Components: The ORF clone is ion-exchange column purified and shipped in a 2D barcoded Matrix tube

containing 10ug of transfection-ready, dried plasmid DNA (reconstitute with 100 ul of water).



Reconstitution Method:

- 1. Centrifuge at 5,000xg for 5min.
- 2. Carefully open the tube and add 100ul of sterile water to dissolve the DNA.
- 3. Close the tube and incubate for 10 minutes at room temperature.
- 4. Briefly vortex the tube and then do a quick spin (less than 5000xg) to concentrate the liquid at the bottom.

5. Store the suspended plasmid at -20°C. The DNA is stable for at least one year from date of shipping when stored at -20°C.

RefSeq: NM 005952.4

 RefSeq Size:
 454 bp

 RefSeq ORF:
 186 bp

 Locus ID:
 4501

 UniProt ID:
 P80297

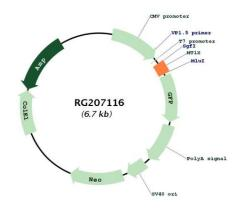
 Cytogenetics:
 16q13

Gene Summary: Metallothioneins have a high content of cysteine residues that bind various heavy metals;

these proteins are transcriptionally regulated by both heavy metals and glucocorticoids. May be involved in FAM168A anti-apoptotic signaling (PubMed:23251525).[UniProtKB/Swiss-Prot

Function]

Product images:



Circular map for RG207116