

## **Product datasheet for RG206344**

#### OriGene Technologies, Inc.

9620 Medical Center Drive, Ste 200 Rockville, MD 20850, US Phone: +1-888-267-4436 https://www.origene.com techsupport@origene.com EU: info-de@origene.com CN: techsupport@origene.cn

### TMEM178 (TMEM178A) (NM\_152390) Human Tagged ORF Clone

#### **Product data:**

**Product Type:** Expression Plasmids

Product Name: TMEM178 (TMEM178A) (NM\_152390) Human Tagged ORF Clone

Tag: TurboGFP

Symbol: TMEM178

Synonyms: TMEM178

Mammalian Cell Neomycin

Selection:


**Vector:** pCMV6-AC-GFP (PS100010)

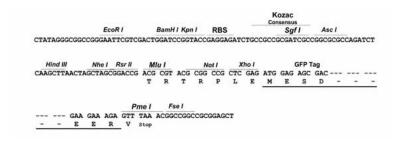
E. coli Selection: Ampicillin (100 ug/mL)

**Restriction Sites:** Sgfl-Mlul

**Cloning Scheme:** 

Cloning sites used for ORF Shuttling:





**ACCN:** NM\_152390

ORF Size: 891 bp





#### TMEM178 (TMEM178A) (NM\_152390) Human Tagged ORF Clone - RG206344

**OTI Disclaimer:** The molecular sequence of this clone aligns with the gene accession number as a point of

reference only. However, individual transcript sequences of the same gene can differ through naturally occurring variations (e.g. polymorphisms), each with its own valid existence. This clone is substantially in agreement with the reference, but a complete review of all prevailing

variants is recommended prior to use. More info

**OTI Annotation:** This clone was engineered to express the complete ORF with an expression tag. Expression

varies depending on the nature of the gene.

**Components:** The ORF clone is ion-exchange column purified and shipped in a 2D barcoded Matrix tube

containing 10ug of transfection-ready, dried plasmid DNA (reconstitute with 100 ul of water).

**Reconstitution Method:** 1. Centrifuge at 5,000xg for 5min.

2. Carefully open the tube and add 100ul of sterile water to dissolve the DNA.

3. Close the tube and incubate for 10 minutes at room temperature.

4. Briefly vortex the tube and then do a quick spin (less than 5000xg) to concentrate the liquid

at the bottom.

5. Store the suspended plasmid at -20°C. The DNA is stable for at least one year from date of

shipping when stored at -20°C.

**Note:** Plasmids are not sterile. For experiments where strict sterility is required, filtration with

0.22um filter is required.

**RefSeq:** <u>NM 152390.2</u>, <u>NP 689603.2</u>

 RefSeq Size:
 1703 bp

 RefSeq ORF:
 894 bp

 Locus ID:
 130733

 UniProt ID:
 Q8NBL3

**Cytogenetics:** 2p22.1

**Protein Families:** Transmembrane

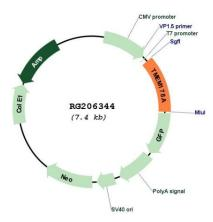
**Gene Summary:** Acts as a negative regulator of osteoclast differentiation in basal and inflammatory conditions

by regulating TNFSF11-induced Ca (2+) fluxes, thereby controlling the induction of NFATC1.

[UniProtKB/Swiss-Prot Function]



# **Product images:**



Circular map for RG206344