

Product datasheet for RG205299

GNG4 (NM 004485) Human Tagged ORF Clone

Product data:

Product Type: Expression Plasmids

Product Name: GNG4 (NM 004485) Human Tagged ORF Clone

Tag: TurboGFP

Symbol: GNG4

Mammalian Cell Neomycin

Selection:

Vector: pCMV6-AC-GFP (PS100010)

E. coli Selection: Ampicillin (100 ug/mL)

ORF Nucleotide >RG205299 representing NM_004485

Sequence: Red=Cloning site Blue=ORF Green=Tags(s)

TTTTGTAATACGACTCACTATAGGGCGGCCGGGAATTCGTCGACTGGATCCGGTACCGAGGAGATCTGCC

GCCGCGATCGCC

ATGAAAGAGGCATGTCTAATAACAGCACCACTAGCATCTCCCAAGCCAGGAAAGCTGTGGAGCAGCTAA AGATGGAAGCCTGTATGGACAGGTCAAGGTCTCCCAGGCAGCTGCGGACCTCCTGGCCTACTGTGAAGC TCACGTGCGGGAAGATCCTCTCATCATTCCAGTGCCTGCATCAGAAAACCCCTTTCGCGAGAAAAGTTC

TTTTGTACCATTCTC

ACGCGTACGCGGCCGCTCGAG - GFP Tag - GTTTAA

Protein Sequence: >RG205299 representing NM_004485

Red=Cloning site Green=Tags(s)

 ${\tt MKEGMSNNSTTSISQARKAVEQLKMEACMDRVKVSQAAADLLAYCEAHVREDPLIIPVPASENPFREKKF}$

FCTIL

TRTRPLE - GFP Tag - V

Restriction Sites: Sgfl-Mlul



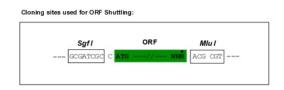
OriGene Technologies, Inc. 9620 Medical Center Drive, Ste 200

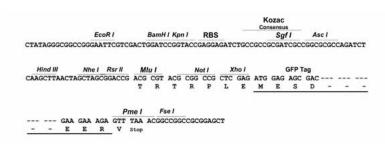
CN: techsupport@origene.cn

Rockville, MD 20850, US Phone: +1-888-267-4436 https://www.origene.com techsupport@origene.com EU: info-de@origene.com



Cloning Scheme:





ACCN: NM_004485

ORF Size: 225 bp

OTI Disclaimer: The molecular sequence of this clone aligns with the gene accession number as a point of

reference only. However, individual transcript sequences of the same gene can differ through naturally occurring variations (e.g. polymorphisms), each with its own valid existence. This clone is substantially in agreement with the reference, but a complete review of all prevailing

variants is recommended prior to use. More info

OTI Annotation: This clone was engineered to express the complete ORF with an expression tag. Expression

varies depending on the nature of the gene.

Components: The ORF clone is ion-exchange column purified and shipped in a 2D barcoded Matrix tube

containing 10ug of transfection-ready, dried plasmid DNA (reconstitute with 100 ul of water).

Reconstitution Method: 1. Centrifuge at 5,000xg for 5min.

2. Carefully open the tube and add 100ul of sterile water to dissolve the DNA.

3. Close the tube and incubate for 10 minutes at room temperature.

4. Briefly vortex the tube and then do a quick spin (less than 5000xg) to concentrate the liquid

at the bottom.

5. Store the suspended plasmid at -20°C. The DNA is stable for at least one year from date of

shipping when stored at -20°C.

RefSeq: <u>NM 004485.4</u>



RefSeq Size: 1734 bp
RefSeq ORF: 228 bp
Locus ID: 2786
UniProt ID: P50150
Cytogenetics: 1q42.3

Protein Families: Druggable Genome

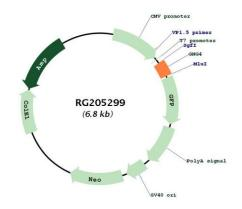
Protein Pathways: Chemokine signaling pathway

Gene Summary: Guanine nucleotide-binding proteins (G proteins) are involved as a modulator or transducer

in various transmembrane signaling systems. The beta and gamma chains are required for the GTPase activity, for replacement of GDP by GTP, and for G protein-effector interaction.

[UniProtKB/Swiss-Prot Function]

Product images:



Circular map for RG205299