

### Product datasheet for RG205190

### OriGene Technologies, Inc.

9620 Medical Center Drive, Ste 200 Rockville, MD 20850, US Phone: +1-888-267-4436 https://www.origene.com techsupport@origene.com EU: info-de@origene.com CN: techsupport@origene.cn

## LIM domain only 3 (LMO3) (NM\_018640) Human Tagged ORF Clone

#### **Product data:**

**Product Type:** Expression Plasmids

Product Name: LIM domain only 3 (LMO3) (NM 018640) Human Tagged ORF Clone

Tag: TurboGFP

Symbol: LIM domain only 3

Synonyms: RBTN3; RBTNL2; Rhom-3; RHOM3

Mammalian Cell Neomycin

Selection:

**Vector:** pCMV6-AC-GFP (PS100010)

E. coli Selection: Ampicillin (100 ug/mL)

ORF Nucleotide >RG205190 representing NM\_018640

Sequence: Red=Cloning site Blue=ORF Green=Tags(s)

TTTTGTAATACGACTCACTATAGGGCCGGCCGGGAATTCGTCGACTGGATCCGGTACCGAGGAGATCTGCC

GCCGCGATCGCC

ATGCTCTCAGTCCAGCCAGACACCAAGCCGAAAGGTTGTGCTGCTGCAACCGAAAGATCAAGGACCGGT ATCTTCTAAAGGCACTGGACAAATACTGGCATGAAGACTGCCTGAAGTGTGCCTGTGACTGTCGCTT GGGAGAGGTGGGCTCCACCCTGTACACTAAAGCTAATCTTATCCTTTGTCGCAGAGACTATCTGAGGCTC TTTGGTGTAACGGGAAACTGCCGCTGCCTGTAGAAGCTCATCCCTGCCTTTGAGATGGTGATGCGTGCCA AGGACAATGTTTACCACCTGGACTGCTTTGCATGTCAGCTTTGTAATCAGAGATTTTGTGTTGGAGACAA ATTTTTCCTAAAGAATAACATGATCCTTTGCCAGACGGACTACCGAGAGGATTAATGAAAAGAAGGTTAT

**GCACCCCAGGTTCGC** 

ACGCGTACGCGGCCGCTCGAG - GFP Tag - GTTTAA

Protein Sequence: >RG205190 representing NM\_018640

Red=Cloning site Green=Tags(s)

MLSVQPDTKPKGCAGCNRKIKDRYLLKALDKYWHEDCLKCACCDCRLGEVGSTLYTKANLILCRRDYLRLFGVTGNCAACSKLIPAFEMVMRAKDNVYHLDCFACQLCNQRFCVGDKFFLKNNMILCQTDYEEGLMKEGY

APQVR

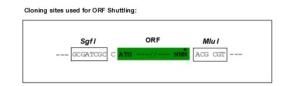
TRTRPLE - GFP Tag - V

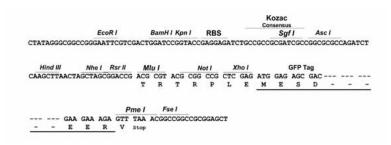
Restriction Sites: Sgfl-Mlul





#### **Cloning Scheme:**





**ACCN:** NM\_018640

ORF Size: 435 bp

OTI Disclaimer: The molecular sequence of this clone aligns with the gene accession number as a point of

reference only. However, individual transcript sequences of the same gene can differ through naturally occurring variations (e.g. polymorphisms), each with its own valid existence. This clone is substantially in agreement with the reference, but a complete review of all prevailing

variants is recommended prior to use. More info

**OTI Annotation:** This clone was engineered to express the complete ORF with an expression tag. Expression

varies depending on the nature of the gene.

Components: The ORF clone is ion-exchange column purified and shipped in a 2D barcoded Matrix tube

containing 10ug of transfection-ready, dried plasmid DNA (reconstitute with 100 ul of water).

**Reconstitution Method:** 1. Centrifuge at 5,000xg for 5min.

2. Carefully open the tube and add 100ul of sterile water to dissolve the DNA.

3. Close the tube and incubate for 10 minutes at room temperature.

4. Briefly vortex the tube and then do a quick spin (less than 5000xg) to concentrate the liquid

at the bottom.

5. Store the suspended plasmid at -20°C. The DNA is stable for at least one year from date of

shipping when stored at -20°C.

**RefSeq:** <u>NM 018640.5</u>

RefSeq Size: 3727 bp
RefSeq ORF: 438 bp
Locus ID: 55885
UniProt ID: Q8TAP4



Cytogenetics: 12p12.3

Domains: LIM

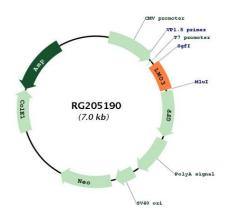
Protein Families: Transcription Factors

**Gene Summary:** The protein encoded by this gene belongs to the rhombotin family of cysteine-rich LIM domain oncogenes. This gene is predominantly expressed in the brain. Related family

members, LMO1 and LMO2 on chromosome 11, have been reported to be involved in chromosomal translocations in T-cell leukemia. Many alternatively spliced transcript variants

have been found for this gene. [provided by RefSeq, Aug 2011]

# **Product images:**



Circular map for RG205190