

Product datasheet for RG205073

OriGene Technologies, Inc.

9620 Medical Center Drive, Ste 200 Rockville, MD 20850, US Phone: +1-888-267-4436 https://www.origene.com techsupport@origene.com EU: info-de@origene.com CN: techsupport@origene.cn

Stathmin 1 (STMN1) (NM_203401) Human Tagged ORF Clone

Product data:

Product Type: Expression Plasmids

Product Name: Stathmin 1 (STMN1) (NM_203401) Human Tagged ORF Clone

Tag: TurboGFP Symbol: Stathmin 1

Synonyms: C1orf215; Lag; LAP18; OP18; PP17; PP19; PR22; SMN

Mammalian Cell

Selection:

Neomycin

Vector: pCMV6-AC-GFP (PS100010)

E. coli Selection: Ampicillin (100 ug/mL)

ORF Nucleotide >RG205073 representing NM_203401

Sequence: Red=Cloning site Blue=ORF Green=Tags(s)

TTTTGTAATACGACTCACTATAGGGCGGCCGGGAATTCGTCGACTGGATCCGGTACCGAGGAGATCTGCC

GCCGCGATCGCC

ACGCGTACGCGGCCGCTCGAG - GFP Tag - GTTTAA

Protein Sequence: >RG205073 representing NM_203401

Red=Cloning site Green=Tags(s)

MASSDIQVKELEKRASGQAFELILSPRSKESVPEFPLSPPKKKDFSLEEIQKKLEAAEERRKSHEAEVLK QLAEKREHEKEVLQKAIEENNNFSKMAEEKLTHKMEANKENREAQMAAKLERLREKDKHIEEVRKNKESK

DPADETEAD

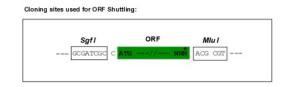
TRTRPLE - GFP Tag - V

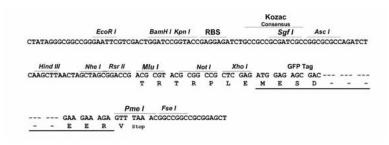
Restriction Sites: Sgfl-Mlul





Cloning Scheme:





ACCN: NM_203401

ORF Size: 447 bp

OTI Disclaimer: The molecular sequence of this clone aligns with the gene accession number as a point of

reference only. However, individual transcript sequences of the same gene can differ through naturally occurring variations (e.g. polymorphisms), each with its own valid existence. This clone is substantially in agreement with the reference, but a complete review of all prevailing

variants is recommended prior to use. More info

OTI Annotation: This clone was engineered to express the complete ORF with an expression tag. Expression

varies depending on the nature of the gene.

Components: The ORF clone is ion-exchange column purified and shipped in a 2D barcoded Matrix tube

containing 10ug of transfection-ready, dried plasmid DNA (reconstitute with 100 ul of water).

Reconstitution Method: 1. Centrifuge at 5,000xg for 5min.

2. Carefully open the tube and add 100ul of sterile water to dissolve the DNA.

3. Close the tube and incubate for 10 minutes at room temperature.

4. Briefly vortex the tube and then do a quick spin (less than 5000xg) to concentrate the liquid

at the bottom.

5. Store the suspended plasmid at -20°C. The DNA is stable for at least one year from date of

shipping when stored at -20°C.

RefSeq: <u>NM 203401.1</u>, <u>NP 981946.1</u>

RefSeq Size: 1730 bp
RefSeq ORF: 450 bp
Locus ID: 3925
UniProt ID: P16949



Cytogenetics: 1p36.11

Protein Pathways: MAPK signaling pathway

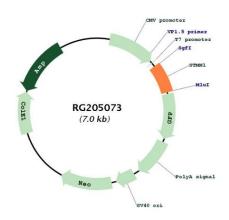
Gene Summary: This gene belongs to the stathmin family of genes. It encodes a ubiquitous cytosolic

phosphoprotein proposed to function as an intracellular relay integrating regulatory signals of the cellular environment. The encoded protein is involved in the regulation of the

of the cellular environment. The encoded protein is involved in the regulation of the microtubule filament system by destabilizing microtubules. It prevents assembly and promotes disassembly of microtubules. Multiple transcript variants encoding different

isoforms have been found for this gene. [provided by RefSeq, Feb 2009]

Product images:



Circular map for RG205073