

Product datasheet for RG204977

OriGene Technologies, Inc.

9620 Medical Center Drive, Ste 200 Rockville, MD 20850, US Phone: +1-888-267-4436 https://www.origene.com techsupport@origene.com EU: info-de@origene.com CN: techsupport@origene.cn

serum amyloid A2 (SAA2) (NM_030754) Human Tagged ORF Clone

Product data:

Product Type: Expression Plasmids

Product Name: serum amyloid A2 (SAA2) (NM 030754) Human Tagged ORF Clone

Tag: TurboGFP

Symbol: serum amyloid A2

Synonyms: SAA; SAA1

Mammalian Cell Neomycin

Selection:

Vector: pCMV6-AC-GFP (PS100010)

E. coli Selection: Ampicillin (100 ug/mL)

ORF Nucleotide >RG204977 representing NM_030754

Sequence: Red=Cloning site Blue=ORF Green=Tags(s)

TTTTGTAATACGACTCACTATAGGGCGGCCGGGAATTCGTCGACTGGATCCGGTACCGAGGAGATCTGCC

GCCGCGATCGCC

ATGAAGCTTCTCACGGGCCTGGTTTTCTGCTCCTTGGTCCTGAGTGTCAGCAGCCGAAGCTTCTTTTCGT
TCCTTGGCGAGGCTTTTGATGGGGCTCGGGACATGTGGAGAGCCTACTCTGACATGAGAGAAGCCAATTA
CATCGGCTCAGACAAATACTTCCATGCTCGGGGGAACTATGATGCTGCCAAAAGGGGACCTGGGGGTGCC
TGGGCCGCAGAAGTGATCAGCAATGCCAGAGAGAATATCCAGAGACTCACAGGCCATGGTGCGGAGGACT
CGCTGGCCGATCAGGCTGCCAATAAATGGGGCAGGAGTGGCAGAGACCCCCAATCACTTCCGACCTGCTGG

CCTGCCTGAGAAATAC

ACGCGTACGCGGCCGCTCGAG - GFP Tag - GTTTAA

Protein Sequence: >RG204977 representing NM_030754

Red=Cloning site Green=Tags(s)

MKLLTGLVFCSLVLSVSSRSFFSFLGEAFDGARDMWRAYSDMREANYIGSDKYFHARGNYDAAKRGPGGA

WAAEVISNARENIQRLTGHGAEDSLADQAANKWGRSGRDPNHFRPAGLPEKY

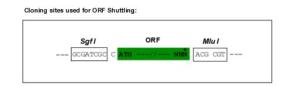
TRTRPLE - GFP Tag - V

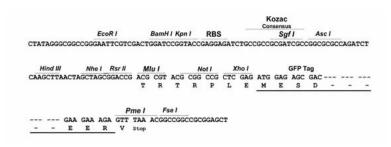
Restriction Sites: Sgfl-Mlul





Cloning Scheme:





ACCN: NM_030754

ORF Size: 366 bp

OTI Disclaimer: The molecular sequence of this clone aligns with the gene accession number as a point of

reference only. However, individual transcript sequences of the same gene can differ through naturally occurring variations (e.g. polymorphisms), each with its own valid existence. This clone is substantially in agreement with the reference, but a complete review of all prevailing

variants is recommended prior to use. More info

OTI Annotation: This clone was engineered to express the complete ORF with an expression tag. Expression

varies depending on the nature of the gene.

Components: The ORF clone is ion-exchange column purified and shipped in a 2D barcoded Matrix tube

containing 10ug of transfection-ready, dried plasmid DNA (reconstitute with 100 ul of water).

Reconstitution Method: 1. Centrifuge at 5,000xg for 5min.

2. Carefully open the tube and add 100ul of sterile water to dissolve the DNA.

3. Close the tube and incubate for 10 minutes at room temperature.

4. Briefly vortex the tube and then do a quick spin (less than 5000xg) to concentrate the liquid

at the bottom.

5. Store the suspended plasmid at -20°C. The DNA is stable for at least one year from date of

shipping when stored at -20°C.

RefSeq: <u>NM 030754.2</u>, <u>NP 110381.1</u>

RefSeq Size: 526 bp RefSeq ORF: 369 bp



 Locus ID:
 6289

 UniProt ID:
 P02735

 Cytogenetics:
 11p15.1

Protein Families: Druggable Genome

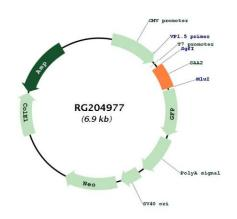
Gene Summary: This gene encodes a member of the serum amyloid A family of apolipoproteins. The encoded

preproprotein is proteolytically processed to generate the mature protein. This protein is a major acute phase protein that is highly expressed in response to inflammation and tissue injury. This protein also plays an important role in HDL metabolism and cholesterol

homeostasis. High levels of this protein are associated with chronic inflammatory diseases including atherosclerosis, rheumatoid arthritis, Alzheimer's disease and Crohn's disease. This protein may also be a potential biomarker for certain tumors. Finally, antimicrobial activity against S. aureus and E. coli resides in the N-terminal portion of the mature protein.

[provided by RefSeq, Jul 2020]

Product images:



Circular map for RG204977