

Product datasheet for RG204512

SPINK6 (NM_205841) Human Tagged ORF Clone

Product data:

Product Type: Expression Plasmids

Product Name: SPINK6 (NM_205841) Human Tagged ORF Clone

Tag: TurboGFP Symbol: SPINK6

Synonyms: BUSI2; UNQ844

Mammalian Cell Neomycin

Selection:

Vector: pCMV6-AC-GFP (PS100010)

E. coli Selection: Ampicillin (100 ug/mL)

ORF Nucleotide >RG204512 representing NM_205841

Sequence: Red=Cloning site Blue=ORF Green=Tags(s)

TTTTGTAATACGACTCACTATAGGGCCGGCCGGGAATTCGTCGACTGGATCCGGTACCGAGGAGATCTGCC

GCCGCGATCGCC

ATGAAACTGTCAGGCATGTTTCTGCTCCTCTCTGGCTCTTTTCTGCTTTTTAACAGGTGTCTTCAGTC
AGGGAGGACAGGTTGACTGTGGTGAGTTCCAGGACACCAAGGTCTACTGCACTCGGGAATCTAACCCACA
CTGTGGCTCTGATGGCCAGACATATGGCAATAAATGTGCCTTCTGTAAGGCCATAGTGAAAAGTGGTGGA

AAGATTAGCCTAAAGCATCCTGGAAAATGC

ACGCGTACGCGGCCGCTCGAG - GFP Tag - GTTTAA

Protein Sequence: >RG204512 representing NM_205841

Red=Cloning site Green=Tags(s)

 ${\tt MKLSGMFLLLSLALFCFLTGVFSQGGQVDCGEFQDTKVYCTRESNPHCGSDGQTYGNKCAFCKAIVKSGG}$

KISLKHPGKC

TRTRPLE - GFP Tag - V

Restriction Sites: Sgfl-Mlul



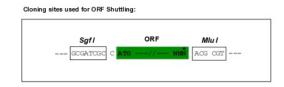
OriGene Technologies, Inc. 9620 Medical Center Drive, Ste 200

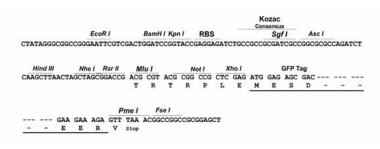
CN: techsupport@origene.cn

Rockville, MD 20850, US Phone: +1-888-267-4436 https://www.origene.com techsupport@origene.com EU: info-de@origene.com



Cloning Scheme:





ACCN: NM_205841

ORF Size: 240 bp

OTI Disclaimer: The molecular sequence of this clone aligns with the gene accession number as a point of

reference only. However, individual transcript sequences of the same gene can differ through naturally occurring variations (e.g. polymorphisms), each with its own valid existence. This clone is substantially in agreement with the reference, but a complete review of all prevailing

variants is recommended prior to use. More info

OTI Annotation: This clone was engineered to express the complete ORF with an expression tag. Expression

varies depending on the nature of the gene.

Components: The ORF clone is ion-exchange column purified and shipped in a 2D barcoded Matrix tube

containing 10ug of transfection-ready, dried plasmid DNA (reconstitute with 100 ul of water).

Reconstitution Method: 1. Centrifuge at 5,000xg for 5min.

2. Carefully open the tube and add 100ul of sterile water to dissolve the DNA.

3. Close the tube and incubate for 10 minutes at room temperature.

4. Briefly vortex the tube and then do a quick spin (less than 5000xg) to concentrate the liquid

at the bottom.

5. Store the suspended plasmid at -20°C. The DNA is stable for at least one year from date of

shipping when stored at -20°C.

RefSeq: NM 205841.1

RefSeq Size: 690 bp

SPINK6 (NM_205841) Human Tagged ORF Clone - RG204512

RefSeq ORF: 243 bp
Locus ID: 404203
UniProt ID: Q6UWN8
Cytogenetics: 5q32

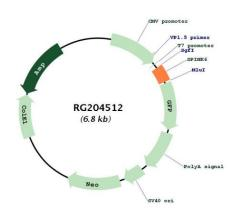
Protein Families: Secreted Protein, Transmembrane

Gene Summary: The protein encoded by this gene is a Kazal-type serine protease inhibitor that acts on

kallikrein-related peptidases in the skin. Two transcript variants the same protein have been

found for this gene. [provided by RefSeq, Aug 2010]

Product images:



Circular map for RG204512