

Product datasheet for RG203481

SEC61G (NM 014302) Human Tagged ORF Clone

Product data:

Product Type: Expression Plasmids

Product Name: SEC61G (NM_014302) Human Tagged ORF Clone

Tag: TurboGFP Symbol: SEC61G

Synonyms: SSS1

Mammalian Cell Neomycin

Selection:

Vector: pCMV6-AC-GFP (PS100010)

E. coli Selection: Ampicillin (100 ug/mL)

ORF Nucleotide >RG203481 representing NM_014302

Sequence: Red=Cloning site Blue=ORF Green=Tags(s)

TTTTGTAATACGACTCACTATAGGGCGGCCGGGAATTCGTCGACTGGATCCGGTACCGAGGAGATCTGCC

GCCGCGATCGCC

ATGGATCAGGTAATGCAGTTTGTTGAGCCAAGTCGGCAGTTTGTAAAGGACTCCATTCGGCTGGTTAAAA GATGCACTAAACCTGATAGAAAAGAATTCCAGAAGATTGCCATGGCAACAGCAATAGGATTTGCTATAAT

GGGATTCATTGGCTTCTTTGTGAAATTGATCCATATTCCTATTAATAACATCATTGTTGGTGGC

ACGCGTACGCGGCCGCTCGAG - GFP Tag - GTTTAA

Protein Sequence: >RG203481 representing NM_014302

Red=Cloning site Green=Tags(s)

MDQVMQFVEPSRQFVKDSIRLVKRCTKPDRKEFQKIAMATAIGFAIMGFIGFFVKLIHIPINNIIVGG

TRTRPLE - GFP Tag - V

Restriction Sites: Sgfl-Mlul



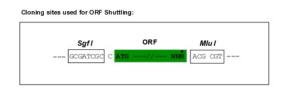
OriGene Technologies, Inc. 9620 Medical Center Drive, Ste 200

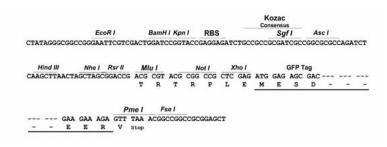
CN: techsupport@origene.cn

Rockville, MD 20850, US Phone: +1-888-267-4436 https://www.origene.com techsupport@origene.com EU: info-de@origene.com



Cloning Scheme:





ACCN: NM_014302

ORF Size: 204 bp

OTI Disclaimer: The molecular sequence of this clone aligns with the gene accession number as a point of

reference only. However, individual transcript sequences of the same gene can differ through naturally occurring variations (e.g. polymorphisms), each with its own valid existence. This clone is substantially in agreement with the reference, but a complete review of all prevailing

variants is recommended prior to use. More info

OTI Annotation: This clone was engineered to express the complete ORF with an expression tag. Expression

varies depending on the nature of the gene.

Components: The ORF clone is ion-exchange column purified and shipped in a 2D barcoded Matrix tube

containing 10ug of transfection-ready, dried plasmid DNA (reconstitute with 100 ul of water).

Reconstitution Method: 1. Centrifuge at 5,000xg for 5min.

2. Carefully open the tube and add 100ul of sterile water to dissolve the DNA.

3. Close the tube and incubate for 10 minutes at room temperature.

4. Briefly vortex the tube and then do a quick spin (less than 5000xg) to concentrate the liquid

at the bottom.

5. Store the suspended plasmid at -20°C. The DNA is stable for at least one year from date of

shipping when stored at -20°C.

RefSeq: NM 014302.4



RefSeq Size: 484 bp
RefSeq ORF: 207 bp
Locus ID: 23480
UniProt ID: P60059
Cytogenetics: 7p11.2
Domains: SecE

Protein Families: Transmembrane

Protein Pathways: Vibrio cholerae infection

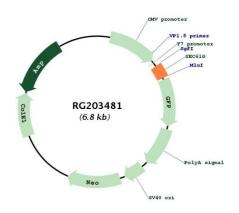
Gene Summary: The Sec61 complex is the central component of the protein translocation apparatus of the

endoplasmic reticulum (ER) membrane. Oligomers of the Sec61 complex form a

transmembrane channel where proteins are translocated across and integrated into the ER membrane. This complex consists of three membrane proteins- alpha, beta, and gamma. This gene encodes the gamma-subunit protein. Alternatively spliced transcript variants

encoding the same protein have been identified. [provided by RefSeq, Jul 2008]

Product images:



Circular map for RG203481