

Product datasheet for RG203257

MT1H (NM_005951) Human Tagged ORF Clone

Product data:

Product Type: Expression Plasmids

Product Name: MT1H (NM_005951) Human Tagged ORF Clone

Tag: TurboGFP

Symbol: MT1H

Synonyms: MT-0; MT-1H; MT-IH; MT1

Mammalian Cell Neomycin

Selection:

Vector: pCMV6-AC-GFP (PS100010)

E. coli Selection: Ampicillin (100 ug/mL)

ORF Nucleotide >RG203257 representing NM_005951

Sequence: Red=Cloning site Blue=ORF Green=Tags(s)

TTTTGTAATACGACTCACTATAGGGCGGCCGGGAATTCGTCGACTGGATCCGGTACCGAGGAGATCTGCC

GCCGCGATCGCC

ATGGACCCCAACTGCTCCTGCGAGGCTGGTGGCTCCTGCGCCCGGCCTCCTGCAAGTGCAAGAAGTGCAAATGCACCTCCTGCAAGAAGAGCTGCTCCTGTTGCCCCCTGGGCTGTGCCAAGTGTGCCCAGGG

CTGCATCTGCAAAGGGGCGTCAGAGAAGTGCAGCTGCTGTGCC

ACGCGTACGCGGCCGCTCGAG - GFP Tag - GTTTAA

Protein Sequence: >RG203257 representing NM_005951

Red=Cloning site Green=Tags(s)

MDPNCSCEAGGSCACAGSCKCKKCKCTSCKKSCCSCCPLGCAKCAQGCICKGASEKCSCCA

TRTRPLE - GFP Tag - V

Restriction Sites: Sgfl-Mlul



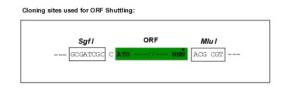
OriGene Technologies, Inc. 9620 Medical Center Drive, Ste 200

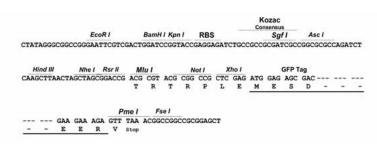
CN: techsupport@origene.cn

Rockville, MD 20850, US Phone: +1-888-267-4436 https://www.origene.com techsupport@origene.com EU: info-de@origene.com



Cloning Scheme:





ACCN: NM_005951

ORF Size: 183 bp

OTI Disclaimer: The molecular sequence of this clone aligns with the gene accession number as a point of

reference only. However, individual transcript sequences of the same gene can differ through naturally occurring variations (e.g. polymorphisms), each with its own valid existence. This clone is substantially in agreement with the reference, but a complete review of all prevailing

variants is recommended prior to use. More info

OTI Annotation: This clone was engineered to express the complete ORF with an expression tag. Expression

varies depending on the nature of the gene.

Components: The ORF clone is ion-exchange column purified and shipped in a 2D barcoded Matrix tube

containing 10ug of transfection-ready, dried plasmid DNA (reconstitute with 100 ul of water).

Reconstitution Method: 1. Centrifuge at 5,000xg for 5min.

2. Carefully open the tube and add 100ul of sterile water to dissolve the DNA.

3. Close the tube and incubate for 10 minutes at room temperature.

4. Briefly vortex the tube and then do a quick spin (less than 5000xg) to concentrate the liquid

at the bottom.

5. Store the suspended plasmid at -20°C. The DNA is stable for at least one year from date of

shipping when stored at -20°C.

RefSeq: NM 005951.1, NP 005942.1



 RefSeq Size:
 367 bp

 RefSeq ORF:
 186 bp

 Locus ID:
 4496

 UniProt ID:
 P80294

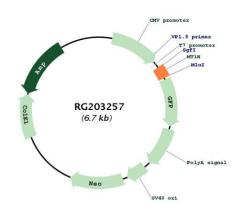
 Cytogenetics:
 16q13

Gene Summary: Metallothioneins have a high content of cysteine residues that bind various heavy metals;

these proteins are transcriptionally regulated by both heavy metals and glucocorticoids.

[UniProtKB/Swiss-Prot Function]

Product images:



Circular map for RG203257