

## **Product datasheet for RG203035**

## S100A4 (NM 002961) Human Tagged ORF Clone

**Product data:** 

**Product Type:** Expression Plasmids

**Product Name:** S100A4 (NM\_002961) Human Tagged ORF Clone

Tag: TurboGFP Symbol: S100A4

**Synonyms:** 18A2; 42A; CAPL; FSP1; MTS1; P9KA; PEL98

Mammalian Cell Neomycin

Selection:

Vector: pCMV6-AC-GFP (PS100010)

E. coli Selection: Ampicillin (100 ug/mL)

ORF Nucleotide >RG203035 representing NM\_002961

Sequence: Red=Cloning site Blue=ORF Green=Tags(s)

TTTTGTAATACGACTCACTATAGGGCGGCCGGGAATTCGTCGACTGGATCCGGTACCGAGGAGATCTGCC

GCCGCGATCGCC

ATGGCGTGCCCTCTGGAGAAGGCCCTGGATGTGATGGTGTCCACCTTCCACAAGTACTCGGGCAAAGAGGGGTGACAAGTTCAAGCTCAACAAGTCAGAACTAAAGGAGCTGCTGACCCGGGAGCTGCCCAGCTTCTTGGGGAAAAGGACAGATGAAGCTGCTTTCCAGAAGCTGATGAGCAACTTGGACAGCAACAGGGACAACGAGGTGGACTTCCAAGAGTACTGTGTCTTCCTGTCCTGCATCGCCATGATGTGTAACGAATTCTTTTGAAGGCTTCC

CAGATAAGCAGCCCAGGAAGAAA

ACGCGTACGCGGCCGCTCGAG - GFP Tag - GTTTAA

**Protein Sequence:** >RG203035 representing NM\_002961

Red=Cloning site Green=Tags(s)

MACPLEKALDVMVSTFHKYSGKEGDKFKLNKSELKELLTRELPSFLGKRTDEAAFQKLMSNLDSNRDNEV

DFQEYCVFLSCIAMMCNEFFEGFPDKQPRKK

TRTRPLE - GFP Tag - V

**Restriction Sites:** Sgfl-Mlul



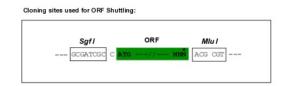
**OriGene Technologies, Inc.** 9620 Medical Center Drive, Ste 200

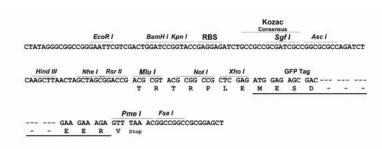
CN: techsupport@origene.cn

Rockville, MD 20850, US Phone: +1-888-267-4436 https://www.origene.com techsupport@origene.com EU: info-de@origene.com



## **Cloning Scheme:**





ACCN: NM\_002961

ORF Size: 303 bp

**OTI Disclaimer:** The molecular sequence of this clone aligns with the gene accession number as a point of

reference only. However, individual transcript sequences of the same gene can differ through naturally occurring variations (e.g. polymorphisms), each with its own valid existence. This clone is substantially in agreement with the reference, but a complete review of all prevailing

variants is recommended prior to use. More info

**OTI Annotation:** This clone was engineered to express the complete ORF with an expression tag. Expression

varies depending on the nature of the gene.

**Components:** The ORF clone is ion-exchange column purified and shipped in a 2D barcoded Matrix tube

containing 10ug of transfection-ready, dried plasmid DNA (reconstitute with 100 ul of water).

**Reconstitution Method:** 1. Centrifuge at 5,000xg for 5min.

2. Carefully open the tube and add 100ul of sterile water to dissolve the DNA.

3. Close the tube and incubate for 10 minutes at room temperature.

4. Briefly vortex the tube and then do a quick spin (less than 5000xg) to concentrate the liquid

at the bottom.

5. Store the suspended plasmid at -20°C. The DNA is stable for at least one year from date of

shipping when stored at -20°C.

**RefSeq:** <u>NM 002961.3</u>

RefSeq Size: 512 bp RefSeq ORF: 306 bp



**Locus ID:** 6275

 UniProt ID:
 P26447

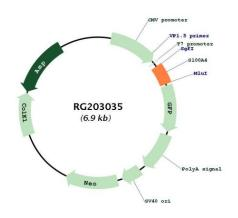
 Cytogenetics:
 1q21.3

**Domains:** S\_100, EFh

Gene Summary: The protein encoded by this gene is a member of the S100 family of proteins containing 2 EF-

hand calcium-binding motifs. S100 proteins are localized in the cytoplasm and/or nucleus of a wide range of cells, and involved in the regulation of a number of cellular processes such as cell cycle progression and differentiation. S100 genes include at least 13 members which are located as a cluster on chromosome 1q21. This protein may function in motility, invasion, and tubulin polymerization. Chromosomal rearrangements and altered expression of this gene have been implicated in tumor metastasis. Multiple alternatively spliced variants, encoding the same protein, have been identified. [provided by RefSeq, Jul 2008]

## **Product images:**



Circular map for RG203035