

Product datasheet for RG202884

9620 Medical Center Drive, Ste 200 Rockville, MD 20850, US Phone: +1-888-267-4436 https://www.origene.com techsupport@origene.com EU: info-de@origene.com CN: techsupport@origene.cn

OriGene Technologies, Inc.

TSSC3 (PHLDA2) (NM_003311) Human Tagged ORF Clone

Product data:

Product Type: Expression Plasmids

Product Name: TSSC3 (PHLDA2) (NM_003311) Human Tagged ORF Clone

Tag: TurboGFP

Symbol: TSSC3

Synonyms: BRW1C; BWR1C; HLDA2; IPL; TSSC3

Mammalian Cell

Selection:

Neomycin

Vector: pCMV6-AC-GFP (PS100010)

E. coli Selection: Ampicillin (100 ug/mL)

ORF Nucleotide >RG202884 representing NM_003311

Sequence: Red=Cloning site Blue=ORF Green=Tags(s)

TTTTGTAATACGACTCACTATAGGGCGGCCGGGAATTCGTCGACTGGATCCGGTACCGAGGAGATCTGCC

GCCGCGATCGCC

ATGAAATCCCCCGACGAGGTGCTACGCGAGGGCGAGTTGGAGAAGCGCAGCGACAGCCTCTTCCAGCTAT
GGAAGAAGAAGCGCGGGGTGCTCACCTCCGACCGCCTGAGCCTGTTCCCCGCCAGCCCCCCGCGCGCCCC
CAAGGAGCTGCGCTTCCACTCCATCCTCAAGGTGGACTGCGTGGAGCGCACGGGCAAGTACGTGTACTTC
ACCATCGTCACCACCGACCACAAGGAGATCGACTTCCGCTGCGCGGGCGAGAGCTGCTGGAACGCGGCCA
TCGCGCTGGCGCTCATCGATTTCCAGAACCGCCGCGCCCTGCAGGACTTTCGCAGCCGCCAGGAACCGCAC
CGCACCCGCCGCACCCGCGAGGACGCCGTGCTGCAGCCCCCCCAGAGCCCTCCGAGCCCTCCGAGCCC

TCCAGGCCATCCCCGCAGCCCAAACCCCGCACGCCA

ACGCGTACGCGGCCGCTCGAG - GFP Tag - GTTTAA

Protein Sequence: >RG202884 representing NM_003311

Red=Cloning site Green=Tags(s)

MKSPDEVLREGELEKRSDSLFQLWKKKRGVLTSDRLSLFPASPRARPKELRFHSILKVDCVERTGKYVYFTVTTDHKEIDFRCAGESCWNAAIALALIDFQNRRALQDFRSRQERTAPAAPAEDAVAAAAAAAPSEPSEP

SRPSPQPKPRTP

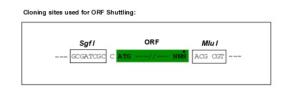
TRTRPLE - GFP Tag - V

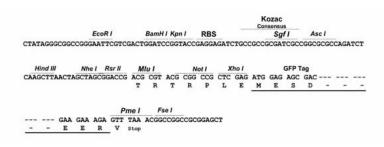
Restriction Sites: Sgfl-Mlul





Cloning Scheme:





ACCN: NM_003311

ORF Size: 456 bp

OTI Disclaimer: The molecular sequence of this clone aligns with the gene accession number as a point of

reference only. However, individual transcript sequences of the same gene can differ through naturally occurring variations (e.g. polymorphisms), each with its own valid existence. This clone is substantially in agreement with the reference, but a complete review of all prevailing

variants is recommended prior to use. More info

OTI Annotation: This clone was engineered to express the complete ORF with an expression tag. Expression

varies depending on the nature of the gene.

Components: The ORF clone is ion-exchange column purified and shipped in a 2D barcoded Matrix tube

containing 10ug of transfection-ready, dried plasmid DNA (reconstitute with 100 ul of water).

Reconstitution Method: 1. Centrifuge at 5,000xg for 5min.

2. Carefully open the tube and add 100ul of sterile water to dissolve the DNA.

3. Close the tube and incubate for 10 minutes at room temperature.

4. Briefly vortex the tube and then do a quick spin (less than 5000xg) to concentrate the liquid

at the bottom.

5. Store the suspended plasmid at -20°C. The DNA is stable for at least one year from date of

shipping when stored at -20°C.

Note: Plasmids are not sterile. For experiments where strict sterility is required, filtration with

0.22um filter is required.

RefSeq: <u>NM 003311.4</u>

RefSeq Size: 937 bp RefSeq ORF: 459 bp



Locus ID: 7262

UniProt ID: Q53GA4

Cytogenetics: 11p15.4

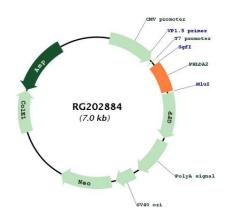
Protein Families: Druggable Genome

Gene Summary: This gene is located in a cluster of imprinted genes on chromosome 11p15.5, which is

considered to be an important tumor suppressor gene region. Alterations in this region may be associated with the Beckwith-Wiedemann syndrome, Wilms tumor, rhabdomyosarcoma, adrenocortical carcinoma, and lung, ovarian, and breast cancer. This gene has been shown to be imprinted, with preferential expression from the maternal allele in placenta and liver.

[provided by RefSeq, Oct 2010]

Product images:



Circular map for RG202884