

# **Product datasheet for RG202330**

### SOD2 (NM\_000636) Human Tagged ORF Clone

#### **Product data:**

**Product Type:** Expression Plasmids

**Product Name:** SOD2 (NM\_000636) Human Tagged ORF Clone

Tag: TurboGFP

Symbol: SOD2

Synonyms: GClnc1; IPO-B; IPOB; Mn-SOD; MNSOD; MVCD6

Mammalian Cell Neomycin

Selection:

Vector: pCMV6-AC-GFP (PS100010)

E. coli Selection: Ampicillin (100 ug/mL)

ORF Nucleotide >RG202330 representing NM\_000636

Sequence: Red=Cloning site Blue=ORF Green=Tags(s)

TTTTGTAATACGACTCACTATAGGGCGGCCGGGAATTCGTCGACTGGATCCGGTACCGAGGAGATCTGCC

GCCGCGATCGCC

ATGTTGAGCCGGGCAGTGTGCGGCACCAGCAGGCAGCTGGCTCCGGTTTTGGGGTATCTGGGCTCCAGGC AGAAGCACAGCCTCCCCGACCTGCCCTACGACTACGGCCCCCTGGAACCTCACATCAACGCGCAGATCAT GCAGCTGCACCACAGCAAGCACCACGCGGCCTACGTGAACCACCTGAACGTCACCGAGGAGAAGTACCAG GAGGCGTTGGCCAAGGGAGATGTTACAGCCCAGATAGCTCTTCAGCCTGCACTGAAGTTCAATGGTGGTG GTCATATCAATCATAGCATTTTCTGGACAAACCTCAGCCCTAACGGTGGTGGAGAACCCAAAAGGGGAGTT GCTGGAAGCCATCAAACGTGACTTTGGTTCCTTTGACAAGTTTAAGGAGAAGCTGACGTTACAAATTGCTGCTT GTCCAAATCAGGATCCACGTGGAGACCCAAGGGAACCACTGCTTGTTCCACAAGTCAGGATCCACTGCAAGGTTGAGAACCACTGCAAGGCCTTATTCCACTGCTGGGGATTGATGTGTGGGAGCA CGCTTACTACCTTCAGTATAAAAAATGTCAGGCCTGATTATCTAAAAAGCTATTTGGAATGTAATCAACTGG

GAGAATGTAACTGAAAGATACATGGCTTGCAAAAAG

ACGCGTACGCGGCCGCTCGAG - GFP Tag - GTTTAA



**OriGene Technologies, Inc.** 9620 Medical Center Drive, Ste 200

CN: techsupport@origene.cn

Rockville, MD 20850, US Phone: +1-888-267-4436 https://www.origene.com techsupport@origene.com EU: info-de@origene.com



Protein Sequence: >RG202330 representing NM\_000636

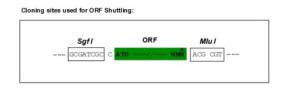
Red=Cloning site Green=Tags(s)

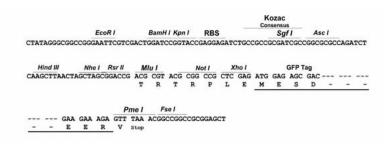
MLSRAVCGTSRQLAPVLGYLGSRQKHSLPDLPYDYGALEPHINAQIMQLHHSKHHAAYVNNLNVTEEKYQ EALAKGDVTAQIALQPALKFNGGGHINHSIFWTNLSPNGGGEPKGELLEAIKRDFGSFDKFKEKLTAASV GVQGSGWGWLGFNKERGHLQIAACPNQDPLQGTTGLIPLLGIDVWEHAYYLQYKNVRPDYLKAIWNVINW ENVTERYMACKK

TRTRPLE - GFP Tag - V

Restriction Sites: Sgfl-Mlul

**Cloning Scheme:** 





**ACCN:** NM\_000636

ORF Size: 666 bp

**OTI Annotation:** 

**OTI Disclaimer:** Due to the inherent nature of this plasmid, standard methods to replicate additional amounts

of DNA in E. coli are highly likely to result in mutations and/or rearrangements. Therefore, OriGene does not guarantee the capability to replicate this plasmid DNA. Additional amounts of DNA can be purchased from OriGene with batch-specific, full-sequence verification at a reduced cost. Please contact our customer care team at <a href="mailto:customercom">customercom</a> or by

calling 301.340.3188 option 3 for pricing and delivery.

The molecular sequence of this clone aligns with the gene accession number as a point of reference only. However, individual transcript sequences of the same gene can differ through naturally occurring variations (e.g. polymorphisms), each with its own valid existence. This clone is substantially in agreement with the reference, but a complete review of all prevailing variants is recommended prior to use. More info

variants is recommended prior to use. <u>More inte</u>

This clone was engineered to express the complete ORF with an expression tag. Expression

varies depending on the nature of the gene.

#### SOD2 (NM\_000636) Human Tagged ORF Clone - RG202330

**Components:** The ORF clone is ion-exchange column purified and shipped in a 2D barcoded Matrix tube

containing 10ug of transfection-ready, dried plasmid DNA (reconstitute with 100 ul of water).

**Reconstitution Method:** 1. Centrifuge at 5,000xg for 5min.

2. Carefully open the tube and add 100ul of sterile water to dissolve the DNA.

3. Close the tube and incubate for 10 minutes at room temperature.

4. Briefly vortex the tube and then do a quick spin (less than 5000xg) to concentrate the liquid

at the bottom.

5. Store the suspended plasmid at -20°C. The DNA is stable for at least one year from date of

shipping when stored at -20°C.

**RefSeq:** <u>NM 000636.4</u>

RefSeq Size: 1593 bp
RefSeq ORF: 669 bp
Locus ID: 6648
UniProt ID: P04179
Cytogenetics: 6q25.3
Domains: sodfe

**Protein Families:** Druggable Genome, Transcription Factors

**Protein Pathways:** Huntington's disease

**Gene Summary:** This gene is a member of the iron/manganese superoxide dismutase family. It encodes a

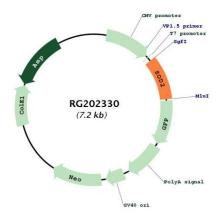
mitochondrial protein that forms a homotetramer and binds one manganese ion per subunit. This protein binds to the superoxide byproducts of oxidative phosphorylation and converts

them to hydrogen peroxide and diatomic oxygen. Mutations in this gene have been

associated with idiopathic cardiomyopathy (IDC), premature aging, sporadic motor neuron disease, and cancer. Alternative splicing of this gene results in multiple transcript variants. A related pseudogene has been identified on chromosome 1. [provided by RefSeq, Apr 2016]



## **Product images:**



Circular map for RG202330