

Product datasheet for RG201957

9620 Medical Center Drive, Ste 200 Rockville, MD 20850, US Phone: +1-888-267-4436 https://www.origene.com

OriGene Technologies, Inc.

techsupport@origene.com EU: info-de@origene.com CN: techsupport@origene.cn

POLR2K (NM_005034) Human Tagged ORF Clone

Product data:

Product Type: Expression Plasmids

Product Name: POLR2K (NM 005034) Human Tagged ORF Clone

Tag: TurboGFP Symbol: POLR2K

Synonyms: ABC10-alpha; hRPB7.0; hsRPB10a; RPABC4; RPB7.0; RPB10alpha; RPB12

Mammalian Cell Neomycin

Selection:

Vector: pCMV6-AC-GFP (PS100010)

E. coli Selection: Ampicillin (100 ug/mL)

ORF Nucleotide >RG201957 representing NM_005034

Sequence: Red=Cloning site Blue=ORF Green=Tags(s)

TTTTGTAATACGACTCACTATAGGGCGGCCGGGAATTCGTCGACTGGATCCGGTACCGAGGAGATCTGCC

GCCGCGATCGCC

AAGGACTAAAAGATTGGTCGTTTTTGATGCTCGA

ACGCGTACGCGGCCGCTCGAG - GFP Tag - GTTTAA

Protein Sequence: >RG201957 representing NM_005034

Red=Cloning site Green=Tags(s)

MDTQKDVQPPKQQPMIYICGECHTENEIKSRDPIRCRECGYRIMYKKRTKRLVVFDAR

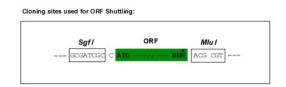
TRTRPLE - GFP Tag - V

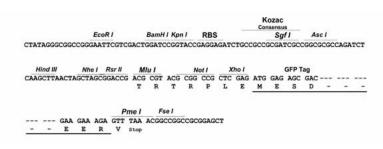
Restriction Sites: Sgfl-Mlul





Cloning Scheme:





ACCN: NM_005034

ORF Size: 174 bp

OTI Disclaimer: The molecular sequence of this clone aligns with the gene accession number as a point of

reference only. However, individual transcript sequences of the same gene can differ through naturally occurring variations (e.g. polymorphisms), each with its own valid existence. This clone is substantially in agreement with the reference, but a complete review of all prevailing

variants is recommended prior to use. More info

OTI Annotation: This clone was engineered to express the complete ORF with an expression tag. Expression

varies depending on the nature of the gene.

Components: The ORF clone is ion-exchange column purified and shipped in a 2D barcoded Matrix tube

containing 10ug of transfection-ready, dried plasmid DNA (reconstitute with 100 ul of water).

Reconstitution Method: 1. Centrifuge at 5,000xg for 5min.

2. Carefully open the tube and add 100ul of sterile water to dissolve the DNA.

3. Close the tube and incubate for 10 minutes at room temperature.

4. Briefly vortex the tube and then do a quick spin (less than 5000xg) to concentrate the liquid

at the bottom.

5. Store the suspended plasmid at -20°C. The DNA is stable for at least one year from date of

shipping when stored at -20°C.

RefSeq: NM 005034.4

RefSeq Size: 971 bp
RefSeq ORF: 177 bp

 Locus ID:
 5440

 UniProt ID:
 P53803

 Cytogenetics:
 8q22.2

Protein Families: Transcription Factors

Protein Pathways: Huntington's disease, Metabolic pathways, Purine metabolism, Pyrimidine metabolism, RNA

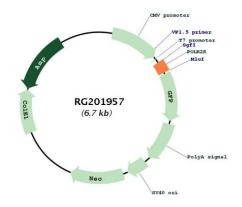
polymerase

Gene Summary: This gene encodes one of the smallest subunits of RNA polymerase II, the polymerase

responsible for synthesizing messenger RNA in eukaryotes. This subunit is shared by the

other two DNA-directed RNA polymerases. [provided by RefSeq, Jul 2008]

Product images:



Circular map for RG201957