

Product datasheet for RG201387

TCTA (NM_022171) Human Tagged ORF Clone

Product data:

Product Type: Expression Plasmids

Product Name: TCTA (NM 022171) Human Tagged ORF Clone

Tag: TurboGFP

Symbol: TCTA

Mammalian Cell Neomycin

Selection:

Vector: pCMV6-AC-GFP (PS100010)

E. coli Selection: Ampicillin (100 ug/mL)

ORF Nucleotide >RG201387 representing NM_022171

Sequence: Red=Cloning site Blue=ORF Green=Tags(s)

TTTTGTAATACGACTCACTATAGGGCGGCCGGGAATTCGTCGACTGGATCCGGTACCGAGGAGATCTGCC

GCCGCGATCGCC

CAAACGAACCTCTCAAAACCCACAGAGAA

ACGCGTACGCGGCCGCTCGAG - GFP Tag - GTTTAA

Protein Sequence: >RG201387 representing NM_022171

Red=Cloning site Green=Tags(s)

MAESWSGQALQALPATVLGALGSEFLREWEAQDMRVTLFKLLLLWLVLSLLGIQLAWGFYGNTVTGLYHR

PGLGGQNGSTPDGSTHFPSWEMAANEPLKTHRE

TRTRPLE - GFP Tag - V

Restriction Sites: Sgfl-Mlul



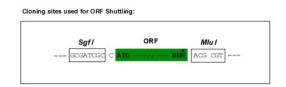
OriGene Technologies, Inc. 9620 Medical Center Drive, Ste 200

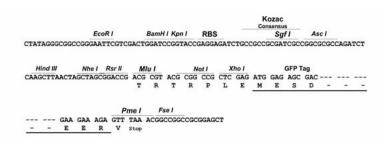
CN: techsupport@origene.cn

Rockville, MD 20850, US Phone: +1-888-267-4436 https://www.origene.com techsupport@origene.com EU: info-de@origene.com



Cloning Scheme:





ACCN: NM_022171

ORF Size: 309 bp

OTI Disclaimer: The molecular sequence of this clone aligns with the gene accession number as a point of

reference only. However, individual transcript sequences of the same gene can differ through naturally occurring variations (e.g. polymorphisms), each with its own valid existence. This clone is substantially in agreement with the reference, but a complete review of all prevailing

variants is recommended prior to use. More info

OTI Annotation: This clone was engineered to express the complete ORF with an expression tag. Expression

varies depending on the nature of the gene.

Components: The ORF clone is ion-exchange column purified and shipped in a 2D barcoded Matrix tube

containing 10ug of transfection-ready, dried plasmid DNA (reconstitute with 100 ul of water).

Reconstitution Method: 1. Centrifuge at 5,000xg for 5min.

2. Carefully open the tube and add 100ul of sterile water to dissolve the DNA.

3. Close the tube and incubate for 10 minutes at room temperature.

4. Briefly vortex the tube and then do a quick spin (less than 5000xg) to concentrate the liquid

at the bottom.

5. Store the suspended plasmid at -20°C. The DNA is stable for at least one year from date of

shipping when stored at -20°C.

Note: Plasmids are not sterile. For experiments where strict sterility is required, filtration with

0.22um filter is required.



RefSeq: <u>NM 022171.2</u>

 RefSeq Size:
 2146 bp

 RefSeq ORF:
 312 bp

 Locus ID:
 6988

 UniProt ID:
 P57738

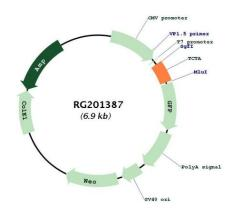
 Cytogenetics:
 3p21.31

Protein Families: Transmembrane

Gene Summary: May be required for cellular fusion during osteoclastogenesis.[UniProtKB/Swiss-Prot

Function]

Product images:



Circular map for RG201387