

Product datasheet for RG201250

SNRPD2 (NM 177542) Human Tagged ORF Clone

Product data:

Product Type: Expression Plasmids

Product Name: SNRPD2 (NM 177542) Human Tagged ORF Clone

Tag: TurboGFP Symbol: SNRPD2

Synonyms: Sm-D2; SMD2; SNRPD1

Mammalian Cell Neomycin

Selection:

Vector: pCMV6-AC-GFP (PS100010)

E. coli Selection: Ampicillin (100 ug/mL)

ORF Nucleotide >RG201250 representing NM_177542

Sequence: Red=Cloning site Blue=ORF Green=Tags(s)

TTTTGTAATACGACTCACTATAGGGCCGGCCGGGAATTCGTCGACTGGATCCGGTACCGAGGAGATCTGCC

GCCGCGATCGCC

ATGAGCCTCCTCAACAAGCCCAAGAGTGAGATGACCCCAGAGGAGCTGCAGAAGCGAGAGGAGGAGGAAT TTAACACCGGTCCACTCTCTGTGCTCACACAGTCAGTCAAGAACAATACCCAAGTGCTCATCAACTGCCG CAACAATAAGAAACTCCTGGGCCGCGTGAAGGCCTTCGATAGGCACTGCAACATGGTGCTGGAGAACGTG AAGGAGATGTGGACTGAGGTACCCAAGAGTGGCAAGGGCAAGAAGAAGTCCAAGCCAGTCAACAAAGACC GCTACATCTCCAAGATGTTCCTGCGCGGGGACTCAGTCATCGTCGTCGTGGTCCTGCGGAACCCCGCTCATCGCCGG

CAAG

ACGCGTACGCGGCCGCTCGAG - GFP Tag - GTTTAA

Protein Sequence: >RG201250 representing NM_177542

Red=Cloning site Green=Tags(s)

MSLLNKPKSEMTPEELQKREEEEFNTGPLSVLTQSVKNNTQVLINCRNNKKLLGRVKAFDRHCNMVLENV

KEMWTEVPKSGKGKKKSKPVNKDRYISKMFLRGDSVIVVLRNPLIAGK

TRTRPLE - GFP Tag - V

Restriction Sites: Sgfl-Mlul



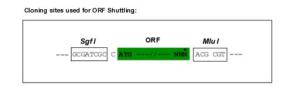
OriGene Technologies, Inc. 9620 Medical Center Drive, Ste 200

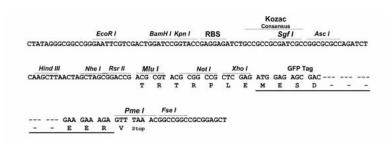
CN: techsupport@origene.cn

Rockville, MD 20850, US Phone: +1-888-267-4436 https://www.origene.com techsupport@origene.com EU: info-de@origene.com



Cloning Scheme:





ACCN: NM_177542

ORF Size: 354 bp

OTI Disclaimer: The molecular sequence of this clone aligns with the gene accession number as a point of

reference only. However, individual transcript sequences of the same gene can differ through naturally occurring variations (e.g. polymorphisms), each with its own valid existence. This clone is substantially in agreement with the reference, but a complete review of all prevailing

variants is recommended prior to use. More info

OTI Annotation: This clone was engineered to express the complete ORF with an expression tag. Expression

varies depending on the nature of the gene.

Components: The ORF clone is ion-exchange column purified and shipped in a 2D barcoded Matrix tube

containing 10ug of transfection-ready, dried plasmid DNA (reconstitute with 100 ul of water).

Reconstitution Method: 1. Centrifuge at 5,000xg for 5min.

2. Carefully open the tube and add 100ul of sterile water to dissolve the DNA.

3. Close the tube and incubate for 10 minutes at room temperature.

4. Briefly vortex the tube and then do a quick spin (less than 5000xg) to concentrate the liquid

at the bottom.

5. Store the suspended plasmid at -20°C. The DNA is stable for at least one year from date of

shipping when stored at -20°C.

RefSeq: <u>NM 177542.1</u>, <u>NP 808210.1</u>

RefSeq Size: 876 bp RefSeq ORF: 327 bp



Locus ID: 6633

UniProt ID: <u>P62316</u>

Cytogenetics: 19q13.32

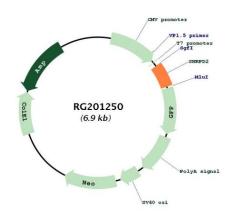
Protein Pathways: Spliceosome

Gene Summary: The protein encoded by this gene belongs to the small nuclear ribonucleoprotein core protein

family. It is required for pre-mRNA splicing and small nuclear ribonucleoprotein biogenesis. Multiple transcript variants encoding different isoforms have been found for this gene.

[provided by RefSeq, May 2009]

Product images:



Circular map for RG201250