

Product datasheet for RG201018

WIT1 (NM_015855) Human Tagged ORF Clone

Product data:

Product Type: Expression Plasmids

Product Name: WIT1 (NM_015855) Human Tagged ORF Clone

Tag: TurboGFP

Symbol: WIT1

Synonyms: WIT-1, dJ74J1.1, MGC120207, MGC120208, MGC120209

Mammalian Cell Neomycin

Selection:

Vector: pCMV6-AC-GFP (PS100010)

E. coli Selection: Ampicillin (100 ug/mL)

ORF Nucleotide >RG201018 representing NM_015855

Sequence: Red=Cloning site Blue=ORF Green=Tags(s)

TTTTGTAATACGACTCACTATAGGGCGGCCGGGAATTCGTCGACTGGATCCGGTACCGAGGAGATCTGCC

GCCGCGATCGCC

ATGCAGAGGCGAGGACAGCCCCTGGAAAACCATGTGGCGTTGATACACTGGCAAAGCGCAGGCATCCCGGCCTCGAAGGTGCATAATTATTGCAATATGAAAAAATCGAGGCTGGGTAGGAGCAGGGCAGTGAGGATTTCTCACCCCTACTTCACCCCGGCGCTGTCCACTGCATCTGCATCTGACAGAGCGCGGAGCTGGGCTGCTACAGCCGCAACCCCCAGGGGACCAGTGCGCCCTGGGCCGCCCTCCGGGAGTCACCCCAGCGGCCGCCGGACAAC

ACGCGTACGCGGCCGCTCGAG - GFP Tag - GTTTAA

Protein Sequence: >RG201018 representing NM_015855

Red=Cloning site Green=Tags(s)

MQRRGQPLENHVALIHWQSAGIPASKVHNYCNMKKSRLGRSRAVRISQPLLSPRRCPLHLTERGAGLLQP

QPQGPVRTPGPPSGSHPAAADN

TRTRPLE - GFP Tag - V

Restriction Sites: Sgfl-Mlul



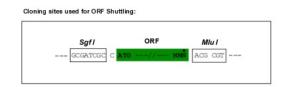
OriGene Technologies, Inc. 9620 Medical Center Drive, Ste 200

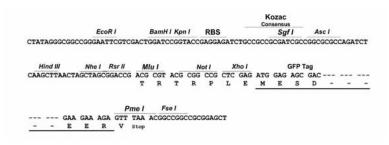
CN: techsupport@origene.cn

Rockville, MD 20850, US Phone: +1-888-267-4436 https://www.origene.com techsupport@origene.com EU: info-de@origene.com



Cloning Scheme:





ACCN: NM_015855

ORF Size: 276 bp

OTI Disclaimer: The molecular sequence of this clone aligns with the gene accession number as a point of

reference only. However, individual transcript sequences of the same gene can differ through naturally occurring variations (e.g. polymorphisms), each with its own valid existence. This clone is substantially in agreement with the reference, but a complete review of all prevailing

variants is recommended prior to use. More info

OTI Annotation: This clone was engineered to express the complete ORF with an expression tag. Expression

varies depending on the nature of the gene.

Components: The ORF clone is ion-exchange column purified and shipped in a 2D barcoded Matrix tube

containing 10ug of transfection-ready, dried plasmid DNA (reconstitute with 100 ul of water).

Reconstitution Method: 1. Centrifuge at 5,000xg for 5min.

2. Carefully open the tube and add 100ul of sterile water to dissolve the DNA.

3. Close the tube and incubate for 10 minutes at room temperature.

4. Briefly vortex the tube and then do a quick spin (less than 5000xg) to concentrate the liquid

at the bottom.

5. Store the suspended plasmid at -20°C. The DNA is stable for at least one year from date of

shipping when stored at -20°C.

Note: Plasmids are not sterile. For experiments where strict sterility is required, filtration with

0.22um filter is required.



RefSeq: <u>NM 015855.3</u>, <u>NP 056939.1</u>

RefSeq Size: 1962 bp
RefSeq ORF: 278 bp
Locus ID: 51352
Cytogenetics: 11p13

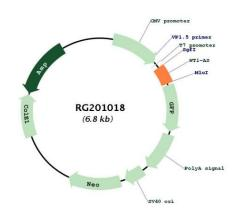
Protein Families: Druggable Genome

Gene Summary: This gene is located upstream of the Wilms tumor 1 (WT1) gene; these two genes are bi-

directionally transcribed from the same promoter region. This gene is imprinted in kidney, with preferential expression from the paternal allele. Imprinting defects at chromosome

11p13 may contribute to tumorigenesis. [provided by RefSeq, May 2014]

Product images:



Circular map for RG201018