

Product datasheet for RG200584

PFDN1 (NM 002622) Human Tagged ORF Clone

Product data:

Product Type: Expression Plasmids

Product Name: PFDN1 (NM_002622) Human Tagged ORF Clone

Tag: TurboGFP

Symbol: PFDN1

Synonyms: PDF; PFD1

Mammalian Cell Neomycin

Selection:

Vector: pCMV6-AC-GFP (PS100010)

E. coli Selection: Ampicillin (100 ug/mL)

ORF Nucleotide >RG200584 representing NM_002622

Sequence: Red=Cloning site Blue=ORF Green=Tags(s)

TTTTGTAATACGACTCACTATAGGGCCGGCCGGGAATTCGTCGACTGGATCCGGTACCGAGGAGATCTGCC

GCCGCGATCGCC

ATGGCCGCCCCGTGGATCTAGAGCTGAAGAAGGCCTTCACAGAGCTTCAAGCCAAAGTTATTGACACTC
AACAGAAGGTGAAGCTCGCAGACATACAGATTGAACAGCTAAACAGAACGAAAAAGCATGCACATCTTAC
AGATACAGAGATCATGACTTTGGTAGATGAGACTAACATGTATGAAGGTGTAGGAAGAATGTTTATTCTT
CAGTCCAAGGAAGCAATTCACAGTCAGCTGTTAGAGAAGCAGAAAAATAGCAGAAGAAAAAATTAAAGAAC
TAGAACAGAAAAAAGTCCTACCTGGAGCGAAGCGTTAAGGAAGCTGAGGACAACATCCGGGAGATGCTGAT

GGCACGAAGGGCCCAG

ACGCGTACGCGGCCGCTCGAG - GFP Tag - GTTTAA

Protein Sequence: >RG200584 representing NM_002622

Red=Cloning site Green=Tags(s)

MAAPVDLELKKAFTELQAKVIDTQQKVKLADIQIEQLNRTKKHAHLTDTEIMTLVDETNMYEGVGRMFIL

QSKEAIHSQLLEKQKIAEEKIKELEQKKSYLERSVKEAEDNIREMLMARRAQ

TRTRPLE - GFP Tag - V

Restriction Sites: Sgfl-Mlul



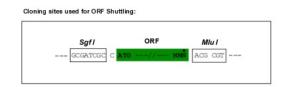
OriGene Technologies, Inc. 9620 Medical Center Drive, Ste 200

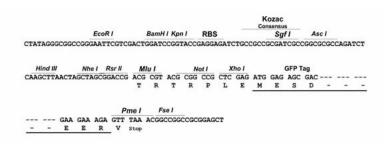
CN: techsupport@origene.cn

Rockville, MD 20850, US Phone: +1-888-267-4436 https://www.origene.com techsupport@origene.com EU: info-de@origene.com



Cloning Scheme:





ACCN: NM_002622

ORF Size: 366 bp

OTI Disclaimer: The molecular sequence of this clone aligns with the gene accession number as a point of

reference only. However, individual transcript sequences of the same gene can differ through naturally occurring variations (e.g. polymorphisms), each with its own valid existence. This clone is substantially in agreement with the reference, but a complete review of all prevailing

variants is recommended prior to use. More info

OTI Annotation: This clone was engineered to express the complete ORF with an expression tag. Expression

varies depending on the nature of the gene.

Components: The ORF clone is ion-exchange column purified and shipped in a 2D barcoded Matrix tube

containing 10ug of transfection-ready, dried plasmid DNA (reconstitute with 100 ul of water).

Reconstitution Method: 1. Centrifuge at 5,000xg for 5min.

2. Carefully open the tube and add 100ul of sterile water to dissolve the DNA.

3. Close the tube and incubate for 10 minutes at room temperature.

4. Briefly vortex the tube and then do a quick spin (less than 5000xg) to concentrate the liquid

at the bottom.

5. Store the suspended plasmid at -20°C. The DNA is stable for at least one year from date of

shipping when stored at -20°C.

RefSeq: <u>NM 002622.5</u>

RefSeq Size: 1324 bp RefSeq ORF: 369 bp



Locus ID: 5201

 UniProt ID:
 060925

 Cytogenetics:
 5q31.3

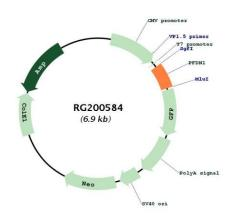
Protein Families: Transcription Factors

Gene Summary: This gene encodes a member of the prefoldin beta subunit family. The encoded protein is

one of six subunits of prefoldin, a molecular chaperone complex that binds and stabilizes newly synthesized polypeptides, thereby allowing them to fold correctly. The complex, consisting of two alpha and four beta subunits, forms a double beta barrel assembly with six

protruding coiled-coils. [provided by RefSeq, Jul 2008]

Product images:



Circular map for RG200584