

Product datasheet for RG200583

ID3 (NM 002167) Human Tagged ORF Clone

Product data:

Product Type: Expression Plasmids

Product Name: ID3 (NM_002167) Human Tagged ORF Clone

Tag: TurboGFP

Symbol: ID3

Synonyms: bHLHb25; HEIR-1

Mammalian Cell Neomycin

Selection:

Vector: pCMV6-AC-GFP (PS100010)

E. coli Selection: Ampicillin (100 ug/mL)

ORF Nucleotide >RG200583 representing NM_002167

Sequence: Red=Cloning site Blue=ORF Green=Tags(s)

TTTTGTAATACGACTCACTATAGGGCCGGCCGGGAATTCGTCGACTGGATCCGGTACCGAGGAGATCTGCC

GCCGCGATCGCC

TTGCCAC

ACGCGTACGCGGCCGCTCGAG - GFP Tag - GTTTAA

Protein Sequence: >RG200583 representing NM_002167

Red=Cloning site Green=Tags(s)

MKALSPVRGCYEAVCCLSERSLAIARGRGKGPAAEEPLSLLDDMNHCYSRLRELVPGVPRGTQLSQVEIL

QRVIDYILDLQVVLAEPAPGPPDGPHLPIQTAELAPELVISNDKRSFCH

TRTRPLE - GFP Tag - V

Restriction Sites: Sgfl-Mlul




OriGene Technologies, Inc. 9620 Medical Center Drive, Ste 200

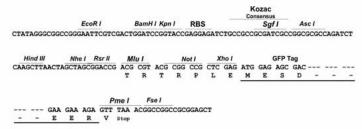
CN: techsupport@origene.cn

Rockville, MD 20850, US Phone: +1-888-267-4436 https://www.origene.com techsupport@origene.com EU: info-de@origene.com



Cloning Scheme:





ACCN: NM_002167

ORF Size: 357 bp

OTI Disclaimer: Due to the inherent nature of this plasmid, standard methods to replicate additional amounts

of DNA in E. coli are highly likely to result in mutations and/or rearrangements. Therefore, OriGene does not guarantee the capability to replicate this plasmid DNA. Additional amounts of DNA can be purchased from OriGene with batch-specific, full-sequence verification at a reduced cost. Please contact our customer care team at customercom or by

calling 301.340.3188 option 3 for pricing and delivery.

The molecular sequence of this clone aligns with the gene accession number as a point of reference only. However, individual transcript sequences of the same gene can differ through naturally occurring variations (e.g. polymorphisms), each with its own valid existence. This clone is substantially in agreement with the reference, but a complete review of all prevailing

variants is recommended prior to use. More info

OTI Annotation: This clone was engineered to express the complete ORF with an expression tag. Expression

varies depending on the nature of the gene.

Components: The ORF clone is ion-exchange column purified and shipped in a 2D barcoded Matrix tube

containing 10ug of transfection-ready, dried plasmid DNA (reconstitute with 100 ul of water).



Reconstitution Method:

- 1. Centrifuge at 5,000xg for 5min.
- 2. Carefully open the tube and add 100ul of sterile water to dissolve the DNA.
- 3. Close the tube and incubate for 10 minutes at room temperature.
- 4. Briefly vortex the tube and then do a quick spin (less than 5000xg) to concentrate the liquid at the bottom.

5. Store the suspended plasmid at -20°C. The DNA is stable for at least one year from date of

shipping when stored at -20°C.

NM 002167.2, NP 002158.2 RefSeq:

RefSeq Size: 1203 bp RefSeq ORF: 360 bp Locus ID: 3399 **UniProt ID:** Q02535 Cytogenetics: 1p36.12

Protein Families: Druggable Genome, ES Cell Differentiation/IPS, Transcription Factors

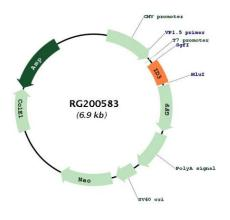
Protein Pathways: TGF-beta signaling pathway

Gene Summary: The protein encoded by this gene is a helix-loop-helix (HLH) protein that can form

> heterodimers with other HLH proteins. However, the encoded protein lacks a basic DNAbinding domain and therefore inhibits the DNA binding of any HLH protein with which it

interacts. [provided by RefSeq, Aug 2011]

Product images:



Circular map for RG200583