

Product datasheet for RG200219

TMCO1 (NM 019026) Human Tagged ORF Clone

Product data:

Product Type: Expression Plasmids

Product Name: TMCO1 (NM_019026) Human Tagged ORF Clone

Tag: TurboGFP Symbol: TMCO1

Synonyms: HP10122; PCIA3; PNAS-136; TMCC4

Mammalian Cell Neomycin

Selection:

Vector: pCMV6-AC-GFP (PS100010)

E. coli Selection: Ampicillin (100 ug/mL)

ORF Nucleotide >RG200219 representing NM_019026

Sequence: Red=Cloning site Blue=ORF Green=Tags(s)

TTTTGTAATACGACTCACTATAGGGCGGCCGGGAATTCGTCGACTGGATCCGGTACCGAGGAGATCTGCC

GCCGCGATCGCC

ATGAGCACTATGTTCGCGGACACTCTCCTCATCGTTTTTATCTCTGTGTGCACGGCTCTGCTCGCAGAGG
GCATAACCTGGGTCCTGGTTTACAGGACAGACAAGTACAAGAGACTGAAGGCAGAAGTGGAAAAACAGAG
TAAAAAATTGGAAAAGAAGAAGAAGAACAATAACAGAGTCAGCTGGTCGACAACAGAAAAAAGAAAATAGAG
AGACAAGAAGAAACTGAAGAATAACAACAGAGATCTATCAATGGTTCGAATGAAATCCATGTTTGCTA
TTGGCTTTTGTTTTACTGCCCTAATGGGAATGTCCATCATTTGATGGTAGAGTGGTGGCAAAGCT
TCCTTTTACCCCTCTTTCTTACATCCAAGGACTGTCTCATCGAAAATCTGCTGGGAGATGACACCACAGAC
TGTTCCTTCATTTTCCTGTATATTCTCTGTACTATGTCGATTCGACAGAACATTCAGAAGATTCTCGGCC
TTGCCCCTTCACGAGCCCCCCACCAAGCAGGCAGGTGGATTTCTTTGGCCCACCACCTCCTTCTGGGAAGTT

CTCT

ACGCGTACGCGGCCGCTCGAG - GFP Tag - GTTTAA

Protein Sequence: >RG200219 representing NM_019026

Red=Cloning site Green=Tags(s)

MSTMFADTLLIVFISVCTALLAEGITWVLVYRTDKYKRLKAEVEKQSKKLEKKKETITESAGRQQKKKIE RQEEKLKNNNRDLSMVRMKSMFAIGFCFTALMGMFNSIFDGRVVAKLPFTPLSYIQGLSHRNLLGDDTTD

CSFIFLYILCTMSIRQNIQKILGLAPSRAATKQAGGFLGPPPPSGKFS

TRTRPLE - GFP Tag - V

Restriction Sites: Sgfl-Mlul



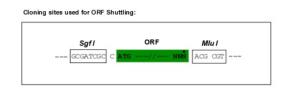
OriGene Technologies, Inc. 9620 Medical Center Drive, Ste 200

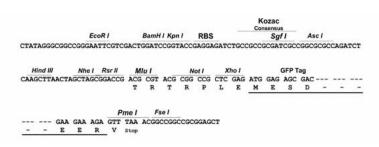
CN: techsupport@origene.cn

Rockville, MD 20850, US Phone: +1-888-267-4436 https://www.origene.com techsupport@origene.com EU: info-de@origene.com



Cloning Scheme:





ACCN: NM_019026

ORF Size: 564 bp

OTI Disclaimer: Due to the inherent nature of this plasmid, standard methods to replicate additional amounts

of DNA in E. coli are highly likely to result in mutations and/or rearrangements. Therefore, OriGene does not guarantee the capability to replicate this plasmid DNA. Additional amounts of DNA can be purchased from OriGene with batch-specific, full-sequence verification at a reduced cost. Please contact our customer care team at customercom or by

calling 301.340.3188 option 3 for pricing and delivery.

The molecular sequence of this clone aligns with the gene accession number as a point of reference only. However, individual transcript sequences of the same gene can differ through naturally occurring variations (e.g. polymorphisms), each with its own valid existence. This clone is substantially in agreement with the reference, but a complete review of all prevailing variants is recommended prior to use. <u>More info</u>

OTI Annotation: This clone was engineered to express the complete ORF with an expression tag. Expression

varies depending on the nature of the gene.

Components: The ORF clone is ion-exchange column purified and shipped in a 2D barcoded Matrix tube

containing 10ug of transfection-ready, dried plasmid DNA (reconstitute with 100 ul of water).

Reconstitution Method: 1. Centrifuge at 5,000xg for 5min.

2. Carefully open the tube and add 100ul of sterile water to dissolve the DNA.

3. Close the tube and incubate for 10 minutes at room temperature.

4. Briefly vortex the tube and then do a quick spin (less than 5000xg) to concentrate the liquid

at the bottom.

5. Store the suspended plasmid at -20°C. The DNA is stable for at least one year from date of

shipping when stored at -20°C.

RefSeq: <u>NM 019026.6</u>



RefSeq Size: 1421 bp

RefSeq ORF: 567 bp Locus ID: 54499 **UniProt ID:** Q9UM00 Cytogenetics: 1q24.1

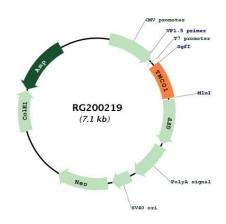
Protein Families: Transmembrane

Gene Summary: This locus encodes a transmembrane protein. Mutations at this locus have been associated

> with craniofacial dysmorphism, skeletal anomalies, and cognitive disability. Mutations at this locus have also been associated with open angle glaucoma blindness. Alternatively spliced

transcript variants have been described. [provided by RefSeq, Jan 2012]

Product images:



Circular map for RG200219