

Product datasheet for RC239201

MIRO1 (RHOT1) (NM_001288754) Human Tagged ORF Clone

Product data:

Product Type: Expression Plasmids

Product Name: MIRO1 (RHOT1) (NM_001288754) Human Tagged ORF Clone

Tag: Myc-DDK
Symbol: MIRO1

Symbol: MIRO1

Synonyms: ARHT1; MIRO-1; MIRO1

Mammalian Cell

Selection:

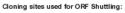
Vector: pCMV6-Entry (PS100001)

Neomycin

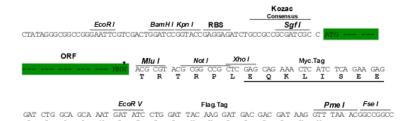
E. coli Selection: Kanamycin (25 ug/mL)

Restriction Sites: Sgfl-Mlul

Cloning Scheme:







^{*} The last codon before the Stop codon of the ORF

ACCN: NM 001288754

ORF Size: 1950 bp



OriGene Technologies, Inc. 9620 Medical Center Drive, Ste 200

CN: techsupport@origene.cn

Rockville, MD 20850, US Phone: +1-888-267-4436 https://www.origene.com techsupport@origene.com EU: info-de@origene.com



MIRO1 (RHOT1) (NM_001288754) Human Tagged ORF Clone - RC239201

OTI Disclaimer: The molecular sequence of this clone aligns with the gene accession number as a point of

reference only. However, individual transcript sequences of the same gene can differ through naturally occurring variations (e.g. polymorphisms), each with its own valid existence. This clone is substantially in agreement with the reference, but a complete review of all prevailing

variants is recommended prior to use. More info

OTI Annotation: This clone was engineered to express the complete ORF with an expression tag. Expression

varies depending on the nature of the gene.

Components: The ORF clone is ion-exchange column purified and shipped in a 2D barcoded Matrix tube

containing 10ug of transfection-ready, dried plasmid DNA (reconstitute with 100 ul of water).

Reconstitution Method: 1. Centrifuge at 5,000xg for 5min.

2. Carefully open the tube and add 100ul of sterile water to dissolve the DNA.

3. Close the tube and incubate for 10 minutes at room temperature.

4. Briefly vortex the tube and then do a quick spin (less than 5000xg) to concentrate the liquid

at the bottom.

5. Store the suspended plasmid at -20°C. The DNA is stable for at least one year from date of

shipping when stored at -20°C.

RefSeq: <u>NM 001288754.1</u>, <u>NP 001275683.1</u>

 RefSeq Size:
 3236 bp

 RefSeq ORF:
 1953 bp

 Locus ID:
 55288

 UniProt ID:
 Q8IXI2

 Cytogenetics:
 17q11.2

Protein Families: Transmembrane

MW: 75.2 kDa

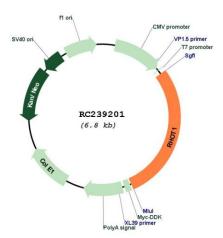
Gene Summary: Mitochondrial GTPase involved in mitochondrial trafficking. Probably involved in control of

anterograde transport of mitochondria and their subcellular distribution.[UniProtKB/Swiss-

Prot Function]



Product images:



Circular map for RC239201