

Product datasheet for RC236435

TPD52L1 (NM 001300994) Human Tagged ORF Clone

Product data:

Product Type: Expression Plasmids

Product Name: TPD52L1 (NM_001300994) Human Tagged ORF Clone

Tag:Myc-DDKSymbol:TPD52L1

Synonyms: D53; TPD53

Vector:pCMV6-Entry (PS100001)E. coli Selection:Kanamycin (25 ug/mL)

Cell Selection: Neomycin

ORF Nucleotide >RC236435 representing NM_001300994
Sequence: Red=Cloning site Blue=ORF Green=Tags(s)

ACGCGTACGCGGCCGCTCGAGCAGAAACTCATCTCAGAAGAGGATCTGGCAGCAAATGATATCCTGGATT

ACAAGGATGACGACGATAAGGTTTAA

Protein Sequence: >RC236435 representing NM_001300994

Red=Cloning site Green=Tags(s)

MEAQAQGLLETEPLQGTDEDAVASADFSSMLSEEEKEELKAELVQLEDEITTLRQVLSAKERHLVEIKQK LGMNLMNELKQNFSKSWHDMQTTTAYKKTHETLSHAGQKATAAFSNVGTAISKKFGDMRNSPTFKSFEER

VETTVTSLKTKVGGTNPNGGSFEEVLSSTAHASAQSLAGGSRRTKEEELQC

TRTRPLEQKLISEEDLAANDILDYKDDDDKV

Restriction Sites: Sgfl-Mlul



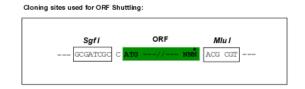
OriGene Technologies, Inc. 9620 Medical Center Drive, Ste 200

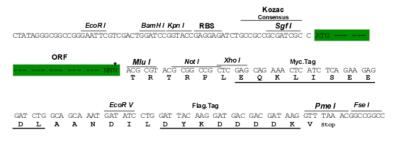
CN: techsupport@origene.cn

Rockville, MD 20850, US Phone: +1-888-267-4436 https://www.origene.com techsupport@origene.com EU: info-de@origene.com



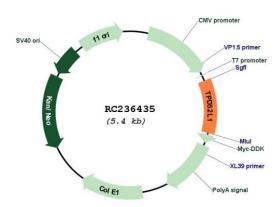
Cloning Scheme:





^{*} The last codon before the Stop codon of the ORF

Plasmid Map:



ACCN: NM_001300994

ORF Size: 573 bp

OTI Disclaimer: The molecular sequence of this clone aligns with the gene accession number as a point of

reference only. However, individual transcript sequences of the same gene can differ through naturally occurring variations (e.g. polymorphisms), each with its own valid existence. This clone is substantially in agreement with the reference, but a complete review of all prevailing

variants is recommended prior to use. More info

OTI Annotation: This clone was engineered to express the complete ORF with an expression tag. Expression

varies depending on the nature of the gene.

Components: The ORF clone is ion-exchange column purified and shipped in a 2D barcoded Matrix tube

containing 10ug of transfection-ready, dried plasmid DNA (reconstitute with 100 ul of water).





Reconstitution Method:

- 1. Centrifuge at 5,000xg for 5min.
- 2. Carefully open the tube and add 100ul of sterile water to dissolve the DNA.
- 3. Close the tube and incubate for 10 minutes at room temperature.
- 4. Briefly vortex the tube and then do a quick spin (less than 5000xg) to concentrate the liquid at the bottom.
- 5. Store the suspended plasmid at -20°C. The DNA is stable for at least one year from date of shipping when stored at -20°C.

RefSeq: <u>NM 001300994.3</u>

 RefSeq Size:
 1353 bp

 RefSeq ORF:
 576 bp

 Locus ID:
 7164

 Cytogenetics:
 6q22.31

 MW:
 21.4 kDa

Gene Summary: This gene encodes a member of a family of proteins that contain coiled-coil domains and may

form hetero- or homomers. The encoded protein is involved in cell proliferation and calcium

signaling. It also interacts with the mitogen-activated protein kinase kinase kinase 5

(MAP3K5/ASK1) and positively regulates MAP3K5-induced apoptosis. Multiple alternatively

spliced transcript variants have been observed. [provided by RefSeq, Jan 2016]