

Product datasheet for RC236060

PGAP3 (NM 001291733) Human Tagged ORF Clone

Product data:

Product Type: Expression Plasmids

Product Name: PGAP3 (NM_001291733) Human Tagged ORF Clone

Tag: Myc-DDK
Symbol: PGAP3

Synonyms: AGLA546; CAB2; hCOS16; PERLD1; PP1498

Vector:pCMV6-Entry (PS100001)E. coli Selection:Kanamycin (25 ug/mL)

Cell Selection: Neomycin

ORF Nucleotide >RC236060 representing NM_001291733
Sequence: Red=Cloning site Blue=ORF Green=Tags(s)

TTTTGTAATACGACTCACTATAGGGCGGCCGGGAATTCGTCGACTGGATCCGGTACCGAGGAGATCTGCC

GCCGCGATCGCC

ATGGCCGGCCTGGCGGCGCGGTTGGTCCTGCTAGCTGGGGCAGCGGCGCTGGCGAGCGGCTCCCAGGGCG
ACCGTGAGCCGGTGTACCGCGACTGCGTACTGCAGTGCGAAGAGCAGAACTGCTCTGGGGGCGCTCTGAA
TCACTTCCGCTCCCGCCAGCCAATCTACATGAGTCTAGCAGGCTGGACCTGTCGGGACCACTGTAAGTAT
GAGTGTATGTGGGTCACCGTTGGGCTCTACCTCCAGGAAGGTCACAAAGTGCCTCAGTTCCATGGCAAGT
GGCCCTTCTCCCGGTTCCTGTTCTTTCAAGAGCCGGCATCGGCCGTGGCCTCGTTTCTCAATGGCCTGGC
CAGCCTGGTGATGCTCTGCCGCTACCGCACCTTCGTGCCAGCCTCCCCCCATGTACCACACCTGTGTG
GCCTTCGCCTGGCTTTCTGGAAGA

ACGCGTACGCGGCCGCTCGAGCAGAAACTCATCTCAGAAGAGGATCTGGCAGCAAATGATATCCTGGATT

ACAAGGATGACGACGATAAGGTTTAA

Protein Sequence: >RC236060 representing NM_001291733

Red=Cloning site Green=Tags(s)

MAGLAARLVLLAGAAALASGSQGDREPVYRDCVLQCEEQNCSGGALNHFRSRQPIYMSLAGWTCRDDCKY ECMWVTVGLYLQEGHKVPQFHGKWPFSRFLFFQEPASAVASFLNGLASLVMLCRYRTFVPASSPMYHTCV

AFAWLSGR

TRTRPLEQKLISEEDLAANDILDYKDDDDK**V**

Restriction Sites: Sgfl-Mlul



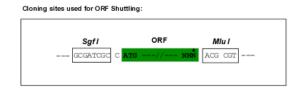
OriGene Technologies, Inc. 9620 Medical Center Drive, Ste 200

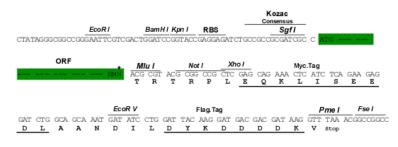
CN: techsupport@origene.cn

Rockville, MD 20850, US Phone: +1-888-267-4436 https://www.origene.com techsupport@origene.com EU: info-de@origene.com



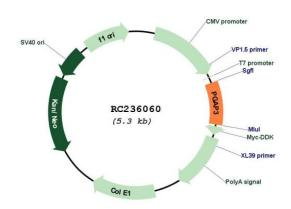
Cloning Scheme:





^{*} The last codon before the Stop codon of the ORF

Plasmid Map:



ACCN: NM_001291733

ORF Size: 444 bp

OTI Disclaimer: The molecular sequence of this clone aligns with the gene accession number as a point of

reference only. However, individual transcript sequences of the same gene can differ through naturally occurring variations (e.g. polymorphisms), each with its own valid existence. This clone is substantially in agreement with the reference, but a complete review of all prevailing

variants is recommended prior to use. More info

OTI Annotation: This clone was engineered to express the complete ORF with an expression tag. Expression

varies depending on the nature of the gene.



PGAP3 (NM_001291733) Human Tagged ORF Clone - RC236060

Components: The ORF clone is ion-exchange column purified and shipped in a 2D barcoded Matrix tube

containing 10ug of transfection-ready, dried plasmid DNA (reconstitute with 100 ul of water).

Reconstitution Method: 1. Centrifuge at 5,000xg for 5min.

2. Carefully open the tube and add 100ul of sterile water to dissolve the DNA.

3. Close the tube and incubate for 10 minutes at room temperature.

4. Briefly vortex the tube and then do a quick spin (less than 5000xg) to concentrate the liquid

at the bottom.

5. Store the suspended plasmid at -20°C. The DNA is stable for at least one year from date of

shipping when stored at -20°C.

RefSeq: <u>NM 001291733.1</u>, <u>NP 001278662.1</u>

 RefSeq Size:
 2254 bp

 RefSeq ORF:
 447 bp

 Locus ID:
 93210

 UniProt ID:
 Q96FM1

 Cytogenetics:
 17q12

Protein Families: Transmembrane

MW: 16.9 kDa

Gene Summary: This gene encodes a glycosylphosphatidylinositol (GPI)-specific phospholipase that primarily

localizes to the Golgi apparatus. This ubiquitously expressed gene is predicted to encode a seven-transmembrane protein that removes unsaturated fatty acids from the sn-2 position of GPI. The remodeling of the constituent fatty acids on GPI is thought to be important for the proper association between GPI-anchored proteins and lipid rafts. The tethering of proteins to plasma membranes via posttranslational GPI-anchoring is thought to play a role in protein

sorting and trafficking. Mutations in this gene cause an autosomal recessive form of

neurologic hyperphosphatasia with cognitive disability (HPMRS4). Alternative splicing results in multiple transcript variants encoding distinct isoforms. [provided by RefSeq, Jul 2017]