

Product datasheet for RC235583

https://www.origene.com techsupport@origene.com

EU: info-de@origene.com
CN: techsupport@origene.cn

Rockville, MD 20850, US Phone: +1-888-267-4436

OriGene Technologies, Inc. 9620 Medical Center Drive, Ste 200

CREM (NM_001267566) Human Tagged ORF Clone

Product data:

E. coli Selection:

Product Type: Expression Plasmids

Product Name: CREM (NM_001267566) Human Tagged ORF Clone

Kanamycin (25 ug/mL)

Tag: Myc-DDK

Symbol: CREM

Synonyms:CREM-2; hCREM-2; ICERVector:pCMV6-Entry (PS100001)

Cell Selection: Neomycin

ORF Nucleotide >RC235583 representing NM_001267566
Sequence: Red=Cloning site Blue=ORF Green=Tags(s)

TTTTGTAATACGACTCACTATAGGGCGGCCGGGAATTCGTCGACTGGATCCGGTACCGAGGAGATCTGCC

GCCGCGATCGCC

CTTTAAGTCTTCTC

ACGCGTACGCGGCCGCTCGAGCAGAAACTCATCTCAGAAGAGGATCTGGCAGCAAATGATATCCTGGATT

ACAAGGATGACGACGATAAGGTTTAA

Protein Sequence: >RC235583 representing NM_001267566

Red=Cloning site Green=Tags(s)

MVAAIAETDESAESEGVIDSHKRREILSRRPSYRKILNELSSDVPGVPKIEEERSEEEGTPPSIATMAVP

TSIYQTSTGQYSMYAAIRYDTVLALSLL

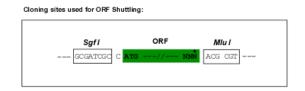
TRTRPLEQKLISEEDLAANDILDYKDDDDKV

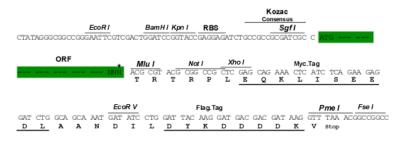
Restriction Sites: Sgfl-Mlul





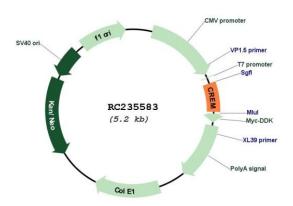
Cloning Scheme:





^{*} The last codon before the Stop codon of the ORF

Plasmid Map:



ACCN: NM_001267566

ORF Size: 294 bp

OTI Disclaimer: The molecular sequence of this clone aligns with the gene accession number as a point of

reference only. However, individual transcript sequences of the same gene can differ through naturally occurring variations (e.g. polymorphisms), each with its own valid existence. This clone is substantially in agreement with the reference, but a complete review of all prevailing

variants is recommended prior to use. More info



CREM (NM_001267566) Human Tagged ORF Clone - RC235583

OTI Annotation: This clone was engineered to express the complete ORF with an expression tag. Expression

varies depending on the nature of the gene.

Components: The ORF clone is ion-exchange column purified and shipped in a 2D barcoded Matrix tube

containing 10ug of transfection-ready, dried plasmid DNA (reconstitute with 100 ul of water).

Reconstitution Method: 1. Centrifuge at 5,000xg for 5min.

2. Carefully open the tube and add 100ul of sterile water to dissolve the DNA.

3. Close the tube and incubate for 10 minutes at room temperature.

4. Briefly vortex the tube and then do a quick spin (less than 5000xg) to concentrate the liquid

at the bottom.

5. Store the suspended plasmid at -20°C. The DNA is stable for at least one year from date of

shipping when stored at -20°C.

RefSeq: <u>NM 001267566.1</u>, <u>NP 001254495.1</u>

 RefSeq Size:
 948 bp

 RefSeq ORF:
 297 bp

 Locus ID:
 1390

 Cytogenetics:
 10p11.21

Protein Families: Druggable Genome, Transcription Factors

MW: 11.3 kDa

Gene Summary: This gene encodes a bZIP transcription factor that binds to the cAMP responsive element

found in many viral and cellular promoters. It is an important component of cAMP-mediated signal transduction during the spermatogenetic cycle, as well as other complex processes. Alternative promoter and translation initiation site usage allows this gene to exert spatial and temporal specificity to cAMP responsiveness. Multiple alternatively spliced transcript variants encoding several different isoforms have been found for this gene, with some of them

functioning as activators and some as repressors of transcription. [provided by RefSeq, Jul

2008]