

Product datasheet for RC234280

9620 Medical Center Drive, Ste 200 Rockville, MD 20850, US Phone: +1-888-267-4436 https://www.origene.com techsupport@origene.com EU: info-de@origene.com CN: techsupport@origene.cn

OriGene Technologies, Inc.

KAT5 (NM 001206833) Human Tagged ORF Clone

Product data:

Product Type: Expression Plasmids

Product Name: KAT5 (NM_001206833) Human Tagged ORF Clone

Tag: Myc-DDK

Symbol: KAT5

Synonyms: cPLA2; ESA1; HTATIP; HTATIP1; NEDFASB; PLIP; TIP; TIP60; ZC2HC5

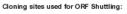
Mammalian Cell Neomycin

Selection:


Vector:pCMV6-Entry (PS100001)E. coli Selection:Kanamycin (25 ug/mL)

Restriction Sites: Sgfl-Mlul

Cloning Scheme:







^{*} The last codon before the Stop codon of the ORF

ACCN: NM_001206833

ORF Size: 1482 bp

KAT5 (NM_001206833) Human Tagged ORF Clone - RC234280

OTI Disclaimer: The molecular sequence of this clone aligns with the gene accession number as a point of

reference only. However, individual transcript sequences of the same gene can differ through naturally occurring variations (e.g. polymorphisms), each with its own valid existence. This clone is substantially in agreement with the reference, but a complete review of all prevailing

variants is recommended prior to use. More info

OTI Annotation: This clone was engineered to express the complete ORF with an expression tag. Expression

varies depending on the nature of the gene.

Components: The ORF clone is ion-exchange column purified and shipped in a 2D barcoded Matrix tube

containing 10ug of transfection-ready, dried plasmid DNA (reconstitute with 100 ul of water).

Reconstitution Method: 1. Centrifuge at 5,000xg for 5min.

2. Carefully open the tube and add 100ul of sterile water to dissolve the DNA.

3. Close the tube and incubate for 10 minutes at room temperature.

4. Briefly vortex the tube and then do a quick spin (less than 5000xg) to concentrate the liquid

at the bottom.

5. Store the suspended plasmid at -20°C. The DNA is stable for at least one year from date of

shipping when stored at -20°C.

RefSeq: <u>NM 001206833.2</u>

 RefSeq Size:
 2191 bp

 RefSeq ORF:
 1485 bp

 Locus ID:
 10524

 UniProt ID:
 092993

Protein Families: Druggable Genome, Transcription Factors

11q13.1

MW: 56.7 kDa

Cytogenetics:

Gene Summary: The protein encoded by this gene belongs to the MYST family of histone acetyl transferases

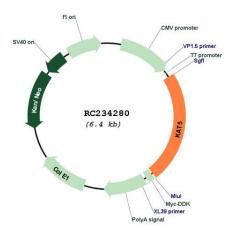
(HATs) and was originally isolated as an HIV-1 TAT-interactive protein. HATs play important roles in regulating chromatin remodeling, transcription and other nuclear processes by acetylating histone and nonhistone proteins. This protein is a histone acetylase that has a role

in DNA repair and apoptosis and is thought to play an important role in signal transduction. Alternative splicing of this gene results in multiple transcript variants. [provided by RefSeq, Jul

2008]



Product images:



Circular map for RC234280