

## **Product datasheet for RC233442**

## OriGene Technologies, Inc.

9620 Medical Center Drive, Ste 200 Rockville, MD 20850, US Phone: +1-888-267-4436 https://www.origene.com techsupport@origene.com EU: info-de@origene.com CN: techsupport@origene.cn

## Apoptosis repressor with CARD (NOL3) (NM 001276307) Human Tagged ORF Clone

**Product data:** 

**Product Type:** Expression Plasmids

Product Name: Apoptosis repressor with CARD (NOL3) (NM\_001276307) Human Tagged ORF Clone

Tag: Myc-DDK

Symbol: Apoptosis repressor with CARD

Synonyms: ARC; FCM; MYOCL1; MYP; NOP; NOP30

Mammalian Cell

Selection:

Neomycin

Vector:pCMV6-Entry (PS100001)E. coli Selection:Kanamycin (25 ug/mL)ORF Nucleotide>RC233442 ORF sequence

Sequence: Red=Cloning site Blue=ORF Green=Tags(s)

 ${\tt TTTTGTAATACGACTCACTATAGGGCGGCCGGGAATTCGTCGACTGGATCCGGTACCGAGGAGATCTGCC}$ 

GCCGCGATCGCC

**ACGCGT**ACGCGGCCGCTCGAGCAGAAACTCATCTCAGAAGAGGATCTGGCAGCAAATGATATCCTGGATT

ACAAGGATGACGACGATAAGGTTTAA

**Protein Sequence:** >RC233442 protein sequence

Red=Cloning site Green=Tags(s)

MGNAQERPSETIDRERKRLVETLQADSGLLLDALLARGVLTGPEYEALDALPDAERRVRRLLLLVQGKGE AACQELLRCAQRTAGAPDPAWDWQHVGPGYRDRSYDPPCPGHWTPEAPGSGTTCPGLPRASDPDEAGGPE GSEAVQSGTPEEPELEAEASKEAEPEPEPEPEPELEPEAEAEPEPELEPEPDFEERDESEDS

TRTRPLEQKLISEEDLAANDILDYKDDDDKV




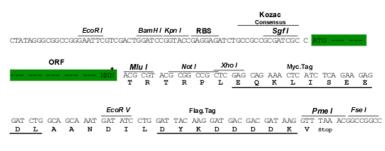
Chromatograms: <a href="https://cdn.origene.com/chromatograms/mk6146">https://cdn.origene.com/chromatograms/mk6146</a> d01.zip

**Restriction Sites:** 

Sgfl-Mlul

**Cloning Scheme:** 





<sup>\*</sup> The last codon before the Stop codon of the ORF

**ACCN:** NM 001276307

ORF Size: 624 bp

**OTI Disclaimer:** The molecular sequence of this clone aligns with the gene accession number as a point of

reference only. However, individual transcript sequences of the same gene can differ through naturally occurring variations (e.g. polymorphisms), each with its own valid existence. This clone is substantially in agreement with the reference, but a complete review of all prevailing

variants is recommended prior to use. More info

**OTI Annotation:** This clone was engineered to express the complete ORF with an expression tag. Expression

varies depending on the nature of the gene.

Components: The ORF clone is ion-exchange column purified and shipped in a 2D barcoded Matrix tube

containing 10ug of transfection-ready, dried plasmid DNA (reconstitute with 100 ul of water).

**Reconstitution Method:** 1. Centrifuge at 5,000xg for 5min.

2. Carefully open the tube and add 100ul of sterile water to dissolve the DNA.

3. Close the tube and incubate for 10 minutes at room temperature.

4. Briefly vortex the tube and then do a quick spin (less than 5000xg) to concentrate the liquid

at the bottom.

5. Store the suspended plasmid at -20°C. The DNA is stable for at least one year from date of

shipping when stored at -20°C.

**RefSeg:** NM 001276307.2

RefSeq Size: 1564 bp
RefSeq ORF: 627 bp
Locus ID: 8996



 UniProt ID:
 O60936

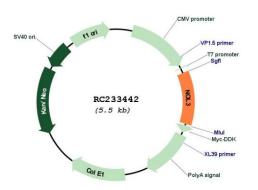
 Cytogenetics:
 16q22.1

 MW:
 22.6 kDa

**Gene Summary:** This gene encodes an anti-apoptotic protein that has been shown to down-regulate the

enzyme activities of caspase 2, caspase 8 and tumor protein p53. Multiple transcript variants encoding different isoforms have been found for this gene. [provided by RefSeq, Jun 2010]

## **Product images:**



Circular map for RC233442