

Product datasheet for RC233256

BID (NM 001244570) Human Tagged ORF Clone

Product data:

Product Type: Expression Plasmids

Product Name: BID (NM_001244570) Human Tagged ORF Clone

Tag: Myc-DDK

Symbol: BID

Synonyms: FP497

Mammalian Cell Neomycin

Selection:

Vector:pCMV6-Entry (PS100001)E. coli Selection:Kanamycin (25 ug/mL)

ORF Nucleotide >RC233256 representing NM_001244570
Sequence: Red=Cloning site Blue=ORF Green=Tags(s)

TTTTGTAATACGACTCACTATAGGGCGGCCGGGAATTCGTCGACTGGATCCGGTACCGAGGAGATCTGCC

GCCGCGATCGCC

ATGGACCGTAGCATCCCTCCGGGCCTGGTGAACGGCCTGGCCCTGCAGCTCAGGAACACCAGCCGGTCGGAGGAGGACCGGAACAGGGACCTGGCCACTGCCCTGGAGCAGCTGCTGCAGGCCTACCCTAGAGACATGGAGAAGGAGAAAGACCATGCTGGTGCTGGCCCTGCTGGCCAAGAAGGTGGCCAGTCACACGCCGTCCTTGCTCGCTGATGTCTTTCACACAACAACAGTGAATTTTATTAACCAGAAACCTACGCACCTACGTGAGGAGCTTAG

CCAGAAATGGGATGGAC

ACGCGTACGCGGCCGCTCGAGCAGAAACTCATCTCAGAAGAGGATCTGGCAGCAAATGATATCCTGGATT

ACAAGGATGACGACGATAAGGTTTAA

Protein Sequence: >RC233256 representing NM_001244570

Red=Cloning site Green=Tags(s)

MDRSIPPGLVNGLALQLRNTSRSEEDRNRDLATALEQLLQAYPRDMEKEKTMLVLALLLAKKVASHTPSL

LRDVFHTTVNFINQNLRTYVRSLARNGMD

TRTRPLEQKLISEEDLAANDILDYKDDDDKV

Restriction Sites: Sgfl-Mlul



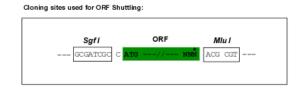
OriGene Technologies, Inc. 9620 Medical Center Drive, Ste 200

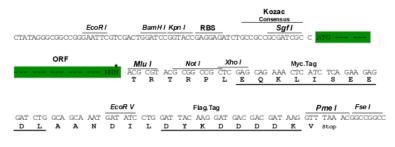
CN: techsupport@origene.cn

Rockville, MD 20850, US Phone: +1-888-267-4436 https://www.origene.com techsupport@origene.com EU: info-de@origene.com



Cloning Scheme:





^{*} The last codon before the Stop codon of the ORF

ACCN: NM 001244570

ORF Size: 297 bp

OTI Disclaimer: The molecular sequence of this clone aligns with the gene accession number as a point of

reference only. However, individual transcript sequences of the same gene can differ through naturally occurring variations (e.g. polymorphisms), each with its own valid existence. This clone is substantially in agreement with the reference, but a complete review of all prevailing

variants is recommended prior to use. More info

OTI Annotation: This clone was engineered to express the complete ORF with an expression tag. Expression

varies depending on the nature of the gene.

Components: The ORF clone is ion-exchange column purified and shipped in a 2D barcoded Matrix tube

containing 10ug of transfection-ready, dried plasmid DNA (reconstitute with 100 ul of water).

Reconstitution Method: 1. Centrifuge at 5,000xg for 5min.

2. Carefully open the tube and add 100ul of sterile water to dissolve the DNA.

3. Close the tube and incubate for 10 minutes at room temperature.

4. Briefly vortex the tube and then do a quick spin (less than 5000xg) to concentrate the liquid

at the bottom.

5. Store the suspended plasmid at -20°C. The DNA is stable for at least one year from date of

shipping when stored at -20°C.

RefSeq: <u>NM 001244570.1</u>, <u>NP 001231499.1</u>

RefSeq Size: 1936 bp RefSeq ORF: 300 bp



Locus ID: 637

 UniProt ID:
 P55957

 Cytogenetics:
 22q11.21

Protein Families: Druggable Genome

Protein Pathways: Alzheimer's disease, Amyotrophic lateral sclerosis (ALS), Apoptosis, Natural killer cell

mediated cytotoxicity, p53 signaling pathway, Pathways in cancer, Viral myocarditis

MW: 11.7 kDa

Gene Summary: This gene encodes a death agonist that heterodimerizes with either agonist BAX or antagonist

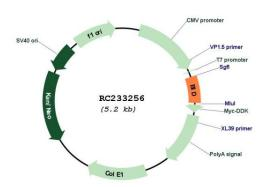
BCL2, and thus regulate apoptosis. The encoded protein is a member of the BCL-2 family of cell death regulators. It is a mediator of mitochondrial damage induced by caspase-8 (CASP8);

CASP8 cleaves this encoded protein, and the COOH-terminal part translocates to

mitochondria where it triggers cytochrome c release. Multiple alternatively spliced transcript

variants have been found. [provided by RefSeq, Aug 2020]

Product images:



Circular map for RC233256