

Product datasheet for RC231831

9620 Medical Center Drive, Ste 200 Rockville, MD 20850, US Phone: +1-888-267-4436 https://www.origene.com techsupport@origene.com EU: info-de@origene.com CN: techsupport@origene.cn

OriGene Technologies, Inc.

MGST2 (NM 001204366) Human Tagged ORF Clone

Product data:

Product Type: Expression Plasmids

Product Name: MGST2 (NM_001204366) Human Tagged ORF Clone

Tag: Myc-DDK Symbol: MGST2

Synonyms: GST2; MGST-II

Mammalian Cell Neomycin

Selection:

Vector:pCMV6-Entry (PS100001)E. coli Selection:Kanamycin (25 ug/mL)ORF Nucleotide>RC231831 ORF sequence

Sequence: Red=Cloning site Blue=ORF Green=Tags(s)

TTTTGTAATACGACTCACTATAGGGCGGCCGGGAATTCGTCGACTGGATCCGGTACCGAGGAGATCTGCC

GCCGCGATCGCC

ATGGCCGGGAACTCGATCCTGCTGCTGCTGCTGTCTCTATTCTCTCGGCCTGTCAGCAAAGTTATTTTGCTT
TGCAAGTTGGAAAGGCAAGATTAAAATACAAAGTTACGCCCCCAGCAGTCACTGGGTCACCAGAGTTTGA
GAGAGTATTTCGGGCACAACAAAACTGTGTGGAGTTTTATCCTATATTCATAATTACATTGTGGATGGCT
GGGTGGTATTTCAACCAAGTTTTTGCTACTTGTCTGGGTCTGGTGTACATATATGGCCGTCACCTATACT
TCTGGGGATATTCAGAAGCTGCTAAAAAAACGGATCACCGGTTTCCGACTGAGTCTGGGGATTTTGGCCTT
GTTGACCCTCCTAGGTGCCCTGGGAATTGCAAACAGCTTTCTGGATGAATATCTGGACCTCAATATTGCC
AAGAAACTGAGGCGGCAATTC

ACGCGTACGCGGCCGCTCGAGCAGAAACTCATCTCAGAAGAGGGATCTGGCAGCAAATGATATCCTGGATT

ACAAGGATGACGACGATAAGGTTTAA

Protein Sequence: >RC231831 protein sequence

Red=Cloning site Green=Tags(s)

MAGNSILLAAVSILSACQQSYFALQVGKARLKYKVTPPAVTGSPEFERVFRAQQNCVEFYPIFIITLWMA GWYFNQVFATCLGLVYIYGRHLYFWGYSEAAKKRITGFRLSLGILALLTLLGALGIANSFLDEYLDLNIA

KKLRRQF

TRTRPLEQKLISEEDLAANDILDYKDDDDKV

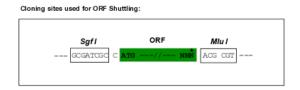
Chromatograms: https://cdn.origene.com/chromatograms/mk6064_e05.zip

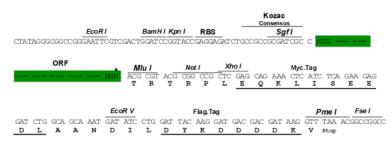




Restriction Sites: Sgfl-Mlul

Cloning Scheme:





^{*} The last codon before the Stop codon of the ORF

ACCN: NM 001204366

ORF Size: 441 bp

OTI Disclaimer: The molecular sequence of this clone aligns with the gene accession number as a point of

reference only. However, individual transcript sequences of the same gene can differ through naturally occurring variations (e.g. polymorphisms), each with its own valid existence. This clone is substantially in agreement with the reference, but a complete review of all prevailing

variants is recommended prior to use. More info

OTI Annotation: This clone was engineered to express the complete ORF with an expression tag. Expression

varies depending on the nature of the gene.

Components: The ORF clone is ion-exchange column purified and shipped in a 2D barcoded Matrix tube

containing 10ug of transfection-ready, dried plasmid DNA (reconstitute with 100 ul of water).

Reconstitution Method: 1. Centrifuge at 5,000xg for 5min.

2. Carefully open the tube and add 100ul of sterile water to dissolve the DNA.

3. Close the tube and incubate for 10 minutes at room temperature.

4. Briefly vortex the tube and then do a quick spin (less than 5000xg) to concentrate the liquid

at the bottom.

5. Store the suspended plasmid at -20°C. The DNA is stable for at least one year from date of

shipping when stored at -20°C.

RefSeq: <u>NM 001204366.1</u>, <u>NP 001191295.1</u>

RefSeq Size: 1278 bp RefSeq ORF: 444 bp Locus ID: 4258

MGST2 (NM_001204366) Human Tagged ORF Clone - RC231831

UniProt ID: Q99735

Cytogenetics: 4q31.1

Protein Families: Druggable Genome, Transmembrane

Protein Pathways: Drug metabolism - cytochrome P450, Glutathione metabolism, Metabolism of xenobiotics by

cytochrome P450

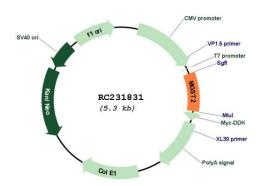
MW: 16.6 kDa

Gene Summary: The MAPEG (Membrane Associated Proteins in Eicosanoid and Glutathione metabolism)

family consists of six human proteins, several of which are involved in the production of leukotrienes and prostaglandin E, important mediators of inflammation. This gene encodes a protein which catalyzes the conjugation of leukotriene A4 and reduced glutathione to produce leukotriene C4. Alternatively spliced transcript variants encoding different isoforms

have been identified in this gene. [provided by RefSeq, Feb 2011]

Product images:



Circular map for RC231831