

# **Product datasheet for RC230925**

# CAMTA1 (NM 001195563) Human Tagged ORF Clone

## **Product data:**

**Product Type:** Expression Plasmids

**Product Name:** CAMTA1 (NM\_001195563) Human Tagged ORF Clone

Tag: Myc-DDK
Symbol: CAMTA1
Synonyms: CANPMR

Vector:pCMV6-Entry (PS100001)E. coli Selection:Kanamycin (25 ug/mL)

Cell Selection: Neomycin

ORF Nucleotide >RC230925 representing NM\_001195563
Sequence: Red=Cloning site Blue=ORF Green=Tags(s)

TTTTGTAATACGACTCACTATAGGGCGGCCGGGAATTCGTCGACTGGATCCGGTACCGAGGAGATCTGCC

GCCGCGATCGCC

ATGTGGCGCGCGGAGGGGAAATGGCTGCCGAAAACAAGCCGGAAGAGCGTTTCCCAAAGTGTATTCTGCGGAACTAGCACCTACTGTGTTCTCAACACCGTGCCACCTATAGAAGATGATCATGGGAACAGCAATAGTAGTCATGTAAAAAATCTTTTTTACCGAAAAAGCTGCTTGAATGTCTGCCGAAATGTTCAAGTTTACCAAAAAGAG

AGGCACCGCTGGAACACTAATGAGAGATCA

**ACGCGT**ACGCGGCCGCTCGAGCAGAAACTCATCTCAGAAGAGGGATCTGGCAGCAAATGATATCCTGGATT

ACAAGGATGACGACGATAAGGTTTAA

Protein Sequence: >RC230925 representing NM\_001195563

Red=Cloning site Green=Tags(s)

MWRAEGKWLPKTSRKSVSQSVFCGTSTYCVLNTVPPIEDDHGNSNSSHVKIFLPKKLLECLPKCSSLPKE

RHRWNTNERS

TRTRPLEQKLISEEDLAANDILDYKDDDDKV

**Restriction Sites:** Sgfl-Mlul



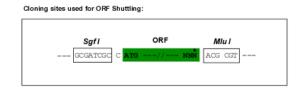
**OriGene Technologies, Inc.** 9620 Medical Center Drive, Ste 200

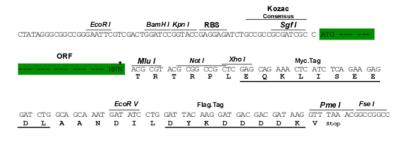
CN: techsupport@origene.cn

Rockville, MD 20850, US Phone: +1-888-267-4436 https://www.origene.com techsupport@origene.com EU: info-de@origene.com



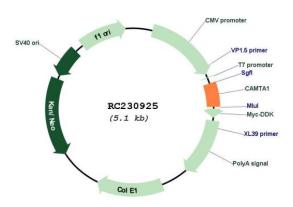
#### **Cloning Scheme:**





<sup>\*</sup> The last codon before the Stop codon of the ORF

# Plasmid Map:



**ACCN:** NM\_001195563

ORF Size: 240 bp

**OTI Disclaimer:** The molecular sequence of this clone aligns with the gene accession number as a point of

reference only. However, individual transcript sequences of the same gene can differ through naturally occurring variations (e.g. polymorphisms), each with its own valid existence. This clone is substantially in agreement with the reference, but a complete review of all prevailing

variants is recommended prior to use. More info



## CAMTA1 (NM\_001195563) Human Tagged ORF Clone - RC230925

**OTI Annotation:** This clone was engineered to express the complete ORF with an expression tag. Expression

varies depending on the nature of the gene.

**Components:** The ORF clone is ion-exchange column purified and shipped in a 2D barcoded Matrix tube

containing 10ug of transfection-ready, dried plasmid DNA (reconstitute with 100 ul of water).

**Reconstitution Method:** 1. Centrifuge at 5,000xg for 5min.

2. Carefully open the tube and add 100ul of sterile water to dissolve the DNA.

3. Close the tube and incubate for 10 minutes at room temperature.

4. Briefly vortex the tube and then do a quick spin (less than 5000xg) to concentrate the liquid

at the bottom.

5. Store the suspended plasmid at -20°C. The DNA is stable for at least one year from date of

shipping when stored at -20°C.

**RefSeq:** <u>NM 001195563.2</u>

 RefSeq ORF:
 243 bp

 Locus ID:
 23261

 UniProt ID:
 Q9Y6Y1

**Cytogenetics:** 1p36.31-p36.23

**Protein Families:** Transcription Factors

**MW:** 9.6 kDa

**Gene Summary:** The protein encoded by this gene contains a CG1 DNA-binding domain, a transcription factor

immunoglobulin domain, ankyrin repeats, and calmodulin-binding IQ motifs. The encoded protein is thought to be a transcription factor and may be a tumor suppressor. However, a translocation event is sometimes observed between this gene and the WWTR1 gene, with the resulting WWTR1-CAMTA1 oncoprotein leading to epithelioid hemangioendothelioma, a

malignant vascular cancer. [provided by RefSeq, Mar 2017]