

Product datasheet for RC230635L3

OriGene Technologies, Inc.

9620 Medical Center Drive, Ste 200 Rockville, MD 20850, US Phone: +1-888-267-4436 https://www.origene.com techsupport@origene.com EU: info-de@origene.com CN: techsupport@origene.cn

GRIP1 (NM_001178074) Human Tagged Lenti ORF Clone

Product data:

Product Type: Expression Plasmids

Product Name: GRIP1 (NM_001178074) Human Tagged Lenti ORF Clone

Tag: Myc-DDK

Symbol: GRIP1

Synonyms: FRASRS3; GRIP

Mammalian Cell Puromycin

Selection:

Vector: pLenti-C-Myc-DDK-P2A-Puro (PS100092)

Sgfl-Mlul


E. coli Selection: Chloramphenicol (34 ug/mL)

ORF Nucleotide The ORF insert of this clone is exactly the same as(RC230635).

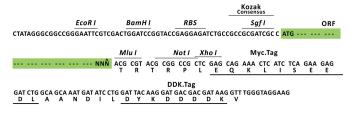
Sequence:

Restriction Sites:

Cloning Scheme:







st The last codon before the Stop codon of the ORF.

ACCN: NM_001178074

ORF Size: 3183 bp



GRIP1 (NM_001178074) Human Tagged Lenti ORF Clone - RC230635L3

OTI Disclaimer: The molecular sequence of this clone aligns with the gene accession number as a point of

reference only. However, individual transcript sequences of the same gene can differ through naturally occurring variations (e.g. polymorphisms), each with its own valid existence. This clone is substantially in agreement with the reference, but a complete review of all prevailing

variants is recommended prior to use. More info

OTI Annotation: This clone was engineered to express the complete ORF with an expression tag. Expression

varies depending on the nature of the gene.

Components: The ORF clone is ion-exchange column purified and shipped in a 2D barcoded Matrix tube

containing 10ug of transfection-ready, dried plasmid DNA (reconstitute with 100 ul of water).

Reconstitution Method: 1. Centrifuge at 5,000xg for 5min.

2. Carefully open the tube and add 100ul of sterile water to dissolve the DNA.

3. Close the tube and incubate for 10 minutes at room temperature.

4. Briefly vortex the tube and then do a quick spin (less than 5000xg) to concentrate the liquid

at the bottom.

5. Store the suspended plasmid at -20°C. The DNA is stable for at least one year from date of

shipping when stored at -20°C.

RefSeq: <u>NM 001178074.1</u>

 RefSeq ORF:
 3186 bp

 Locus ID:
 23426

 UniProt ID:
 Q9Y3R0

 Cytogenetics:
 12q14.3

Protein Families: Druggable Genome

MW: 115 kDa

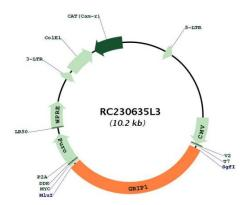
Gene Summary: This gene encodes a member of the glutamate receptor interacting protein family. The

encoded scaffold protein binds to and mediates the trafficking and membrane organization of a number of transmembrane proteins. Alternatively spliced transcript variants encoding

different isoforms have been described. [provided by RefSeq, May 2010]



Product images:



Circular map for RC230635L3