

Product datasheet for RC230079L4

OriGene Technologies, Inc.

9620 Medical Center Drive, Ste 200 Rockville, MD 20850, US Phone: +1-888-267-4436 https://www.origene.com techsupport@origene.com EU: info-de@origene.com CN: techsupport@origene.cn

Repulsive Guidance Molecule A (RGMA) (NM 001166286) Human Tagged Lenti ORF Clone

Product data:

Product Type: Expression Plasmids

Product Name: Repulsive Guidance Molecule A (RGMA) (NM_001166286) Human Tagged Lenti ORF Clone

Tag: mGFP

Symbol: Repulsive Guidance Molecule A

Synonyms: RGM

Mammalian Cell Puromycin

Selection:

Vector: pLenti-C-mGFP-P2A-Puro (PS100093)

E. coli Selection: Chloramphenicol (34 ug/mL)

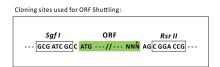
ORF Nucleotide The ORF insert of the

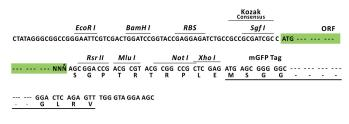
Sequence:

The ORF insert of this clone is exactly the same as(RC230079).

Restriction Sites: Sgfl-Rsrll

Cloning Scheme:





^{*} The last codon before the Stop codon of the ORF.

ACCN: NM_001166286

ORF Size: 1302 bp





Repulsive Guidance Molecule A (RGMA) (NM_001166286) Human Tagged Lenti ORF Clone - RC230079L4

OTI Disclaimer: The molecular sequence of this clone aligns with the gene accession number as a point of

reference only. However, individual transcript sequences of the same gene can differ through naturally occurring variations (e.g. polymorphisms), each with its own valid existence. This clone is substantially in agreement with the reference, but a complete review of all prevailing

variants is recommended prior to use. More info

OTI Annotation: This clone was engineered to express the complete ORF with an expression tag. Expression

varies depending on the nature of the gene.

Components: The ORF clone is ion-exchange column purified and shipped in a 2D barcoded Matrix tube

containing 10ug of transfection-ready, dried plasmid DNA (reconstitute with 100 ul of water).

Reconstitution Method: 1. Centrifuge at 5,000xg for 5min.

2. Carefully open the tube and add 100ul of sterile water to dissolve the DNA.

3. Close the tube and incubate for 10 minutes at room temperature.

4. Briefly vortex the tube and then do a quick spin (less than 5000xg) to concentrate the liquid

at the bottom.

5. Store the suspended plasmid at -20°C. The DNA is stable for at least one year from date of

shipping when stored at -20°C.

RefSeq: <u>NM 001166286.1, NP 001159758.1</u>

15q26.1

 RefSeq ORF:
 1305 bp

 Locus ID:
 56963

 UniProt ID:
 Q96B86

MW: 48 kDa

Cytogenetics:

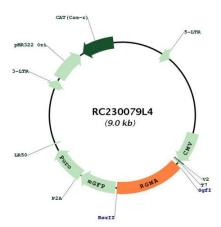
Gene Summary: This gene encodes a member of the repulsive guidance molecule family. The encoded protein

is a glycosylphosphatidylinositol-anchored glycoprotein that functions as an axon guidance protein in the developing and adult central nervous system. This protein may also function as a tumor suppressor in some cancers. Alternate splicing results in multiple transcript variants.

[provided by RefSeq, Oct 2009]



Product images:



Circular map for RC230079L4