

Product datasheet for RC229526L3

OriGene Technologies, Inc.

9620 Medical Center Drive, Ste 200 Rockville, MD 20850, US Phone: +1-888-267-4436 https://www.origene.com techsupport@origene.com EU: info-de@origene.com CN: techsupport@origene.cn

Diazepam Binding Inhibitor (DBI) (NM_001178043) Human Tagged Lenti ORF Clone

Product data:

Product Type: Expression Plasmids

Product Name: Diazepam Binding Inhibitor (DBI) (NM_001178043) Human Tagged Lenti ORF Clone

Tag: Myc-DDK

Symbol: Diazepam Binding Inhibitor

Synonyms: ACBD1; ACBP; CCK-RP; EP

Mammalian Cell

Selection:

Puromycin

Vector: pLenti-C-Myc-DDK-P2A-Puro (PS100092)

E. coli Selection: Chloramphenicol (34 ug/mL)


ORF Nucleotide The ORF

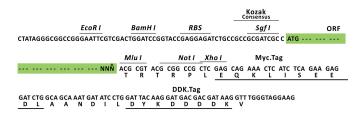
Sequence:

The ORF insert of this clone is exactly the same as(RC229526).

Restriction Sites: Sgfl-Mlul

Cloning Scheme:





^{*} The last codon before the Stop codon of the ORF.

ACCN: NM_001178043

ORF Size: 291 bp



Diazepam Binding Inhibitor (DBI) (NM_001178043) Human Tagged Lenti ORF Clone - RC229526L3

OTI Disclaimer: The molecular sequence of this clone aligns with the gene accession number as a point of

reference only. However, individual transcript sequences of the same gene can differ through naturally occurring variations (e.g. polymorphisms), each with its own valid existence. This clone is substantially in agreement with the reference, but a complete review of all prevailing

variants is recommended prior to use. More info

OTI Annotation: This clone was engineered to express the complete ORF with an expression tag. Expression

varies depending on the nature of the gene.

Components: The ORF clone is ion-exchange column purified and shipped in a 2D barcoded Matrix tube

containing 10ug of transfection-ready, dried plasmid DNA (reconstitute with 100 ul of water).

Reconstitution Method: 1. Centrifuge at 5,000xg for 5min.

2. Carefully open the tube and add 100ul of sterile water to dissolve the DNA.

3. Close the tube and incubate for 10 minutes at room temperature.

4. Briefly vortex the tube and then do a quick spin (less than 5000xg) to concentrate the liquid

at the bottom.

5. Store the suspended plasmid at -20°C. The DNA is stable for at least one year from date of

shipping when stored at -20°C.

RefSeq: <u>NM 001178043.1</u>

RefSeq ORF: 294 bp Locus ID: 1622 Cytogenetics: 2q14.2

Protein Families: Druggable Genome

Protein Pathways: PPAR signaling pathway

MW: 11.6 kDa

Gene Summary: This gene encodes diazepam binding inhibitor, a protein that is regulated by hormones and is

involved in lipid metabolism and the displacement of beta-carbolines and benzodiazepines, which modulate signal transduction at type A gamma-aminobutyric acid receptors located in brain synapses. The protein is conserved from yeast to mammals, with the most highly conserved domain consisting of seven contiguous residues that constitute the hydrophobic binding site for medium- and long-chain acyl-Coenzyme A esters. Diazepam binding inhibitor

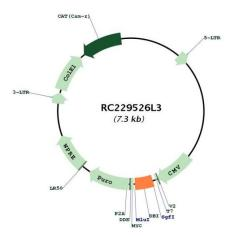
is also known to mediate the feedback regulation of pancreatic secretion and the

postprandial release of cholecystokinin, in addition to its role as a mediator in corticotropindependent adrenal steroidogenesis. Three pseudogenes located on chromosomes 6, 8 and 16 have been identified. Multiple transcript variants encoding different isoforms have been

described for this gene. [provided by RefSeq, Jul 2008]



Product images:



Circular map for RC229526L3