

Product datasheet for RC229412L4

9620 Medical Center Drive, Ste 200 Rockville, MD 20850, US Phone: +1-888-267-4436 https://www.origene.com techsupport@origene.com EU: info-de@origene.com CN: techsupport@origene.cn

OriGene Technologies, Inc.

SORCS2 (NM_020777) Human Tagged Lenti ORF Clone

Product data:

Product Type: Expression Plasmids

Product Name: SORCS2 (NM_020777) Human Tagged Lenti ORF Clone

Tag: mGFP

Symbol: SORCS2

Mammalian Cell Selection:

Puromycin

Vector: pLenti-C-mGFP-P2A-Puro (PS100093)

E. coli Selection: Chloramphenicol (34 ug/mL)

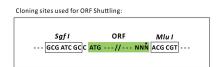
ORF Nucleotide

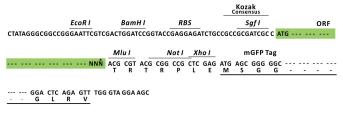
The ORF insert of this clone is exactly the same as(RC229412).

Sequence:

Restriction Sites: Sgfl-Mlul

Cloning Scheme:





* The last codon before the Stop codon of the ORF.

ACCN: NM_020777

ORF Size: 3477 bp



SORCS2 (NM_020777) Human Tagged Lenti ORF Clone - RC229412L4

OTI Disclaimer: The molecular sequence of this clone aligns with the gene accession number as a point of

reference only. However, individual transcript sequences of the same gene can differ through naturally occurring variations (e.g. polymorphisms), each with its own valid existence. This clone is substantially in agreement with the reference, but a complete review of all prevailing

variants is recommended prior to use. More info

OTI Annotation: This clone was engineered to express the complete ORF with an expression tag. Expression

varies depending on the nature of the gene.

Components: The ORF clone is ion-exchange column purified and shipped in a 2D barcoded Matrix tube

containing 10ug of transfection-ready, dried plasmid DNA (reconstitute with 100 ul of water).

Reconstitution Method: 1. Centrifuge at 5,000xg for 5min.

2. Carefully open the tube and add 100ul of sterile water to dissolve the DNA.

3. Close the tube and incubate for 10 minutes at room temperature.

4. Briefly vortex the tube and then do a quick spin (less than 5000xg) to concentrate the liquid

at the bottom.

5. Store the suspended plasmid at -20°C. The DNA is stable for at least one year from date of

shipping when stored at -20°C.

RefSeq: <u>NM 020777.2</u>

 RefSeq ORF:
 3480 bp

 Locus ID:
 57537

 UniProt ID:
 Q96PQ0

 Cytogenetics:
 4p16.1

Protein Families: Druggable Genome, Transmembrane

MW: 128 kDa

Gene Summary: This gene encodes one family member of vacuolar protein sorting 10 (VPS10) domain-

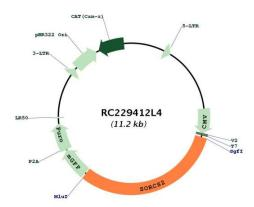
containing receptor proteins. The VPS10 domain name comes from the yeast

carboxypeptidase Y sorting receptor Vps10 protein. Members of this gene family are large with many exons but the CDS lengths are usually less than 3700 nt. Very large introns typically separate the exons encoding the VPS10 domain; the remaining exons are separated by much smaller-sized introns. These genes are strongly expressed in the central nervous system.

[provided by RefSeg, Jul 2008]



Product images:



Circular map for RC229412L4