

Product datasheet for RC229181

Neuro D4 (DPF1) (NM 004647) Human Tagged ORF Clone

Product data:

Product Type: Expression Plasmids

Product Name: Neuro D4 (DPF1) (NM_004647) Human Tagged ORF Clone

Tag: Myc-DDK
Symbol: Neuro D4

Synonyms: BAF45b; NEUD4; neuro-d4

Mammalian Cell Neomycin

Selection:

Vector: pCMV6-Entry (PS100001)

E. coli Selection: Kanamycin (25 ug/mL)

ORF Nucleotide >RC229181 representing NM_004647

Sequence: Red=Cloning site Blue=ORF Green=Tags(s)

 ${\tt TTTTGTAATACGACTCACTATAGGGCGGCCGGGAATTCGTCGACTGGATCCGGTACCGAGGAGATCTGCC}$

GCCGCGATCGCC

CGGGGAGCAAGATGGCCACTGTCATCCCTGGCCCCCTGAGCCTAGGCGAGGACTTCTACCGCGAGGCCAT CGAGCACTGCCGCAGTTACAACGCGCGCCTGTGCGCCGAGCCGAGCCTGCGACTGCCCTTCCTCGACTCG CGGGACAGATTTACACGTACCCCGCCCGCTGTTGGAGGAAGAAACGGAGACTCAACATCCTGGAGGACCC CAGACTCAGGCCCTGCGAGTACAAGATCGACTGTGAAGCACCCCTGAAGAAGGAGGGTGGCCTCCCGGAA GGGCCGGTCCTCGAGGCTCTACTGTGTGCAGAGACGGGGGAGAAGAAGATTGAGCTGAAGGAGGAGGAGAGA CCATTATGGACTGTCAGAAACAGCAGTTGCTGGAGTTTCCGCATGACCTCGAGGTGGAAGACTTGGAGGA TGACATTCCCAGGAGGAAGAACAGGGCCAAAGGAAAGGCATATGGCATCGGGGGTCTCCGGAAACGCCAG GACACCGCTTCCCTGGAGGACCGAGACAAGCCGTATGTCTGTGATAAGTTTTACAAAGAATTGGCCTGGG TCCCTGAGGCACAAAGGAAACACACAGCCAAGAAGGCGCCCGACGGCACTGTCATCCCCAACGGCTACTG TGACTTCTGCCTGGGGGGCTCCAAGAAGACGGGGTGTCCCGAGGACCTCATCTCCTGTGCGGACTGTGGG CGATCAGGACACCCCTCGTGTTTACAATTCACGGTGAACATGACGGCAGCCGTGCGGACCTACCGCTGGC AGTGCATCGAGTGCAAATCCTGCAGCCTGTGCGGAACCTCCGAGAACGACGGTGCCAGCTGGGCGGGTCT CACCCCCAGGACCAGCTGCTGTTTTGTGATGACTGCGATCGGGGTTACCACATGTACTGCCTGAGTCCC CCCATGGCGGAGCCCCCGGAAGGGAGCTGGAGCTGTCACCTCTGTCTCCGGCACCTGAAGGAAAAGGCTT CTGCTTACATCACCCTCACC

ACGCGTACGCGGCCGCTCGAGCAGAAACTCATCTCAGAAGAGGATCTGGCAGCAAATGATATCCTGGATTACAAGGATGACGACGATAAGGTTTAA



OriGene Technologies, Inc. 9620 Medical Center Drive, Ste 200

CN: techsupport@origene.cn

Rockville, MD 20850, US Phone: +1-888-267-4436 https://www.origene.com techsupport@origene.com EU: info-de@origene.com



Protein Sequence: >RC229181 representing NM_004647

Red=Cloning site Green=Tags(s)

MGGLSARPTAGRTDPAGTCWGQDPGSKMATVIPGPLSLGEDFYREAIEHCRSYNARLCAERSLRLPFLDS QTGVAQNNCYIWMEKTHRGPGLAPGQIYTYPARCWRKKRRLNILEDPRLRPCEYKIDCEAPLKKEGGLPE GPVLEALLCAETGEKKIELKEEETIMDCQKQQLLEFPHDLEVEDLEDDIPRRKNRAKGKAYGIGGLRKRQ DTASLEDRDKPYVCDKFYKELAWVPEAQRKHTAKKAPDGTVIPNGYCDFCLGGSKKTGCPEDLISCADCG RSGHPSCLQFTVNMTAAVRTYRWQCIECKSCSLCGTSENDGASWAGLTPQDQLLFCDDCDRGYHMYCLSP PMAEPPEGSWSCHLCLRHLKEKASAYITLT

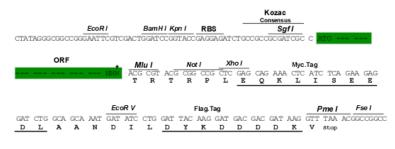
TRTRPLEQKLISEEDLAANDILDYKDDDDKV

Chromatograms: https://cdn.origene.com/chromatograms/mk8056 a12.zip

Restriction Sites: Sgfl-Mlul

Cloning Scheme:





^{*} The last codon before the Stop codon of the ORF

ACCN: NM 004647

ORF Size: 1140 bp

OTI Disclaimer: The molecular sequence of this clone aligns with the gene accession number as a point of

reference only. However, individual transcript sequences of the same gene can differ through naturally occurring variations (e.g. polymorphisms), each with its own valid existence. This clone is substantially in agreement with the reference, but a complete review of all prevailing

variants is recommended prior to use. More info

OTI Annotation: This clone was engineered to express the complete ORF with an expression tag. Expression

varies depending on the nature of the gene.

Components: The ORF clone is ion-exchange column purified and shipped in a 2D barcoded Matrix tube

containing 10ug of transfection-ready, dried plasmid DNA (reconstitute with 100 ul of water).



Reconstitution Method:

- 1. Centrifuge at 5,000xg for 5min.
- 2. Carefully open the tube and add 100ul of sterile water to dissolve the DNA.
- 3. Close the tube and incubate for 10 minutes at room temperature.
- 4. Briefly vortex the tube and then do a quick spin (less than 5000xg) to concentrate the liquid at the bottom.
- 5. Store the suspended plasmid at -20°C. The DNA is stable for at least one year from date of shipping when stored at -20°C.

RefSeq: <u>NM 004647.3</u>, <u>NP 004638.2</u>

RefSeq ORF: 1062 bp
Locus ID: 8193
UniProt ID: Q92782
Cytogenetics: 19q13.2
Domains: PHD

Protein Families: Druggable Genome, Transcription Factors

MW: 42.3 kDa

Gene Summary: May have an important role in developing neurons by participating in regulation of cell

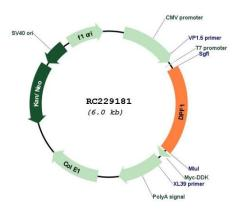
survival, possibly as a neurospecific transcription factor. Belongs to the neuron-specific chromatin remodeling complex (nBAF complex). During neural development a switch from a stem/progenitor to a post-mitotic chromatin remodeling mechanism occurs as neurons exit the cell cycle and become committed to their adult state. The transition from proliferating neural stem/progenitor cells to post-mitotic neurons requires a switch in subunit composition of the npBAF and nBAF complexes. As neural progenitors exit mitosis and differentiate into neurons, npBAF complexes which contain ACTL6A/BAF53A and PHF10/BAF45A, are exchanged for homologous alternative ACTL6B/BAF53B and DPF1/BAF45B or DPF3/BAF45C

subunits in neuron-specific complexes (nBAF). The npBAF complex is essential for the self-renewal/proliferative capacity of the multipotent neural stem cells. The nBAF complex along with CREST plays a role regulating the activity of genes essential for dendrite growth (By

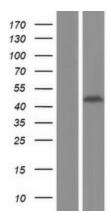
similarity).[UniProtKB/Swiss-Prot Function]



Product images:



Circular map for RC229181



Western blot validation of overexpression lysate (Cat# [LY432205]) using anti-DDK antibody (Cat# [TA50011-100]). Left: Cell lysates from untransfected HEK293T cells; Right: Cell lysates from HEK293T cells transfected with RC229181 using transfection reagent MegaTran 2.0 (Cat# [TT210002]).