

Product datasheet for RC228620L4

OriGene Technologies, Inc.

9620 Medical Center Drive, Ste 200 Rockville, MD 20850, US Phone: +1-888-267-4436 https://www.origene.com techsupport@origene.com EU: info-de@origene.com CN: techsupport@origene.cn

NIR1 (PITPNM3) (NM_001165966) Human Tagged Lenti ORF Clone

Product data:

Product Type: Expression Plasmids

Product Name: NIR1 (PITPNM3) (NM_001165966) Human Tagged Lenti ORF Clone

Tag: mGFP Symbol: NIR1

Synonyms: ACKR6; CORD5; NIR1; RDGBA3

Mammalian Cell Puromycin

Selection:

Vector: pLenti-C-mGFP-P2A-Puro (PS100093)


E. coli Selection: Chloramphenicol (34 ug/mL)

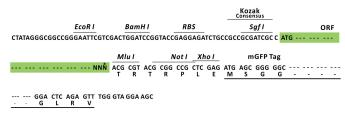
ORF Nucleotide The ORF insert of this clone is exactly the same as(RC228620).

Sequence:

iction Sites: Sgfl-Mlul

Restriction Sites: Cloning Scheme:





^{*} The last codon before the Stop codon of the ORF

ACCN: NM_001165966

ORF Size: 2814 bp





NIR1 (PITPNM3) (NM_001165966) Human Tagged Lenti ORF Clone - RC228620L4

OTI Disclaimer: The molecular sequence of this clone aligns with the gene accession number as a point of

reference only. However, individual transcript sequences of the same gene can differ through naturally occurring variations (e.g. polymorphisms), each with its own valid existence. This clone is substantially in agreement with the reference, but a complete review of all prevailing

variants is recommended prior to use. More info

OTI Annotation: This clone was engineered to express the complete ORF with an expression tag. Expression

varies depending on the nature of the gene.

Components: The ORF clone is ion-exchange column purified and shipped in a 2D barcoded Matrix tube

containing 10ug of transfection-ready, dried plasmid DNA (reconstitute with 100 ul of water).

Reconstitution Method: 1. Centrifuge at 5,000xg for 5min.

2. Carefully open the tube and add 100ul of sterile water to dissolve the DNA.

3. Close the tube and incubate for 10 minutes at room temperature.

4. Briefly vortex the tube and then do a quick spin (less than 5000xg) to concentrate the liquid

at the bottom.

5. Store the suspended plasmid at -20°C. The DNA is stable for at least one year from date of

shipping when stored at -20°C.

RefSeq: <u>NM 001165966.1</u>

RefSeq ORF: 2817 bp **Locus ID:** 83394

Cytogenetics: 17p13.2-p13.1

Protein Families: Druggable Genome

MW: 102.5 kDa

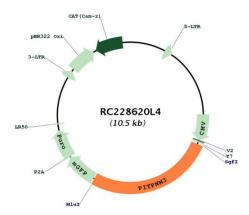
Gene Summary: This gene encodes a member of a family of membrane-associated phosphatidylinositol

transfer domain-containing proteins. The calcium-binding protein has phosphatidylinositol (PI) transfer activity and interacts with the protein tyrosine kinase PTK2B (also known as PYK2). The protein is homologous to a Drosophila protein that is implicated in the visual transduction pathway in flies. Mutations in this gene result in autosomal dominant cone dystrophy. Multiple transcript variants encoding different isoforms have been found for this

gene.[provided by RefSeq, Sep 2009]



Product images:



Circular map for RC228620L4