

## **Product datasheet for RC228069**

# LYRM4 (NM 001164840) Human Tagged ORF Clone

**Product data:** 

**Product Type:** Expression Plasmids

Product Name: LYRM4 (NM\_001164840) Human Tagged ORF Clone

Tag: Myc-DDK Symbol: LYRM4

Synonyms: C6orf149; CGI-203; COXPD19; ISD11

Vector:pCMV6-Entry (PS100001)E. coli Selection:Kanamycin (25 ug/mL)

Cell Selection: Neomycin

ORF Nucleotide >RC228069 representing NM\_001164840
Sequence: Red=Cloning site Blue=ORF Green=Tags(s)

TTTTGTAATACGACTCACTATAGGGCGGCCGGGAATTCGTCGACTGGATCCGGTACCGAGGAGATCTGCC

GCCGCGATCGCC

TAATTTTTGTATTCTTAGTAGAGATGTGATTTCACTGTAT

**ACGCGT**ACGCGGCCGCTCGAGCAGAAACTCATCTCAGAAGAGGATCTGGCAGCAAATGATATCCTGGATT

ACAAGGATGACGACGATAAGGTTTAA

Protein Sequence: >RC228069 representing NM\_001164840

Red=Cloning site Green=Tags(s)

MAASSRAQVLSLYRAMLRESKRFSAYNYRTYAVRRIRDAFRENKNVKDPVEIQTLVNKAKRDLGVIRRQM

DSHSVAQAGVHWNDLSSLQPLPPWFKQFSCLSLPSSWDYRRTPPRLANFCILSRDVISLY

**TRTRPL**EQKLISEEDLAANDILDYKDDDDK**V** 

**Restriction Sites:** Sgfl-Mlul



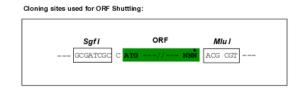
**OriGene Technologies, Inc.** 9620 Medical Center Drive, Ste 200

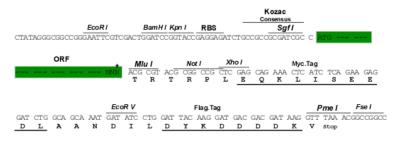
CN: techsupport@origene.cn

Rockville, MD 20850, US Phone: +1-888-267-4436 https://www.origene.com techsupport@origene.com EU: info-de@origene.com



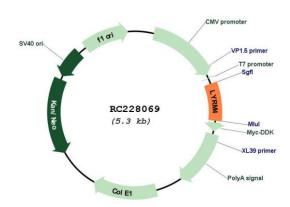
#### **Cloning Scheme:**





<sup>\*</sup> The last codon before the Stop codon of the ORF

#### Plasmid Map:



**ACCN:** NM\_001164840

ORF Size: 390 bp

**OTI Disclaimer:** The molecular sequence of this clone aligns with the gene accession number as a point of

reference only. However, individual transcript sequences of the same gene can differ through naturally occurring variations (e.g. polymorphisms), each with its own valid existence. This clone is substantially in agreement with the reference, but a complete review of all prevailing

variants is recommended prior to use. More info



### LYRM4 (NM\_001164840) Human Tagged ORF Clone - RC228069

OTI Annotation: This clone was engineered to express the complete ORF with an expression tag. Expression

varies depending on the nature of the gene.

**Components:** The ORF clone is ion-exchange column purified and shipped in a 2D barcoded Matrix tube

containing 10ug of transfection-ready, dried plasmid DNA (reconstitute with 100 ul of water).

**Reconstitution Method:** 1. Centrifuge at 5,000xg for 5min.

2. Carefully open the tube and add 100ul of sterile water to dissolve the DNA.

3. Close the tube and incubate for 10 minutes at room temperature.

4. Briefly vortex the tube and then do a quick spin (less than 5000xg) to concentrate the liquid

at the bottom.

5. Store the suspended plasmid at -20°C. The DNA is stable for at least one year from date of

shipping when stored at -20°C.

RefSeq: <u>NM 001164840.2</u>

RefSeq ORF: 393 bp
Locus ID: 57128
Cytogenetics: 6p25.1
MW: 15 kDa

**Gene Summary:** The protein encoded by this gene is found in both mitochondria and the nucleus, where it

binds cysteine desulfurase and helps free inorganic sulfur for Fe/S clusters. Disruption of this gene negatively impacts mitochondrial and cytosolic iron homeostasis. [provided by RefSeq,

Sep 2016]