

Product datasheet for RC228067

9620 Medical Center Drive, Ste 200 Rockville, MD 20850, US Phone: +1-888-267-4436 https://www.origene.com techsupport@origene.com EU: info-de@origene.com CN: techsupport@origene.cn

OriGene Technologies, Inc.

TMEM41B (NM 001165030) Human Tagged ORF Clone

Product data:

Product Type: Expression Plasmids

Product Name: TMEM41B (NM 001165030) Human Tagged ORF Clone

Tag: Myc-DDK
Symbol: TMEM41B

Vector:pCMV6-Entry (PS100001)E. coli Selection:Kanamycin (25 ug/mL)

Cell Selection: Neomycin

ORF Nucleotide >RC228067 representing NM_001165030 Sequence: Red=Cloning site Blue=ORF Green=Tags(s)

TTTTGTAATACGACTCACTATAGGGCGGCCGGGAATTCGTCGACTGGATCCGGTACCGAGGAGATCTGCC

GCCGCGATCGCC

TTTTGCTACATATATTTTGTATCCTTTTAAC

ACGCGTACGCGGCCGCTCGAGCAGAAACTCATCTCAGAAGAGGATCTGGCAGCAAATGATATCCTGGATT

ACAAGGATGACGACGATAAG**GTTTAA**

Protein Sequence: >RC228067 representing NM_001165030

Red=Cloning site Green=Tags(s)

MAKGRVAERSQLGAHHTTPVGDGAAGTRGLAAPGSRDHQKEKSWVEAGSARMSLLILVSIFLSAAFVMFL

VYKNFPQLSEEERVNMKVPRDMDDAKALGKVLSKYKDTFYVQVLVAYFATYILYPFN

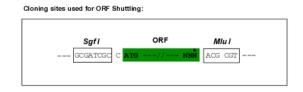
TRTRPLEQKLISEEDLAANDILDYKDDDDKV

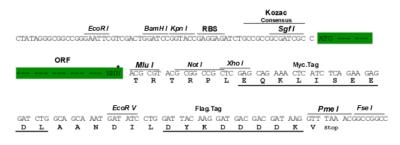
Restriction Sites: Sgfl-Mlul





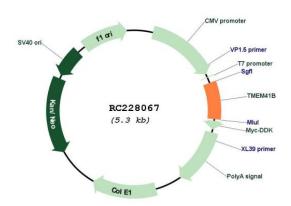
Cloning Scheme:





^{*} The last codon before the Stop codon of the ORF

Plasmid Map:



ACCN: NM_001165030

ORF Size: 381 bp

OTI Disclaimer: The molecular sequence of this clone aligns with the gene accession number as a point of

reference only. However, individual transcript sequences of the same gene can differ through naturally occurring variations (e.g. polymorphisms), each with its own valid existence. This clone is substantially in agreement with the reference, but a complete review of all prevailing

variants is recommended prior to use. More info



TMEM41B (NM_001165030) Human Tagged ORF Clone - RC228067

OTI Annotation: This clone was engineered to express the complete ORF with an expression tag. Expression

varies depending on the nature of the gene.

Components: The ORF clone is ion-exchange column purified and shipped in a 2D barcoded Matrix tube

containing 10ug of transfection-ready, dried plasmid DNA (reconstitute with 100 ul of water).

Reconstitution Method: 1. Centrifuge at 5,000xg for 5min.

2. Carefully open the tube and add 100ul of sterile water to dissolve the DNA.

3. Close the tube and incubate for 10 minutes at room temperature.

4. Briefly vortex the tube and then do a quick spin (less than 5000xg) to concentrate the liquid

at the bottom.

5. Store the suspended plasmid at -20°C. The DNA is stable for at least one year from date of

shipping when stored at -20°C.

RefSeq: <u>NM 001165030.3</u>

 RefSeq Size:
 862 bp

 RefSeq ORF:
 384 bp

 Locus ID:
 440026

 UniProt ID:
 Q5B|D5

 Cytogenetics:
 11p15.4

Protein Families: Transmembrane

MW: 14.1 kDa

Gene Summary: Required for normal motor neuron development (By similarity). Required for autophagosome

formation (PubMed:30093494).[UniProtKB/Swiss-Prot Function]