

Product datasheet for RC227970L3

OriGene Technologies, Inc.

9620 Medical Center Drive, Ste 200 Rockville, MD 20850, US Phone: +1-888-267-4436 https://www.origene.com techsupport@origene.com EU: info-de@origene.com CN: techsupport@origene.cn

ATF6 beta (ATF6B) (NM_001136153) Human Tagged Lenti ORF Clone

Product data:

Product Type: Expression Plasmids

Product Name: ATF6 beta (ATF6B) (NM_001136153) Human Tagged Lenti ORF Clone

Tag: Myc-DDK
Symbol: ATF6 beta

Synonyms: CREB-RP; CREBL1; G13

Mammalian Cell Puromycin

Selection:

Vector: pLenti-C-Myc-DDK-P2A-Puro (PS100092)

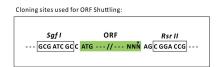
E. coli Selection: Chloramphenicol (34 ug/mL)

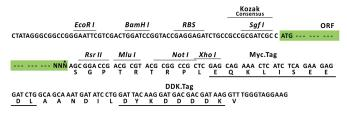
ORF Nucleotide The ORF insert of this clone is exactly the same as(RC227970).

Sequence:

Restriction Sites: Sgfl-Rsrll

Cloning Scheme:





st The last codon before the Stop codon of the ORF.

ACCN: NM_001136153

ORF Size: 2100 bp





ATF6 beta (ATF6B) (NM_001136153) Human Tagged Lenti ORF Clone - RC227970L3

OTI Disclaimer: The molecular sequence of this clone aligns with the gene accession number as a point of

reference only. However, individual transcript sequences of the same gene can differ through naturally occurring variations (e.g. polymorphisms), each with its own valid existence. This clone is substantially in agreement with the reference, but a complete review of all prevailing

variants is recommended prior to use. More info

OTI Annotation: This clone was engineered to express the complete ORF with an expression tag. Expression

varies depending on the nature of the gene.

Components: The ORF clone is ion-exchange column purified and shipped in a 2D barcoded Matrix tube

containing 10ug of transfection-ready, dried plasmid DNA (reconstitute with 100 ul of water).

Reconstitution Method: 1. Centrifuge at 5,000xg for 5min.

2. Carefully open the tube and add 100ul of sterile water to dissolve the DNA.

3. Close the tube and incubate for 10 minutes at room temperature.

4. Briefly vortex the tube and then do a quick spin (less than 5000xg) to concentrate the liquid

at the bottom.

5. Store the suspended plasmid at -20°C. The DNA is stable for at least one year from date of

shipping when stored at -20°C.

RefSeq: <u>NM 001136153.1</u>

 RefSeq ORF:
 2103 bp

 Locus ID:
 1388

 UniProt ID:
 Q99941

 Cytogenetics:
 6p21.32

Protein Families: Transcription Factors

MW: 76.2 kDa

Gene Summary: The protein encoded by this gene is a transcription factor in the unfolded protein response

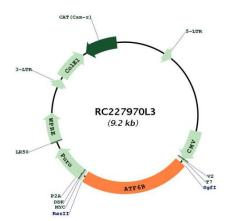
(UPR) pathway during ER stress. Either as a homodimer or as a heterodimer with ATF6-alpha, the encoded protein binds to the ER stress response element, interacting with nuclear transcription factor Y to activate UPR target genes. The protein is normally found in the membrane of the endoplasmic reticulum; however, under ER stress, the N-terminal cytoplasmic domain is cleaved from the rest of the protein and translocates to the nucleus.

Two transcript variants encoding different isoforms have been found for this gene. [provided]

by RefSeq, Oct 2008]



Product images:



Circular map for RC227970L3