

Product datasheet for RC226966

C9orf7 (CACFD1) (NM_001135775) Human Tagged ORF Clone

Product data:

Product Type: Expression Plasmids

Product Name: C9orf7 (CACFD1) (NM_001135775) Human Tagged ORF Clone

Tag: Myc-DDK
Symbol: C9orf7

Synonyms: C9orf7; D9S2135; FLOWER

Mammalian Cell Neomycin


Selection:

Vector: pCMV6-Entry (PS100001)

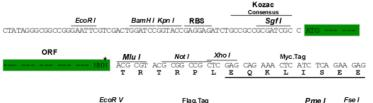
E. coli Selection: Kanamycin (25 ug/mL)

Restriction Sites: Sgfl-Mlul

Cloning Scheme:







GAT CTG GCA GCA AAT GAT ATC CTG GAT TAC AAG GAT GAC GAC GAT AAG GTT TAA ACGGCCGGCC

D L A A N D I L D Y K D D D D K V stop

ACCN: NM_001135775

ORF Size: 390 bp



OriGene Technologies, Inc. 9620 Medical Center Drive, Ste 200

CN: techsupport@origene.cn

Rockville, MD 20850, US Phone: +1-888-267-4436 https://www.origene.com techsupport@origene.com EU: info-de@origene.com

^{*} The last codon before the Stop codon of the ORF



C9orf7 (CACFD1) (NM_001135775) Human Tagged ORF Clone - RC226966

OTI Disclaimer: The molecular sequence of this clone aligns with the gene accession number as a point of

reference only. However, individual transcript sequences of the same gene can differ through naturally occurring variations (e.g. polymorphisms), each with its own valid existence. This clone is substantially in agreement with the reference, but a complete review of all prevailing

variants is recommended prior to use. More info

OTI Annotation: This clone was engineered to express the complete ORF with an expression tag. Expression

varies depending on the nature of the gene.

Components: The ORF clone is ion-exchange column purified and shipped in a 2D barcoded Matrix tube

containing 10ug of transfection-ready, dried plasmid DNA (reconstitute with 100 ul of water).

Reconstitution Method: 1. Centrifuge at 5,000xg for 5min.

2. Carefully open the tube and add 100ul of sterile water to dissolve the DNA.

3. Close the tube and incubate for 10 minutes at room temperature.

4. Briefly vortex the tube and then do a quick spin (less than 5000xg) to concentrate the liquid

at the bottom.

5. Store the suspended plasmid at -20°C. The DNA is stable for at least one year from date of

shipping when stored at -20°C.

RefSeq: <u>NM 001135775.3</u>

RefSeq Size: 2640 bp
RefSeq ORF: 393 bp
Locus ID: 11094
UniProt ID: Q9UGQ2

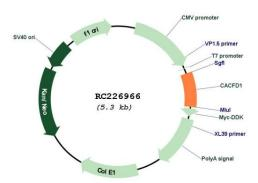
Cytogenetics: 9q34.2

Protein Families: Transmembrane

MW: 13.6 kDa



Product images:



Circular map for RC226966