

Product datasheet for RC226691L1

OriGene Technologies, Inc. 9620 Medical Center Drive, Ste 200

Rockville, MD 20850, US
Phone: +1-888-267-4436
https://www.origene.com
techsupport@origene.com
EU: info-de@origene.com
CN: techsupport@origene.cn

NCOA4 (NM_001145262) Human Tagged Lenti ORF Clone

Product data:

Product Type: Expression Plasmids

Product Name: NCOA4 (NM_001145262) Human Tagged Lenti ORF Clone

Tag: Myc-DDK Symbol: NCOA4

Synonyms: ARA70; ELE1; PTC3; RFG

Mammalian Cell None

Selection:

Vector:pLenti-C-Myc-DDK (PS100064)E. coli Selection:Chloramphenicol (34 ug/mL)

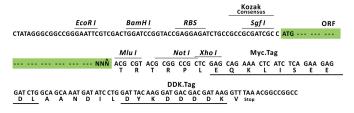
ORF Nucleotide The ORF insert of this clone is exactly the same as(RC226691).

Sequence:

Restriction Sites: Sgfl-Mlul

Cloning Scheme:





^{*} The last codon before the Stop codon of the ORF.

ACCN: NM_001145262

ORF Size: 1842 bp





NCOA4 (NM_001145262) Human Tagged Lenti ORF Clone - RC226691L1

OTI Disclaimer: The molecular sequence of this clone aligns with the gene accession number as a point of

reference only. However, individual transcript sequences of the same gene can differ through naturally occurring variations (e.g. polymorphisms), each with its own valid existence. This clone is substantially in agreement with the reference, but a complete review of all prevailing

variants is recommended prior to use. More info

OTI Annotation: This clone was engineered to express the complete ORF with an expression tag. Expression

varies depending on the nature of the gene.

Components: The ORF clone is ion-exchange column purified and shipped in a 2D barcoded Matrix tube

containing 10ug of transfection-ready, dried plasmid DNA (reconstitute with 100 ul of water).

Reconstitution Method: 1. Centrifuge at 5,000xg for 5min.

2. Carefully open the tube and add 100ul of sterile water to dissolve the DNA.

3. Close the tube and incubate for 10 minutes at room temperature.

4. Briefly vortex the tube and then do a quick spin (less than 5000xg) to concentrate the liquid

at the bottom.

5. Store the suspended plasmid at -20°C. The DNA is stable for at least one year from date of

shipping when stored at -20°C.

RefSeq: <u>NM 001145262.1</u>, <u>NP 001138734.1</u>

 RefSeq Size:
 3588 bp

 RefSeq ORF:
 1845 bp

 Locus ID:
 8031

 UniProt ID:
 Q13772

MW:

Cytogenetics: 10q11.22

Protein Families: Druggable Genome, Transcription Factors

69.7 kDa

Protein Pathways: Pathways in cancer, Thyroid cancer

Gene Summary: This gene encodes an androgen receptor coactivator. The encoded protein interacts with the

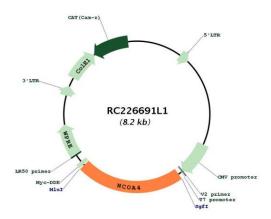
androgen receptor in a ligand-dependent manner to enhance its transcriptional activity. Chromosomal translocations between this gene and the ret tyrosine kinase gene, also located on chromosome 10, have been associated with papillary thyroid carcinoma. Alternatively

spliced transcript variants have been described. Pseudogenes are present on chromosomes

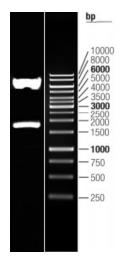
4, 5, 10, and 14. [provided by RefSeq, Feb 2009]



Product images:



Circular map for RC226691L1



Double digestion of RC226691L1 using Sgfl and Mlul