

#### Product datasheet for RC225170L3

#### OriGene Technologies, Inc.

9620 Medical Center Drive, Ste 200 Rockville, MD 20850, US Phone: +1-888-267-4436 https://www.origene.com techsupport@origene.com EU: info-de@origene.com CN: techsupport@origene.cn

### Myelin oligodendrocyte glycoprotein (MOG) (NM\_206814) Human Tagged Lenti ORF Clone

**Product data:** 

**Product Type:** Expression Plasmids

**Product Name:** Myelin oligodendrocyte glycoprotein (MOG) (NM\_206814) Human Tagged Lenti ORF Clone

Tag: Myc-DDK

Symbol: Myelin oligodendrocyte glycoprotein

Synonyms: BTN6; BTNL11; MOGIG2; NRCLP7

Mammalian Cell

Selection:

Puromycin

**Vector:** pLenti-C-Myc-DDK-P2A-Puro (PS100092)

E. coli Selection: Chloramphenicol (34 ug/mL)

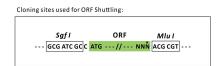
ORF Nucleotide The OR

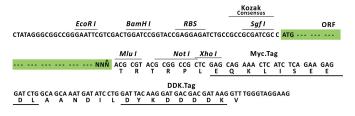
Sequence:

The ORF insert of this clone is exactly the same as(RC225170).

**Restriction Sites:** Sgfl-Mlul

**Cloning Scheme:** 





 $<sup>\</sup>ensuremath{^*}$  The last codon before the Stop codon of the ORF.

ACCN: NM\_206814

ORF Size: 393 bp





# Myelin oligodendrocyte glycoprotein (MOG) (NM\_206814) Human Tagged Lenti ORF Clone – RC225170L3

**OTI Disclaimer:** The molecular sequence of this clone aligns with the gene accession number as a point of

reference only. However, individual transcript sequences of the same gene can differ through naturally occurring variations (e.g. polymorphisms), each with its own valid existence. This clone is substantially in agreement with the reference, but a complete review of all prevailing

variants is recommended prior to use. More info

**OTI Annotation:** This clone was engineered to express the complete ORF with an expression tag. Expression

varies depending on the nature of the gene.

**Components:** The ORF clone is ion-exchange column purified and shipped in a 2D barcoded Matrix tube

containing 10ug of transfection-ready, dried plasmid DNA (reconstitute with 100 ul of water).

**Reconstitution Method:** 1. Centrifuge at 5,000xg for 5min.

2. Carefully open the tube and add 100ul of sterile water to dissolve the DNA.

3. Close the tube and incubate for 10 minutes at room temperature.

4. Briefly vortex the tube and then do a quick spin (less than 5000xg) to concentrate the liquid

at the bottom.

5. Store the suspended plasmid at -20°C. The DNA is stable for at least one year from date of

shipping when stored at -20°C.

**RefSeq:** <u>NM 206814.5</u>

 RefSeq Size:
 1822 bp

 RefSeq ORF:
 396 bp

 Locus ID:
 4340

 UniProt ID:
 Q16653

Cytogenetics: 6p22.1

**Protein Families:** Transmembrane

**MW:** 15 kDa

**Gene Summary:** The product of this gene is a membrane protein expressed on the oligodendrocyte cell

surface and the outermost surface of myelin sheaths. Due to this localization, it is a primary target antigen involved in immune-mediated demyelination. This protein may be involved in

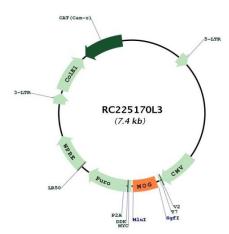
completion and maintenance of the myelin sheath and in cell-cell communication.

Alternatively spliced transcript variants encoding different isoforms have been identified.

[provided by RefSeg, Jul 2008]



## **Product images:**



Circular map for RC225170L3