

Product datasheet for RC225139L1

OriGene Technologies, Inc.

9620 Medical Center Drive, Ste 200 Rockville, MD 20850, US Phone: +1-888-267-4436 https://www.origene.com techsupport@origene.com EU: info-de@origene.com CN: techsupport@origene.cn

Cytochrome b reductase 1 (CYBRD1) (NM_001127383) Human Tagged Lenti ORF Clone

Product data:

Product Type: Expression Plasmids

Product Name: Cytochrome b reductase 1 (CYBRD1) (NM_001127383) Human Tagged Lenti ORF Clone

Tag: Myc-DDK

Symbol: Cytochrome b reductase 1
Synonyms: CYB561A2; DCYTB; FRRS3

Mammalian Cell None

Selection:

Vector:pLenti-C-Myc-DDK (PS100064)E. coli Selection:Chloramphenicol (34 ug/mL)

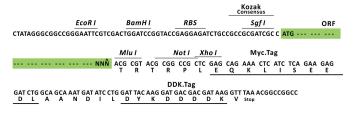
ORF Nucleotide The ORF insert of this clone is exactly the same as(RC225139).

Sequence:

Restriction Sites: Sgfl-Mlul

Cloning Scheme:





^{*} The last codon before the Stop codon of the ORF.

ACCN: NM_001127383

ORF Size: 471 bp





Cytochrome b reductase 1 (CYBRD1) (NM_001127383) Human Tagged Lenti ORF Clone – RC225139L1

OTI Disclaimer: The molecular sequence of this clone aligns with the gene accession number as a point of

reference only. However, individual transcript sequences of the same gene can differ through naturally occurring variations (e.g. polymorphisms), each with its own valid existence. This clone is substantially in agreement with the reference, but a complete review of all prevailing

variants is recommended prior to use. More info

OTI Annotation: This clone was engineered to express the complete ORF with an expression tag. Expression

varies depending on the nature of the gene.

Components: The ORF clone is ion-exchange column purified and shipped in a 2D barcoded Matrix tube

containing 10ug of transfection-ready, dried plasmid DNA (reconstitute with 100 ul of water).

Reconstitution Method: 1. Centrifuge at 5,000xg for 5min.

2q31.1

2. Carefully open the tube and add 100ul of sterile water to dissolve the DNA.

3. Close the tube and incubate for 10 minutes at room temperature.

4. Briefly vortex the tube and then do a quick spin (less than 5000xg) to concentrate the liquid

at the bottom.

5. Store the suspended plasmid at -20°C. The DNA is stable for at least one year from date of

shipping when stored at -20°C.

RefSeq: <u>NM 001127383.1</u>

 RefSeq ORF:
 474 bp

 Locus ID:
 79901

 UniProt ID:
 Q53TN4

Cytogenetics:

Protein Families: Transmembrane

MW: 17.7 kDa

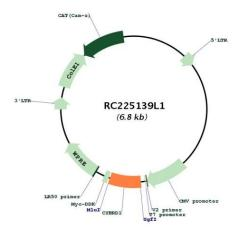
Gene Summary: This gene is a member of the cytochrome b(561) family that encodes an iron-regulated

protein. It highly expressed in the duodenal brush border membrane. It has ferric reductase activity and is believed to play a physiological role in dietary iron absorption. [provided by

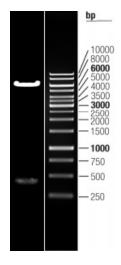
RefSeq, Jul 2008]



Product images:



Circular map for RC225139L1



Double digestion of RC225139L1 using Sgfl and Mlul