

Product datasheet for RC224964L4

OriGene Technologies, Inc.

9620 Medical Center Drive, Ste 200 Rockville, MD 20850, US Phone: +1-888-267-4436 https://www.origene.com techsupport@origene.com EU: info-de@origene.com CN: techsupport@origene.cn

CHRM2 (NM_001006626) Human Tagged Lenti ORF Clone

Product data:

Product Type: Expression Plasmids

Product Name: CHRM2 (NM_001006626) Human Tagged Lenti ORF Clone

Tag: mGFP
Symbol: CHRM2
Synonyms: HM2

Mammalian Cell Puromycin

Selection:

Vector: pLenti-C-mGFP-P2A-Puro (PS100093)

Sgfl-Mlul


E. coli Selection: Chloramphenicol (34 ug/mL)

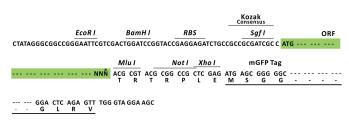
ORF Nucleotide The ORF insert of this clone is exactly the same as(RC224964).

Sequence:

Restriction Sites:
Cloning Scheme:

Cloning sites used for ORF Shuttling:





^{*} The last codon before the Stop codon of the ORF.

ACCN: NM_001006626

ORF Size: 1398 bp





CHRM2 (NM_001006626) Human Tagged Lenti ORF Clone - RC224964L4

OTI Disclaimer: The molecular sequence of this clone aligns with the gene accession number as a point of

reference only. However, individual transcript sequences of the same gene can differ through naturally occurring variations (e.g. polymorphisms), each with its own valid existence. This clone is substantially in agreement with the reference, but a complete review of all prevailing

variants is recommended prior to use. More info

OTI Annotation: This clone was engineered to express the complete ORF with an expression tag. Expression

varies depending on the nature of the gene.

Components: The ORF clone is ion-exchange column purified and shipped in a 2D barcoded Matrix tube

containing 10ug of transfection-ready, dried plasmid DNA (reconstitute with 100 ul of water).

Reconstitution Method: 1. Centrifuge at 5,000xg for 5min.

2. Carefully open the tube and add 100ul of sterile water to dissolve the DNA.

3. Close the tube and incubate for 10 minutes at room temperature.

4. Briefly vortex the tube and then do a quick spin (less than 5000xg) to concentrate the liquid

at the bottom.

5. Store the suspended plasmid at -20°C. The DNA is stable for at least one year from date of

shipping when stored at -20°C.

RefSeq: <u>NM 001006626.1</u>

 RefSeq Size:
 2571 bp

 RefSeq ORF:
 1401 bp

 Locus ID:
 1129

 UniProt ID:
 P08172

Cytogenetics:

Protein Families: Druggable Genome, GPCR, Transmembrane

Protein Pathways: Calcium signaling pathway, Neuroactive ligand-receptor interaction, Regulation of actin

cytoskeleton

7q33

MW: 51.5 kDa

Gene Summary: The muscarinic cholinergic receptors belong to a larger family of G protein-coupled receptors.

The functional diversity of these receptors is defined by the binding of acetylcholine to these

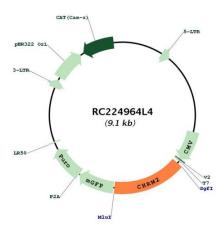
receptors and includes cellular responses such as adenylate cyclase inhibition,

phosphoinositide degeneration, and potassium channel mediation. Muscarinic receptors influence many effects of acetylcholine in the central and peripheral nervous system. The muscarinic cholinergic receptor 2 is involved in mediation of bradycardia and a decrease in cardiac contractility. Multiple alternatively spliced transcript variants have been described for

this gene. [provided by RefSeq, Jul 2008]



Product images:



Circular map for RC224964L4