

## **Product datasheet for RC224708**

## KRTAP19-2 (NM 181608) Human Tagged ORF Clone

**Product data:** 

**Product Type: Expression Plasmids** 

**Product Name:** KRTAP19-2 (NM\_181608) Human Tagged ORF Clone

Tag: Myc-DDK Symbol: KRTAP19-2 KAP19.2 Synonyms: **Mammalian Cell** Neomycin

Selection:

Vector: pCMV6-Entry (PS100001) E. coli Selection:

>RC224708 representing NM\_181608 **ORF Nucleotide** 

Red=Cloning site Blue=ORF Green=Tags(s)

Sequence:

Kanamycin (25 ug/mL)

TTTTGTAATACGACTCACTATAGGGCGGCCGGGAATTCGTCGACTGGATCCGGTACCGAGGAGATCTGCC

GCCGCGATCGCC

ATGTGCTATGGCTACGGCTGTGGATGTGGCAGCTTCTGCAGACTGGGCTATGGCTGCGGCTATGAAGGAT GCAGATATGGTTGTGGCCACAGAGGCTGTGGAGATGGCTGCTGCTGCCCATCATGCTACAGAAGATATAG

ATTCACTGGCTTCTAC

**ACGCGT**ACGCGGCCGCTCGAGCAGAAACTCATCTCAGAAGAGGATCTGGCAGCAAATGATATCCTGGATT

ACAAGGATGACGACGATAAGGTTTAA

**Protein Sequence:** >RC224708 representing NM\_181608

Red=Cloning site Green=Tags(s)

MCYGYGCGCGSFCRLGYGCGYEGCRYGCGHRGCGDGCCCPSCYRRYRFTGFY

TRTRPLEQKLISEEDLAANDILDYKDDDDKV

**Chromatograms:** https://cdn.origene.com/chromatograms/mk8045 c01.zip

**Restriction Sites:** Sgfl-Mlul



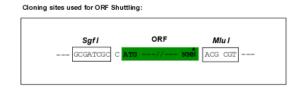
OriGene Technologies, Inc. 9620 Medical Center Drive, Ste 200

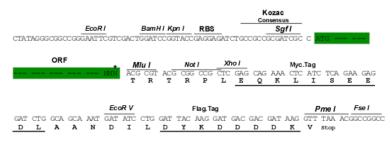
CN: techsupport@origene.cn

Rockville, MD 20850, US Phone: +1-888-267-4436 https://www.origene.com techsupport@origene.com EU: info-de@origene.com



## **Cloning Scheme:**





<sup>\*</sup> The last codon before the Stop codon of the ORF

**ACCN:** NM\_181608

ORF Size: 156 bp

**OTI Disclaimer:** The molecular sequence of this clone aligns with the gene accession number as a point of

reference only. However, individual transcript sequences of the same gene can differ through naturally occurring variations (e.g. polymorphisms), each with its own valid existence. This clone is substantially in agreement with the reference, but a complete review of all prevailing

variants is recommended prior to use. More info

OTI Annotation: This clone was engineered to express the complete ORF with an expression tag. Expression

varies depending on the nature of the gene.

**Components:** The ORF clone is ion-exchange column purified and shipped in a 2D barcoded Matrix tube

containing 10ug of transfection-ready, dried plasmid DNA (reconstitute with 100 ul of water).

**Reconstitution Method:** 1. Centrifuge at 5,000xg for 5min.

2. Carefully open the tube and add 100ul of sterile water to dissolve the DNA.

3. Close the tube and incubate for 10 minutes at room temperature.

4. Briefly vortex the tube and then do a quick spin (less than 5000xg) to concentrate the liquid

at the bottom.

5. Store the suspended plasmid at -20°C. The DNA is stable for at least one year from date of

shipping when stored at -20°C.

**RefSeq:** <u>NM 181608.2</u>

RefSeq Size: 159 bp RefSeq ORF: 159 bp



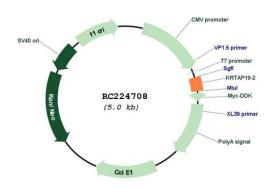
Locus ID: 337969 **UniProt ID:** Q3LHN2 Cytogenetics: 21q22.11 MW: 6.2 kDa

**Gene Summary:** In the hair cortex, hair keratin intermediate filaments are embedded in an interfilamentous

> matrix, consisting of hair keratin-associated proteins (KRTAP), which are essential for the formation of a rigid and resistant hair shaft through their extensive disulfide bond crosslinking with abundant cysteine residues of hair keratins. The matrix proteins include the high-

sulfur and high-glycine-tyrosine keratins.[UniProtKB/Swiss-Prot Function]

## **Product images:**



Circular map for RC224708